



# Content

# **AWNINGS**

- 6 Prisma Seed
- 8 Penta Flint
- 10 Commodore Dawn/North
- 12 Villa
- 16 Universal Dawn 420/360
- 18 Winter
- 20 Ambassador Dawn
- 22 Capri North
- 24 Magnum Flint
- 27 Minor
- 28 T@B full awning or sun canopy
- 29 Adria Action 361/391

#### **SUN CANOPY**

- 32 Shadow
- 33 Sun Shine Plus
- 34 Eclipse
- 34 Cosy Corner II

#### **ACCESSORIES**

- 36 Annex
- 38 Windscreens
- 40 Accessories
- 42 Isabella Flooring Concept

#### **VENTURA**

- 48 Marlin
- 49 Cadet
- 50 Ventura D250/300

# **VENTURA AIR**

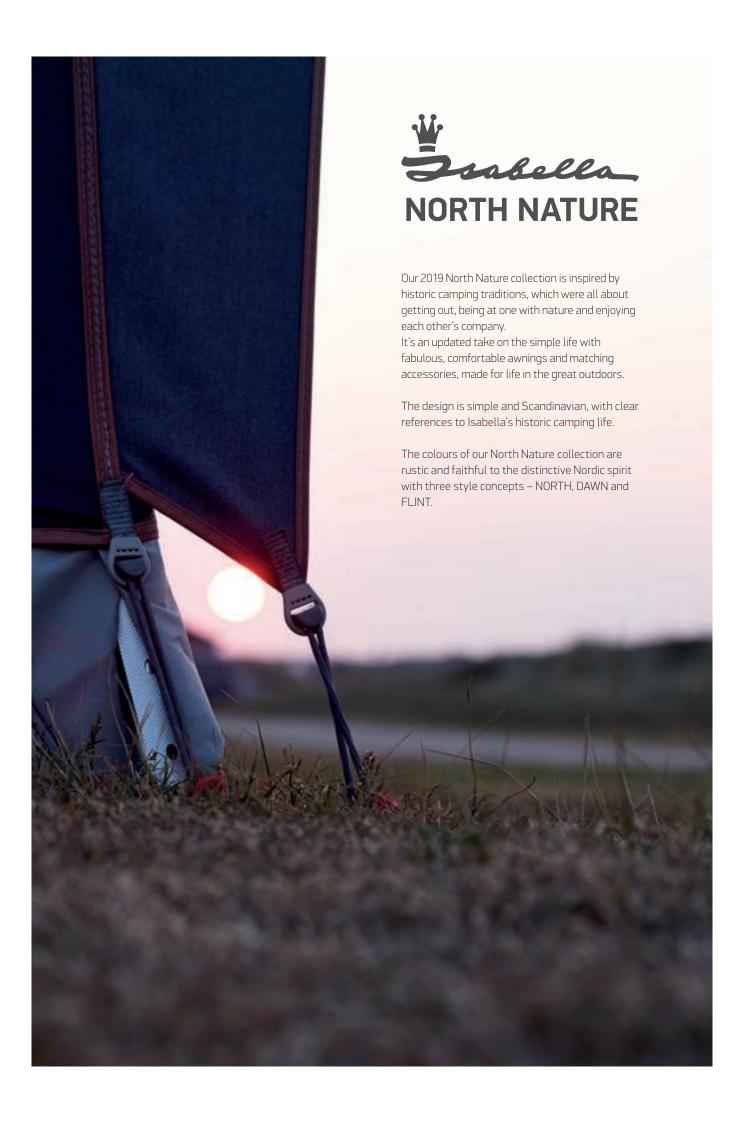
- 52 Ventura Air Trinus
- 53 Ventura Air Cito
- 54 Ventura Air Simplex
- 55 Ventura Air Vivo

#### **VENTURA ACCESSORIES**

- 56 Sun Q
- 56 Space
- 57 Ventura Air Simplex sun canopy
- 57 Ventura Air Trinus sun canopy
- 57 Ventura Air Annex







# NORTH


The NORTH collection takes you back to nature. To where the camping lifestyle began: under open skies. Without filters – just pure nature and relaxation. NORTH gives you access to an updated, 21st century version of the simple life with added comfort and

elegance. The design is simple and the colours are unobtrusive, so your focus remains on appreciating the beauty of nature. Raw and magnificent. Most importantly, the design has clear associations with Nordic landscapes and Scandinavian design traditions.



# DAWN

The DAWN collection is inspired by the misty landscape that greets you in the early hours of the morning, when the atmosphere is fairytale-like and the silence is deafening. Only the quiet breeze whistles faintly. The DAWN collection invites you to experience the undisturbed camping lifestyle where the tempo is slowed down and nature is in focus. The design in the DAWN collection is subdued and blends with mild tone-on-tone colours that give you peace to be present in the moment.



The FLINT collection is inspired by flint as a material that arose naturally in the encounter between sea and earth. Throughout history, flint has played a crucial role in producing fire. FLINT reminds us of our ancestors and their ability to survive in nature in its raw state, with simple resources. The FLINT collection taps into this rustic, unpolished take on nature so you can experience it anew.

The historically based design of the FLINT collection is all about power – dark shades of grey meet sharp edges and create a burst of energy.





# PRISMA SEED

Prisma Seed's flexibility, high durability and strong frame make it the ultimate awning for permanent pitching. The front can be moved back and forth to create a living room with a covered terrace (with the use of optional extras).

The large windows ensure that Prisma Seed is a bright, welcoming awning where you will spend many an enjoyable hour. For maximum stability, Prisma Seed is supplied with the Zinox MegaFrame. If you want to use Prisma Seed as a year-round awning, additional poles can be purchased to ensure added stability in the off-peak season.


Removable/fold-down panels: Front, side and corner panels.

**Special features:** Flexible front panels, mosquito nets in both sides<sup>3</sup>, ventilation in the front, light strip in the roof<sup>2</sup>, large windows, wide all-round overhang.

**Comes as standard with:** Cube Creme curtains, Wheel arch cover, draught skirt, veranda pole, FixOn, awning bag, pole and peg bags including peg remover.

**Optional accessories for assembly:** Front divider, additional front panels (2 pcs), right or left panel (for partition) which give more scope for variation<sup>1</sup>. Annex 250, net side, Eclipse FSC (Ask your dealer about sizes), door canopy, inner roof, storm securing set.











# **MATERIALS**



#### **TECHNICAL ILLUSTRATIONS**

950-989 · G18

1000-1025 · G19

1050-1125 · G20-21

1150-1225 · G22-23

















# **PENTA FLINT**

Penta Flint has everything you require from a permanent pitch awning — a depth of  $3.5\,\mathrm{m}$  without the nuisance of a centre pole, and designed so that every inch of space is used. The material used is Isacryl, which allows the awning to breathe. Mosquito net windows in both sides, and the numerous opening options, make for an optimal indoor climate.

A sand-coloured roof imbues the awning with a soft warm light and the combination of the light strip in the roof and the large windows of clear film make the Penta Flint awning a bright and friendly place to spend time. The sturdy pole construction and the pentagonal shape mean stability for a long season at the campsite. Choose between the strong Zinox steel frame or the extra-strong Zinox MegaFrame for added stability. The combination of MegaFrame with extra winter securing means you can use your Penta Flint all year round.

Penta Flint is part of the Flint style concept, i.e. a greyish colour scheme inspired by flint as a material. Read more about the Flint style concept on page 5.

Removable/fold-down panels: Front, side and corner panels

**Special details:** Overhang all the way around, light panels in middle of roof. Two large side ventilation windows with mosquito nets<sup>1</sup>, corner door right front, two door options.

**Supplied as standard with:** Collage Blue curtains, veranda pole, draught skirt, wheel arch cover, FixOn, pole and peg bags, awning bag and peg remover.

**Optional extras:** Annex 220, door canopy<sup>2</sup>, inner roof, partition wall<sup>3</sup>, storm securing set.

Penta is also available as Penta Thirty. (Cube Creme curtains)



PENTA FLINT

Steel

Grev

PENTA THIRTY

Steel

Granite

# MATERIALS









# TECHNICAL ILLUSTRATIONS

875-940 G14-16 950-989 · G18 1000-1025 · G19









FLINT



# **COMMODORE DAWN ® NORTH**

Commodore is a fusion of classic Isabella design and contemporary materials. Its depth of 3 metres and the choice of three types of frames are a major advantage, especially for those who alternate between permanent pitching and touring and enjoy having plenty of space in the awning. Large panoramic windows make Commodore a pleasant place to be, with a unique inflow of light. For a pleasant indoor climate, the Commodore model has mosquito nets with a foil cover in both sides, as well as an integrated top ventilation panel in the middle of the front. On hot days and balmy evenings, the nets keep out annoying insects, at the same time allowing the air in the awning to circulate.

Commodore is available both as an Dawn and a North model.

Commodore Dawn is part of the Dawn style concept, i.e. a mild and subdued tone-on-tone colour scheme inspired by the misty morning landscape.

Commodore North is part of the North colour concept, i.e. subdued colours with clear references to Nordic nature.

Read more about the Dawn and North style concept on page 5.

Removable/fold-down panels: Front and side panels.

**Special details:** Intergrated top ventilation<sup>1</sup>, Mosquito net in both sides<sup>2</sup>

**Comes as standard with:** Cube Creme curtains (North) Collage Sand (Dawn). Veranda pole, draught skirt, wheel arch cover, FixOn, Typhoon storm sashes awning bag, pole and peg bag including peg remover.

**Optional extras for assembly:** Annex 250, door canopy, net side, net front, Cosy Corner II, partition wall, Eclipse front sun canopy, gutter, storm securing set.









# COMMODORE DAWN

Steel

Flax

Steet

COMMODORE NORTH

Tweed

Grev

# MATERIALS











# **TECHNICAL ILLUSTRATIONS**

900-940 · G16

950-989 · G18

1000-1075 · G19-20

1100-1175 · G21-22 (DAWN -1225 · G23)





DAWN

NORTH









# VILLA 550 - 650 - 750 - 850 - 950

# For year-round campers/ permanent pitchers

Villa a unique year-round/permanent pitching awning, available in 5 widths. Its construction has been designed with maximum stability and durability in mind. Isabella Villa is modular, and the choice of front panels means that you can construct your Villa just as you want it. The awning should not only be suitable for use on hot summer days, but also a good alternative when the snow is lying on the ground. Year-round use places high demands on the equipment, and Isabella Villa is composed of the best materials. The optimal sloping of the roof prevents the build-up of snow. Light is life, and the large windows and white curtains contribute to a bright, comfortable

living space. The window material can withstand extreme cold, and Villa is also equipped with flaps in the fabric to make it easy to close and cover the windows as required. The deep overhang all the way around prevents dirt and pollution, so you can spend your days relaxing, instead of on maintenance.

Isabella Villa has been designed to make it easy for you to put up yourself. Your local dealer can also advise you if you wish to have it ready-assembled. The modules are zipped together, simplifying the construction and making it easy to change the front modules without having to dismantle the entire awning.

Isabella Villa is equipped with a padded sluice and connecting piece in the roof, so it can be used on all sizes of caravan (special adjustment may be necessary, especially on small caravans). The caravan can be attached or removed in a few easy steps, though full backing is required (extra) if Isabella Villa is to stand without the caravan. Isabella Villa can also be adapted as standard to mobile homes with a max. height of 265 cm.

#### **COLOURS**

#### DESIGN YOUR OWN VILLA





#### CHOOSE BETWEEN THESE FRONT PANELS







**B** Door and window section



**C** Window section



**D-E** Window and door For 650 only



**F** Window section with mosquito net (Extra)



**G** Window section For 750, 850, 950 only

#### VILLA 550 - 5 out of a total of 9 possible combinations



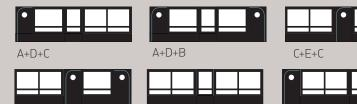








VILLA 650 - 6 out of a total of 18 possible combinations



C+D+C

VILLA 750 - VILLA 850 - VILLA 950. 3 examples of 750, 850 and 950



A+C + G 750

C+E+B



C+E+C+G 850



C+B+G+G 950

E+C+C

Talk to your dealer about further combination options and the option of a patio.

950: 750 + 2 m patio. 850: 650 + 2 m patio. 750: 550 + 2 m patio.

#### **TECHNICAL INFORMATION**

Ground: Depth 300 cm.

Length 550 cm, 650 cm, 750 cm, 850 cm, 950 cm

**Colour combination:** Tweed/Flax. **Awning canvas:** Solid-dyed Isacryl. **Roof fabric:** 520 g/m2 PVC/Polyester welded

joints.

Curtains: Cube Creme.

 $\textbf{Frame/Construction:}\ 40\,x\,40\,mm\ aluminium$ 

profiles with angle brackets.

No. of doors: At least two. Ventilation in both

sides. Overhang all the way around.

#### **SUPPLIED AS STANDARD**

Villa comes complete with 40 x 40 mm. aluminium profile frame, roof, fronts and sides with window flaps, connection set with roof sluice, 2 cushions, draught skirt and standard wheel arch cover.

The awning comes with two 70 cm, back wall

section, so that the opening at the back will be: 550 = 410 cm, 650 = 510 cm, 750 = 610 cm, 850 = 710 cm, 950 = 810 cm.

All parts can be replaced in the event of damage. Height at the back approx. 240 cm.

# OPTIONAL EXTRAS (ADDITIONAL COST)

Closing back wall panel.

Inner roof

Winter securing set (cross bar and support poles).

Gutter.

F-module: Closable front panel with

mosquito net.

G-module: VILLA 750 , VILLA 850 ,VILLA

Villa Connection Tunnel 70 cm 550. Villa Connection Tunnel 70 cm 650. Villa Connection Tunnel 70 cm 750 Villa Connection Tunnel 70 cm 850
Villa Connection Tunnel 70 cm 950
Villa Porch Roof/left or right.
Villa Windscreen Front (Matching the size).
Villa Windscreen Side (For all sizes).
Villa Porch Back (Matching the size).

#### **WE RECOMMEND**

placing the awning on a fixed floor measuring 300 x 550 cm, 300 x 650 cm, 300x750 cm, 300x 850 cm, 300 x 950 cm. Talk to your dealer or a local carpenter about this.

#### NB!

Villa must be mounted on a 10 cm-high floor







# UNIVERSAL DAWN 360 & 420

Thanks to their great strength and stability, the Universal 420 and 360 Dawn porches can be put up in all weather conditions – all year round. Two support poles press the sewn-in foam pads securely against the side of the caravan, while click profiles hold the sides directly on the support pole for a perfect seal.

Universal 420 and 360 Dawn have doors in both sides and large windows across the front, giving a good view. The strong Zinox steel frame ensures good stability. If Universal 420 or 360 Dawn is to be used as a year-round awning, we recommend the fitting of winter securing and an inner roof (optional extras). The roof construction provides unobstructed opening of the caravan door and minimal build-up of snow.

Universal Dawn is part of the Dawn style concept, i.e. a mild and subdued tone-on-tone colour scheme inspired by the misty morning landscape. Read more about the Dawn style concept on page 5.

Removable/fold-down panels: Front and side panels.

**Special details:** Ventilation in both sides<sup>3</sup> and adjustable front ventilation. External mud flap<sup>2</sup>, flexible pegging, special sloping roof which makes the awning suitable for year-round camping, extra heavy-duty window film. (frost proof)

**Supplied as standard with:** Collage Sand curtains<sup>1</sup>, veranda pole, draught skirt, wheel arch cover, FixOn, awning bag, pole and peg bags including peg remover.

**Optional extras:** Annex 220, Door canopy, inner roof, winter securing set, storm securing set.

Use: Year round.

 $\textbf{Fits:} \ \text{Caravans with awning rail height of between 235 and 250 cm}$ 

Distance between roof poles: 420: 410 cm – 360: 350 cm.



Steel

Flax

#### **MATERIALS**

UNIVERSAL 420/360



Isacryl 295 g/m² Isaroof 285 g/m²

UNIVERSAL 420 UNIVERSAL 360

PVC

# **TECHNICAL ILLUSTRATIONS**

UNIVERSAL 420 DAWN







UNIVERSAL 360 DAWN







DAWN





# **WINTER**

window foil.

Thanks to the heavy-duty materials, a special roof angle to prevent the build-up of snow, an extra wide external mud flap, a strong steel frame, flexible pegging and window foil designed to withstand extreme temperatures, Isabella's Winter awning will stay the course – even in a heavy snow storm. The model is made of easy-to-clean polyester/PVC material and has doors in both sides as well as zipped ventilation.

**Special details:** External mud flap, special roof angle, extreme

Supplied as standard with: Set of curtains Bowline Grey, draught skirt, wheel arch cover, FixOn, awning bag, pole and peg bag incl. peg remover.

Optional extras for assembly: Inner roof, winter securing set, storm securing set.

Use: Year round.

Fits: Caravans with an awning rail height of between 235 and 250 cm

Distance between roof poles: 203 cm.

#### **COLOURS**

Granite

#### **MATERIALS**



# **TECHNICAL ILLUSTRATIONS**









# **AMBASSADOR DAWN**

With more than 30 years on the market, our customers rightly expect a lot of the 'Ambassador', the ultimate touring awning which is straightforward to put up. Relatively light in weight, with a depth of 2.5m it offers all the opening options you could possibly wish for. Ambassador Dawn has a mosquito net panel in both sides and is made of Isacryl for a pleasant indoor climate. The roof is coated on the outside and has a patterned inside, which minimises the formation of condensation.

For a good, natural inflow of daylight, and to ensure that the awning is a light and accommodating place to spend time, Ambassador Dawn has large, panelled panorama windows in the front.

Ambassador Dawn is part of the Dawn style concept, i.e. a mild and subdued tone-on-tone colour scheme inspired by the misty morning landscape. Read more about the Dawn style concept on page 5.

3 m, see pages 10-11

Removable/fold-down panels: Front and side panels.

**Special details:** Integrated top ventilation<sup>1</sup>, mosquito net in both sides<sup>2</sup>

**Comes as standard with:** Collage Sand curtains. Veranda pole, draught skirt, wheel arch cover, FixOn, Typhoon storm sashes awning bag, pole and peg bag including peg remover.

**Optional extras for assembly:** Annex 250, door canopy, net side, net front, Cosy Corner II, partition wall, Eclipse front sun canopy, gutter, storm securing set.



Steel

Flax

# **MATERIALS**







Isaroof 285 g/m²

# **TECHNICAL ILLUSTRATIONS**

850-940 · G14-16

950-989 · G18

1000-1075 · G19-20

1100-1175 · G21-22









DAWN



# **CAPRI NORTH**

Capri North is the ideal choice for touring caravanners. In light-weight, breathable, acrylic material the Capri North is quick to erect and easy to transport. The tinted windows make the awning a pleasant place to be, as the large mosquito net windows provide extra ventilation without the annoyance of insects on hot summer days and nights. All front and side panels can be folded down to form a veranda or removed completely. Capri North is available with the Zinox tubular steel frame or the ultra-light CarbonX fibreglass frame.

Capri North is part of the North colour concept, i.e. subdued colours with clear references to Nordic nature. Read more about the North style concept on page 5.


3 m, see pages 10-11

Removable/fold-down panels: Front and side panels.

**Special features:** Mosquito nets in both sides¹, front ventilation, strip on sides.

**Supplied as standard with:** Cube Creme curtains, wheel arch cover, draught skirt, veranda pole, FixOn, awning bag, pole and peg bags including peg remover.

**Optional extras for assembly:** Annex 250, net side, net front, partition wall, Cosy Corner II, Eclipse FSC, gutter, inner roof, storm securing set.



# MATERIALS





**TECHNICAL ILLUSTRATIONS** 





675-775 · G10-G12 800-825 · G13 850-940 · G14-16 950-1075 · G18-20

1100-1175 · G21-22















A675-A1175





# MAGNUM FLINT 340 @ 400

Magnum 340 and 400 Flint are touring-friendly porches, which are quick to put up when you're on the go. With Magnum 340 or 400 Flint, you get a spacious touring awning with a depth of 2.5 metres and a width of either 3.4 or 4 metres.

The front and side panels can be folded down/removed and, together with two mosquito net sides, offer a wealth of ventilation options.

If more space is required, inside or out, Magnum 340 and 400 Flint can be extended with an Eclipse front sun canopy (specially designed for Magnum), Cosy Corner (specially designed for Magnum), and an annex giving you an extra bedroom or additional storage space. Magnum 340 and 400 Flint are made of Isacryl, which ensures a good indoor climate.

Magnum Flint is part of the Flint style concept, i.e. a greyish colour scheme inspired by flint as a material. Read more about the Flint style concept on page 5.

Removable/fold-down panels: Front and side panels.

**Special features:** Extra long roof wings for additional strength and optimal fit, full length canopy providing extra shelter, mosquito net in both sides<sup>1</sup>. Ventilation in the front. Large front window.

**Comes as standard with:** Collage Blue curtains, wheel arch cover, draught skirt, side veranda pole, FixOn, awning bag, pole and peg bags including peg remover.

**Optional extras for assembly:** Annex 250, Cosy Corner II special, Eclipse FSC special, Net Front Panel, Net Side, veranda pole and support pole (400), storm securing set.

Suitable for caravans with awning rail heights between 235 cm and 250 cm.  $\,$ 

Distance between roof poles 340: 313 cm, 400: 382 cm.



Steel

Grey

# **MATERIALS**







# **TECHNICAL ILLUSTRATIONS**

MAGNUM 400 FLINT







MAGNUM 340 FLINT







FLINT



ISABELLA MINOR DAWN



# MINOR DAWN

When it has to be easy, smart and comfortable, Minor Dawn is the answer. Minor Dawn comes with a lightweight CarbonX fibreglass frame – which is fast and easy to assemble. The window in the removable front panel provides a natural inflow of light and a good view. There are doors and a mosquito net in both sides, which can be closed by zipping the foil cover over it. The material is breathable Isacryl which helps create a pleasant indoor climate. As with all of Isabella's porches, you get the best seal to the caravan.

Minor Dawn is part of the Dawn style concept, i.e. a mild and subdued tone-on-tone colour scheme inspired by the misty morning landscape. Read more about the Dawn style concept on page 5.

Removable/fold-down panels: Front panel.

 $\textbf{Special details:} \ \mathsf{Mosquito} \ \mathsf{net^1} \ \mathsf{and} \ \mathsf{entrance} \ \mathsf{door} \ \mathsf{in} \ \mathsf{both} \ \mathsf{sides}.$ 

**Supplied as standard with:** Set of curtains Collage Sand, draught skirt, wheel arch cover, FixOn, awning bag, pole and peg bag incl. peg remover.

**Optional extras for assembly:** Veranda pole, storm securing set.

Fits: Caravans with awning rail heights between 235cm and 250 cm.

Distance between roof poles: 226 cm

#### **COLOURS**

Steel

Flax

# MATERIALS



Light Isacryl 260 g/m²

### **TECHNICAL ILLUSTRATIONS**











DAWN

ISABELLA T@B









# T@B AWNINGS AND SUN CANOPY

T@B 400 AWNINGS
T@B 320 AWNINGS – For T@B 320 RS or T@B 320 Offroad

**Special details:** The front panel can be removed or drawn. The ventilation net window feature in the right hand side panel has a zipped foil cover<sup>1</sup>.

**Supplied as standard with:** Curtains, special draught skirt and wheel arch cover.

**Material:** Front in Isacryl, beautiful colour fast, fibre-dyed acrylic. Side panels and roof made in coated polyester and lower panel is PVC for easy cleaning.

**Frame:** Lightweight combination of Aluminium and IXL<sup>TM</sup> fibreglass. Adjustable roof poles. Screwless FixOn brackets.

**Footprint 400L:** 225 x 415 cm

Weight 400L: 22 kg

**Footprint 320:** 180 x 370 cm

Weight 320: 18 kg

**T@B SUN CANOPY** 

Fits onto T@B 320 RS, T@B 320 Offroad and T@B 400<sup>2</sup>

**Special details:** The 370 cm long storm guy is also a measuring tape to show the correct distance between the front legs. **Supplied as standard with:** Exclusive bag with separate

compartments for canopy and poles.

**Material:** Coated polyester in city chic colours and style to compliment the T@B.

**Frame:** Curved aluminium tube for the front. Adjustable roof poles. Fixon screwless brackets.

Height: 210 cm at the tallest point.

Depth: 180 cm

Weight: 320: 6.8kg 400: 8.3kg

COLOURS MATERIALS

Indigo Abrico

Grey





ISABELLA ADRIA ACTION 361 ® 391







# AWNING - DESIGNED FOR THE ADRIA ACTION 361/391 CARAVAN

The best holidays are a mixture of busy action packed days, and times to relax and chill out, to make the most of all occasions there is no better place than an Isabella awning.

A caravan with a unique shape needs a specially designed awning and we have done just that for the 361 and 391 Adria Action European caravan models. It matches perfectly to the vehicles unique lines and is both elegant and functional.

**Material:** Front in Isacryl, beautiful colour fast, fibre-dyed acrylic. Side panels and roof made in coated polyester and lower panel is PVC for easy cleaning.

**Details:** The front panel can be removed or drawn. The ventilation net window feature in the right hand side panel has a zipped foil cover.

**Included:** Curtains Hyacinth, draught skirt and wheel arch cover.

 $\label{prop:combination} \textbf{Frame:} \ Lightweight combination of Aluminium and CarbonX fibreglass. Adjustable roof poles. Screwless FixOn II- brackets.$ 

Optional extras for assembly: Annex 220, storm securing set.

**Total weight incl. frame:** 361: 27,8 kg - 391: 29,2 kg

#### **COLOURS**

Marine

Red

Sky Blue

#### **MATERIALS**



Isacryl 295 g/m² Isaroof Light 240 g/m²

# TECHNICAL ILLUSTRATIONS









SUN CANOPY SHADOW









# SHADOW TOURING SUN CANOPY

Shadow is the multipurpose touring canopy, which can be put up in a jiffy no matter where you are. In addition to being mounted on the caravan itself, Shadow can also be used as a side canopy on the awning. Combine with the sides (optional extras), to give extra shelter and protection against the sun under your Shadow. The particularly strong and stable pins on the poles and metal rings in the roof provide optimal tensioning and greatest possible stability.

**Optional extras for assembly:** Net side with connection strip and beading in both sides<sup>1</sup>. The net side is supplied with FixOn brackets and "Tectum" system (roof pole and a click multi-connector for easy assembly)<sup>2</sup>.

**Weight (kg):** 240: 3,6 - 300: 3,7 - 360: 4,5 - 400: 4,8 - 500: 5,3

**Depth (cm):** 200

Widths (cm): 240, 300, 360, 400, 500

**Poles:** CarbonX 240/300: 2 pcs. 360/400/500: 3 pcs.

**Supplied as standard with:** Typhoon storm sashes, transport bag

and pole bag.

**MATERIALS** 





**SUN CANOPY** SUN SHINE PLUS







# SUN SHINE PLUS SUN CANOPY

The greatest possible stability and lowest possible weight are united in the Sun Shine Plus canopy. Sun Shine Plus comes complete with a right and left side. CarbonX frame with the IsaFix connection system make putting up and taking down fast and efficient. If you already have an Isabella full awning in 2.5 m depth, the frame can also be used for the sun canopy. Ask your dealer. A front is available as an optional extra. Enabling your Sun Shine Plus to be converted into a lightweight touring awning in next to no time.

**Depth (cm): 250** 

A-measurement from-to (cm): 800-1175

**Special details:** Pockets on the front poles.

Supplied as standard with: Right and left-hand side, draught skirt, wheel arch cover, FixOn, transport bag, pole and peg bag.

Optional extras for assembly: Front1.

#### **COLOURS**

**MATERIALS** 



# **TECHNICAL ILLUSTRATIONS**

800-940 · G13-16 950-1075 · G18-20 1100-1175 · G21-22



800-940 · G13-16 950-1075 · G18-20





FRONT

SUN CANOPY ECLIPSE









# **ECLIPSE SUN CANOPY**

Not only is Eclipse suitable for use as a front sun canopy on Isabella's awning models, but it can also be used as a lightweight touring sun canopy directly on the caravan. Eclipse is fastened to the overhang of your awning, creating a lovely shady terrace and increasing the area under cover. The lightweight CarbonX frame with the IsaFix connection system as well as the TectumPro building system, make it fast to put up. Alternatively, for extra stability a Zinox MegaFrame option is available. For extra shelter, a side can be purchased as an optional extra. It fits both the left and right-hand side of the front sun canopy.

Eclipse and the shelter side can also be used on Magnum 340 and 400. Eclipse is also available in a mini version, which is 150 cm deep. Mini Eclipse is available in G14-G21 and must be mounted on the awning for use (cannot be mounted directly on the caravan).

**Depth:** Eclipse 225 cm / Mini Eclipse 150 cm

**Supplied as standard with:** CarbonX/MegaFrame frame with Tectum Pro system (Tectum Pro is a revolutionary connection system for simple click assembly¹) and F-link (F-links to be added to the awning poles²), Typhoon storm sashes, transport bag.

**Optional extras for assembly:** Side (right/left). The side panel (optional extra) for Eclipse is easily assembled using plastic connecting strips. The side panel can be used on either the left or right hand side. Optional extra the Eclipse side with side adaptor when used directly on the caravan, (261000416)<sup>3</sup>

#### **MATERIALS**







**TECHNICAL ILLUSTRATIONS** 

SUN CANOPY COSY CORNER







# **COSY CORNER II**

If you need shelter or simply good screening by the door, where you can sit and soak up the atmosphere at the campsite, Cosy Corner II is the perfect solution. Depth approx. 150 cm. Cosy Corner II is easy to assemble by virtue of its sewn-on beading and connection sections as well as Tectum Pro and lightweight CarbonX poles. Cosy Corner II can be positioned to the right or left of the doors at the front of the awning. If you would like a larger cosy corner, two Cosy Corner II's can be placed next to each other to form an extra angle.

Please give the awning's A-measurement when ordering!

# COLOURS

COSY CORNER II

Steel

Flax

# MATERIALS





Isaroof 285 g/m²



## Find an Isabella annex to fit your awning

Need more storage space or an extra bedroom in the awning? Isabella offers various solutions.

Annex North and Annex Grey are tall annexes offering maximum height. Here, you have a choice of a CarbonX or a Zinox frame.

Annex Sand also has a maximum height but comes with a steel frame.

All Isabella annexes are equipped with an extra zip so the awning's side panel can be used as a partition wall.

#### 1 ANNEX ISABELLA NORTH

Material: Isacryl/ IsaRoof

Colours: Tweed /Cinnamon-coloured trim

Optional extra: Inner tent Frame: CarbonX / Zinox

#### 250

Ground: 230 x 140 cm Weight: Zinox 18,6 kg /CarbonX 14,2 kg Fits: Prisma, Commodore, Ambassador, Capri North, Magnum, Ventura D250/300

#### 2 ANNEX ISABELLA GREY

Material: Isacryl/ IsaRoof

Colours: Steel / Antracite-coloured trim

Optional extra: Inner tent Frame: CarbonX / Zinox

#### 250

Ground: 230 x 140 cm

Weight: Zinox 18,6 kg /CarbonX 14,2 kg Fits: Prisma, Commodore, Ambassador, Capri North, Magnum, Ventura D250/300

#### 220

Ground: 200 X 130 cm

Weight: Zinox 17,8 kg/CarbonX 12,7 kg Fits: Penta, Universal 420/360, Adria Action 361/391, Ventura Marlin, Ventura Freestander Cumulus

#### **3 ANNEX ISABELLA SAND**

Material: IsaRoof Colours: Sand

Optional extra: Inner tent

Frame: Zinox

#### 250

Ground: 230 x 130 cm Weight: Zinox 18,6 kg

Fits: Prisma, Commodore, Ambassador, Capri North, Magnum, Ventura D250/300

#### 220

Ground: 200 X 130 cm Weight: Zinox 17,8 kg

Fits: Penta, Universal 420/360, Adria Action 361/391, Ventura Marlin, Ventura

Freestander Cumulus

Isacryl 295 g/m² Isaroof 285 g/m²



Isaroof 285 g/m²









#### 4 INNER TENT FOR ANNEX/AWNING

Dimensions: 200 x 140 x 165 cm. (space for small, double air airbed). Materials: Cotton with fixed PVC base. Can also be mounted in the awning.

#### 5 PARTITION WALL FOR ANNEX

Materials: Cotton. Size: 220, 250 or 300 cm.





#### **WINDSCREENS**

All windscreens from Isabella are supplied with poles (including rafter poles), guy ropes, pegs and the Stabilo system as standard.



#### 1 LINEA / VENTUS – 4-sided.

Measurements: 460 x 110 cm.

Weight: 5,6 kg.

Material: Acrylic/PVC.

Linea: Tinted foil

Ventus: Net material

Colour: Granite/Black.

Standard: CarbonX poles.

#### 2 GREY – 4-sided.

Measurements: 460 x 110 cm.

Weight: 5,7 kg.

Colour: Granite / Antracite-coloured

trim

Material: Isacryl

Standard: CarbonX poles.

#### 3 NORTH – 4-sided.

Measurements: 460 x 110 cm.

Weight: 5,7 kg.

Colour: Granite / Cinnamon-coloured

trim

Material: Isacryl

Standard: CarbonX poles.

#### **4 SUN** – 3-sided.

Measurements: 460 x 130 cm.

Weight 8,5 kg.

Colour: Grey.

Material: Coated polyester.

Standard: Zinox poles.

#### **5 GRANITE** – 3-sided.

Measurements: 460 x 130 cm.

Weight 8,5 kg.

Colour: Granite.

Material: Acrylic.

Standard: Zinox poles.

#### 6 FLEX GREY – 3-sided.

Basic measurements:  $460 \, x \, 140 \, cm$ .

Weight 8,3 kg.

Material: Coated polyester.

Standard: Zinox poles.

The basic model may be extended as

required by adding more zipped panels to

the middle

#### 7 PANELS


Panel measurements: 154 x 140 cm. Standard: Zinox poles





#### 8 THE STABILO-SYSTEM

The Stabilo-system consists of loose earth spikes and support feet. The system ensures that windscreens remain securely in place at all times. The system is supplied as standard with all windscreens, though the support feet are also available separately for use with awnings.



#### 1 DOOR CANOPY

Fits Commodore, Ambassador, Capri North. Also available specially for Prisma, Penta and Universal 420 and 360.

#### 2 NETFRONT

Fits Commodore, Ambassador, Capri North and some older models (in sizes G14-G20)

#### 3 NET SIDE

Available for awnings with 3 m or  $2.5\,\mathrm{m}$  deep sides.

#### 4 WINTER SECURING SET

Available for Universal 420 and 360 and Winter.

#### 5 INNER ROOF

Available for Prisma, Penta, 3 m and 2.5 m deep full awnings, Universal 420 and 360 and Winter.

#### **6 PARTITION WALL**

Available in two sizes to fit all Isabella awnings with a depth of either 2.5 m or 3 m. Also available for Penta.

#### 7 DOOR CANOPY TO CARAVAN

- 8 ALUMINIUM ROOF GUTTER WITH SPOUT
- 9 UNIVERSAL WHEEL ARCH COVERS FOR THE CARAVAN

#### 10 WINDOW CANOPY

#### **11 ORGANIZER HIGH** 475000075

#### 12 ISACLEAN

**All-Year** 900060431 **Season** 900060432 **Window** 900060434

#### **AQUATEX**



HERCULES TRIPLE

For the tensioning of all pole types. 900060453



STORM SECURING SETS

900060195



ISABELLA PEG REMOVER

900060005



**MULTI ORGANIZER** 

475000112



**FLEX ORGANIZER** 

475000102



TOP ORGANIZER

475000095



**AWNING BAG** 

Available in 3 different sizes.

S: 900060214 M: 900060215

L: 900060216



**POLE BAG** 

900060217



PEG BAG

900060300

# Isabella Flooring Concept

#### Isabella – layer upon layer

Start by laying Ground Cover over an area bigger than the awning to protect the mudflaps and awning materials. Then lay Isabella Floor over the entire awning area, remember the edging strips for a neat finish especially in doorways. A Comfort Carpet keeps the heat in and is soft and comfortable to walk on. Finally, lay an Isabella Carpet for a beautiful finish that's easy to keep clean.

#### 1 ISABELLA GROUND COVER

is the perfect underlay – a thin but strong sheet that lies on the ground, it protects the awning canvas from soil and mud, and because the mudflaps are not in contact with the ground they are easier to clean.

Supplied on rolls of 2 x  $18\,\mathrm{m}$  ( $36\,\mathrm{m}^2$ ). Ground Cover is fully breathable and suitable for touring sites.

#### 2 ISABELLA FLOOR

#### 3 ISABELLA GROUND SHEET

The Isabella Ground Sheet is available in different sizes to fit the awnings. Put it under the awning carpet to avoid moisture from the soil. Isabella Ground Sheet has plastic reinforcements in the corners with ring for pegging and reinforced edges, so it will last for years. Colour: Anthracite. Material: PU 160 g/m2 Depth: 270, 320 or 370 cm Lengths: 500, 600, 700 or 800 cm

#### 4 ISABELLA COMFORT CARPET


is a soft, insulating comfort underlay which is placed between the plastic barrier or wooden floor and the awning floor covering to keep cold and damp at bay. It also provides a soft floor area to sit and walk on. Supplied on rolls of  $1.5 \times 15 \,\mathrm{m}$  ( $22.5 \,\mathrm{m}^2$ ).

#### 5 ISABELLA CARPET

Page 44







Isabella's Flooring Concept gives you a host of options, no matter how you camp. We have developed a concept that allows you to customise the different elements to your actual needs. You get the ultimate solution, whether you're permanent pitcher, a touring caravanner, a year-round caravanner, a summer caravanner or...

The underlay types are the same – it's the composition of them that makes all the difference. You can focus on what is most important to you and your way of camping: stability, finish, cleaning or comfort. Here are three suggestions:

FOR THE TOURING CARAVANNER

who travels around and values comfort and easy cleaning highly, we recommend:

- from the around.
- · ISABELLA CARPET... for a beautiful finish that is easy to keep clean.

FOR THE SEASONAL CAMPER

who remains in one place and values comfort and easy cleaning highly, we recommend:

- · ISABELLA GROUND COVER... to protect the awning from mud.
- · ISABELLA GROUND SHEET... to prevent moisture from rising up from the ground.
- · ISABELLA COMFORT CARPET... for an insulating, soft comfort.
- · ISABELLA CARPET... for a beautiful finish that is easy to keep clean.

FOR THE PERMANENT PITCHER

who always stays in the same place and values comfort, a firm surface and easy cleaning highly, we recommend:

- · ISABELLA GROUND COVER... to protect the awning from mud.
- · ISABELLA FLOOR... for a firm, even floor.
- · ISABELLA GROUND SHEET... to prevent moisture from rising up from the ground.
- · ISABELLA COMFORT CARPET... for an insulating, soft comfort.
- · ISABELLA CARPET... for a beautiful finish that is easy to keep clean.

For more information about the Isabella Flooring Concept, visit Isabella.net.

#### **ISABELLA CARPET**

#### Comfortable flooring for your awning

Isabella Carpet matches your Isabella awning perfectly and in a choice of quality to suit your camping needs. Our quality carpets are made in a smooth-woven combination of nylon threads, spun with PVC and finished in a heat press, so they can be fitted to any awning and even trimmed without fraying; they are lightweight and can be easily folded and cleaned.



**Premium:** smart, high quality design. Regular: unique strong weave.




**5A** Sol 2,5-3,0-3,5 m **5B** Frigg 2,5-3,0-3,5 m



**5E** Idun/Blue 2,5-3,0 m









5C Freja/Light Grey 2,5-3,0 m **5D** Trud/Dark Grey 2,5-3,0 m

#### ISABELLA FLOOR



With the option to purchase edges for Isabella Floor, you can create a beautiful finish.



Isabella Floor uses a unique interlocking system.







#### **ISAGRIP**

IsaGrip is a clip used to hold carpets and underlay in place. IsaGrip is easy to fit without damaging the carpet. 900060290





VERY COMFORTABLE

WATER

RESISTANT











## Attention to detail is a focus on quality

The famous German architect Ludwig Mies van der Rohe stressed the value of attention to detail most poetically: "God is in the details". Without attention to detail, the quality will never be the best it can be. And that is why Isabella pays such attention to detail. Of course an awning can look good from a distance, but Isabella wants it to look good up close, too.

#### Function and ease of use


Smart, carefully considered details ensure simple function and ease of use. The same carefully considered details also ensure durability. An awning is an investment that must hold its value. Both its utility value – holiday after holiday – and its sales value in the event that the Isabella awning is sold on to happy, new owners.

 $DropStop^{TM}$  rain grommets are fitted to all rivets in the roof.

Substantial four way zips, always run smoothly. Hard wearing and always covered to protect from sun and rain.

All Isabella awnings have ventilation panels; some are fitted with extra panels and/or mosquito net(s) in the side, these reduce condensation and create the best indoor climate.

Storm Securing PVC triangles are firmly sewn under windows for optimum position of IsaLink™.







# Ventura & Ventura Air

## What you see is what you get

Ventura is a basic range of tents and awnings in the Isabella family. The range is inspired by the simple life – uncomplicated and with a focus on basic needs. Sturdy materials that stand up to the rigours of use. And just a few carefully considered, tried-and-tested features.

- Ventura is a good place to start if you're not looking for the ultimate, which the Isabella range otherwise represents.
- What you see is what you get: simple design and good quality. And at a price that makes camping accessible to everyone.
- The range has been created to go perfectly with Isabella accessories.

VENTURA MARLIN







#### **MARLIN**

Marlin is the maintenance-friendly porch, which is ideal for touring. All panels can be removed and its practical size and mosquito net window make Marlin a pleasant and cosy living room. It is easy to put up and is supplied with the lightweight IXL fibreglass frame.

The porch has a good seal to the side of the caravan with the sewn-in foam pads and the connection set supplied.

**Special details:** All panels can be folded down or removed. Mosquito net window in one side with zipped external foil cover<sup>1</sup>.

**Supplied as standard with:** Screw-free FixOn fittings, Luxor Grey curtains, draught skirt, standard wheel arch cover, awning and pole bag, peg bag.

**Optional extras for assembly:** Isabella Annex 220, which can be zipped to either side of the awning.

Fits: Caravan heights between 235 and 250 cm

Distance between roof poles:  $313\,\mathrm{cm}$ 

#### **COLOURS**

Antracite

Ice Grev

#### MATERIALS



VenTex 190 g/m²

Isaroof Light 240 g/m²





VENTURA CADET







#### **CADET**

Cadet is a small porch which fits most caravans. It has doors in both sides, a removable front panel and a mosquito net window in one side. The perfect weekend awning, which is both easy to put up and lightweight due to its IXL fibreglass frame. It has a perfect seal to the side of the caravan thanks to the sewn-in foam pads, support poles and connection profiles supplied as standard.

**Special details:** Front panel can be folded down or removed. Mosquito net window in one side with zipped external foil cover<sup>1</sup>.

**Supplied as standard with:** Screw-free FixOn fittings, Luxor Grey curtains, draught skirt, standard wheel arch cover, awning and pole bag, peg bag.

Fits: Caravan heights between 235 and 250 cm

Distance between roof poles: 226 cm

#### **COLOURS**

Antracite

Ice Grev

#### **MATERIALS**











VENTURA D250 \& 300









#### **VENTURA D250 ® D300**

The modern Ventura D250/D300 is available in shades of cleancut grey. The model boasts simple construction, making it particularly easy for touring. The material is a lightweight IsaLite fabric, which is also easy to keep clean thanks to its external coating. It has a mosquito net window with foil cover in one side for extra ventilation. So if you are looking to save time when camping, Ventura D250/D300 is the ideal choice. Choice of Prenox steel frame or the lightweight IXL fibreglass frame for touring.

**Depth:** 250 cm or 300 cm

**Special details:** Mosquito net in one side with external zipped foil cover<sup>1</sup>.

**Supplied as standard with:** Screw-free FixOn II fittings, Luxor Grey curtains, draught skirt, standard wheel arch cover, awning and pole bag, peg bag.

**Optional extras for assembly:** Isabella Annex 250, Isabella Cosy Corner II, Isabella Eclipse sun canopy, veranda pole.

#### COLOURS

Antracite

Ice Grey

#### **MATERIALS**









#### TECHNICAL ILLUSTRATIONS

800-975 · G 14-

800-975 · G14-18 1000-1075 · G19-20











VENTURA AIR TRINUS









#### **VENTURA AIR TRINUS**

Travel with air is both simple, spacious and fast in a Ventura Air Trinus. Due to the amazing light panels in the roof and spacious living area the Ventura Air Trinus is the perfect travel air porch for the whole family. The optional Ventura Air Annex can be fitted to either side offering additional space. Well-known Isabella materials and unique features creates the best posible outdoor adventure. The draught excluder Air tube connects the porch to the caravan effortlessly and the small front canopy creates a very spacious feel to the Ventura Air Trinus. Support poles and advanced air system make the Ventura Air Trinus very stable and reliable as your true travel companion.

**Special details:** Removable front and side panels, light panels in roof¹, Luxor White curtains and curtain poles, Draught excluder with Air tube, Advanced Air System, veranda pole, attachment for LED strips, pockets for guy straps, reflective guy straps, doors with ventilation net, fitted with 2 beading diameter options, double air pump, alu rear leg poles, canopy fiber pole².

**Optional extras for assembly:** Air annex<sup>3</sup> with inner tent can be attached on either side, Ventura Air Trinus Sun canopy, attachable flooring, inner roof

#### **COLOURS**

Antracite Ice Grey Blue

#### **MATERIALS**

## IsaLite 25 ★ 360 ★25



**TECHNICAL ILLUSTRATIONS** 



Isaroof Light 240 g/m² VENTURA AIR CITO









#### **VENTURA AIR CITO**

Elegant and curved caravan porch with great light influx and expansion option. Due to big windows and double light panels in the roof the Ventura Air Cito is very bright and spacious. When travelling with the Ventura Air Cito you get a safe and reliable travel companion. The unique Draught excluder air tube ensures a tight fit againist the caravan. Double beading makes it possible for the Ventura Air Cito to be attached on both caravans and wind-out canopies on motorhomes. The unique features in the Ventura Air Ventura Air Cito model give you the best posible outdoor experience.

**Special details:** Double light panels in roof¹, Luxor White curtains and curtain poles, Draught excluder with Air tube, Advanced Air System, veranda pole, attachment for LED strips, pockets for guy straps, reflective guy straps, doors with ventilation net, fitted with 2 beading diameter options, double air pump, alu rear leg poles. An Air tube along the side of the caravan stops draught and connects the porch completely to the caravan³.

**Optional extras for assembly:** Air annex<sup>2</sup> can be attached on either side, attachable flooring, roof poles, inner roof

#### **COLOURS**

Antracite Ice Grey Blue

#### **MATERIALS**



Isaroof Light 240 g/m²





VENTURA AIR SIMPLEX









#### **VENTURA AIR SIMPLEX**

Sporty and simple porch for caravan, motorhomes and vans. With a light and spacious feel to it Ventura Air Simplex is a great travel porch for outdoor camping adventures. The height options makes the Ventura Air Simplex model fit for almost any outdoor adventure. The light panels in the roof, inner tent and front sun canopy option are just some of the great features that make Ventura Air Simplex unique. Ventura Air Simplex has everything you need for a great outdoor holiday. Attached floor, sewn in curtains and easy set up makes you ready for vacationing almost instantly. You get the perfect little base when travelling with the Ventura Air Simplex model.

**Special details:** Zip out front¹, two back doors with ventilation net, light panels in roof², Advanced Air System, two height options, Attached floor, inner tent in beathable material with ventilation net, sewn in Luxor White curtains, attachment for LED strips, well-known Isabella materials, reflective guy straps, pockets for guy straps, attachable flooring in connector section, fitted with 2 beading diameter options, double air pump.

**Optional extras for assembly:** Ventura Air Simplex Sun canopy³, beading connector for freestander option, roof poles.

**Height 1:** For vehicles of heights between 180 and 220 cm. **Height 2:** For vehicles of heights between 230 and 265 cm

#### COLOURS

Antracite Ice Grey Orange

#### **MATERIALS**





VENTURA AIR VIVO







#### **VENTURA AIR VIVO**

Compact and smart porch for caravans, motorhomes and vans. Ventura Air Vivo is extremely easy to set up and can very easily be transformed into an open canopy to create shading during your sunny adventures. The draught excluder with air tube secures a perfect fit against the caravan and the fitted two different diameter beading makes it suitable for both caravans, motorhomes and vans. Sewn in curtains on the sides, wide open front/sides and easy set up makes you ready for vacationing almost instantly when having a Ventura Air Vivo air porch.

Special details: Zip out front<sup>2</sup>, side doors/window with ventilation
net, sewn in Luxor White curtains, light panels in roof<sup>1</sup>, option to roll
the entire front to the side. Advanced Air System Draught exclusion.

Antracite

net, sewn in Luxor White curtains, light panels in roof¹, option to roll the entire front to the side, Advanced Air System, Draught excluder with air tube against the caravan, attachment for LED strips, well-known Isabella materials, reflective guy straps, pockets for guy straps, fitted with two beading diameter options, double air pump, large sun canopy (50 cm)

Optional extras for assembly: Attachable flooring

**Blue trim:** Caravans with a maximum 255 cm awning rail height **Orange trim:** Motorhomes with a max. height of 270-290 cm

Antracite Ice Grey

Orange

#### Blue

#### MATERIALS















#### SUN Q - SHADE FROM THE SUN

Sun Q canopy is a lightweight, touring-friendly canopy. The sun canopy is made of coated polyester and takes up minimal space when it is packed away. The Sun Q sun canopy fits most caravans.

Depth: 300 cm

Special details: Multiple setup options.

Fits: Most caravans

**4 sizes:** 600 - 700 - 800 - 900 cm

#### **COLOURS**

Sand

#### **MATERIALS**



Isaroof Light 240 g/m²

#### TECHNICAL ILLUSTRATIONS



#### **VENTURA SPACE**

Space is a freestanding storage tent that is quick and easy to put up. The tent is perfect for storage of bicycles etc.

**Dimensions:** 220 x 150 cm **Height:** 170 / 200 cm **Weight:** 22,5 kg

**Special details:** Two openings and internal mudflap

COLOURS

**MATERIALS** 

Dark grey

Grev



PVC





#### SUN CANOPY FOR VENTURA AIR SIMPLEX

Fits: Ventura Air Simplex

**Depth:** 150 cm **Weight:** 2,8 kg

Isaroof Light 240 g/m<sup>2</sup>

#### SUN CANOPY FOR VENTURA AIR TRINUS

Fits: Ventura Air Trinus Depth: 180 cm Weight: 6,2 kg

> Isaroof Light 240 g/m<sup>2</sup>





#### **ANNEX AIR**

Fits: Ventura Air Cito, Trinus Dimensions: 200 cm x 230 cm Supplied as standard

with: Inner tent

Isaroof Light 240 g/m²



### Three Isabella premium products

Today, Isabella offers three different types of poles: Zinox steel poles, Carbon-X and the latest addition, Zinox Mega Frame.

Zinox steel poles lend themselves to permanent pitching, universal and winter awnings. Carbon-X: Best for touring awnings and Isabella's lightweight awnings. Zinox Mega Frame is for year-round awnings.



#### CarbonX™ frame

a carbon-fibre reinforced fibreglass frame, is suitable for both permanent and touring caravanning. Carbon Fibres are combined with glass fibres in varying amounts, according to pole diameters, to offer maximum strength. The frame is light and fully corrosion resistant. All CarbonX frames are supplied with the IsaFix locking mechanism. With IsaFix in place, keeping the frame in position is easy. With one press of the hand grip, a discreet "click" tells you IsaFix is locked in position.



#### Zinox™ steel frame

is hot galvanised both inside and out to extend its life and to meet all load bearing requirements. The steel frame is made of ISO-certified steel. The strength of the Zinox steel frame makes it particularly suitable for pitching your caravan permanently – and it is included with all Universal and winter porch awnings, because caravanning in the off-peak seasons demands great structural stability due to weather conditions such as strong winds and snow.



#### Zinox™ MegaFrame

The Zinox MegaFrame is a durable tubular steel frame (material thickness: 32 mm/1.2 mm) with welded corners and MegaFix on the poles. MegaFrame is designed for year-round use with a full awning which can remain standing all year, and can withstand powerful storms, snowfall and torrential rain. The Zinox MegaFrame is supplied with two extra rafter poles, as well as one Hercules 32.5 mm.



ZINOX MEGAFRAME

#### CarbonX layers

- Lengthwise fibreglass reinforced with carbon
- 2 Cross winding
- 3 Lengthwise fibreglass
- 4 Clockwise cross winding
- **5** Anti-clockwise cross winding
- **6** Lacquer



#### IsaFix™ locking clamp

included on all CarbonX frames or update your own fibreglass frame! IsaFix can be fitted easily to any Isabella frame, replacing telescopic couplings and wing nuts for quick and efficient assembly of the awning frame.



#### T-Rex™ locking mechanism

for the Zinox steel frame locks the poles in place and keeps them tensioned in all weather conditions with one press of the hand grip and a discreet "click".

#### Zinox layers

- 1 Aluminium/Zinc
- 2 Steel
- 3 Aluminium/Zinc
- 4 Lacquer





#### **VENTURA - PRENOX STEEL FRAME**

The external zinc coating of the steel frame is 50% thicker than traditional surfaces, for extra long life.



#### **VENTURA - IXL FIBREGLASS FRAME**

Light-weight and corrosion resistant frame. The fibreglass frames for full awnings have Fibremax rafter poles with a mighty 30.5 mm diameter.



#### **VENTURA AIR - AIR TUBES**

Ventura AIR is an advanced air tube system with patented coupling modules that ensure proper attachment and easy adjustment and replacement. The air tubes have a pump connection, high-frequency welds and double-coated sleeve to ensure a good fit.



#### FIXUS™

All IXL fibreglass frames are supplied with Fixus<sup>™</sup> Locking clamps. With Fixus in place, keeping the frame in position is easy. With one press of the hand grip, a discreet "click" tells you that Fixus is locked in position.



#### $FIXON^{\text{TM}}$

FixOn screwless brackets. Designed for better tensioning, with easy positioning.



**Isacryl** particularly breathable material 295 g/m<sup>2</sup>



Advanced **Air Tube** system with patented coupling modules to ensure proper attachment and easy adjustment and replacement.



**Isacryl Light** is a lightweight particularly breathable material 260 g/m<sup>2</sup>



**Zinox** tubular steel frame with T-Rex locking clamp. (Isabella)



**IsaLite** remarkably light and easy-to-maintain material.



**CarbonX** fibreglass frame with Isafix locking clamp. (Isabella)



**PVC/Polyester** intensely resilient and water resistant material.



Extra strong **Zinox Mega- Frame** tubular steel frame 32 mm with welded corners and double screw locking. (Isabella)



**Isaroof** uv protective acrylate-coated polyester, with an added top coat in 3 layers.



**IXL** Lightweight fibreglass frame with Fixus locking mechanism. (Ventura)



**Isaroof Light** uv protective acrylate-coated polyester, with an added top coat in 2 layers.



Strong **Prenox** steel frame. (Ventura)



Acrylate coated (on one side)

VenTex-polyester (light,
wipeable, odorless, reduces
condensation)

#### **TECHNICAL ILLUSTRATIONS**





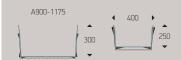
Front and side illustration

**Figures** Covers A-measurement from-to (cm) Price group (G)

Red dots No. of rafter poles.

**Colored line** Zip for removable and fold-down panels.

**Grey window** Ventilation net with foil cover.



Base drawing

**Up/down arrows + number** Base depth in cm

**Left/right arrows + number** Base width in cm

**A-measurement** Available in Isabella A-sizes (only specified for full awnings) **Colored line** Removable and fold-down panels.

**Dotted outline** Canopy. **Black angles** Door openings.

#### **EXCEPTIONAL MATERIALS**

Isabella uses only the best materials, made by the world's leading suppliers.

**Isacryl** is a spinneret-dyed (i.e. the fibres are dyed), textured-weave, durable acrylic material. Isacryl has the highest achievable fade-resistance thanks to the pigmentation method. The density of the weave plus the impregnation all the way through prevent water ingress. Nevertheless, Isacryl is a breathable material, which facilitates the best possible indoor climate in the awning.

**Isacryl Light** is a spinneret-dyed (i.e. the fibres are dyed) extra lightweight acrylic material, making it especially suitable for touring.

**PVC/Polyester** is intensely resilient and water resistant material.

**IsaLite** is a coated polyester material, which is durable, lightweight and easy to keep clean.

**The window foil** is the best available on the market. In some of the models, the window foil is also tinted to tone down the sun's

rays, and in awnings for use in winter, a foil is used which can withstand sub-zero temperatures.

All Isabella awning **roofs** are made of strong, UV protective acrylate-coated polyester, with an added top coat to help prevent the build-up of dirt. The roof fabric is impregnated. The inside is patterned to create a pleasant indoor environment, and this also helps make any dirt on the outside less noticeable.

#### **CURTAINS**

All Isabella and Ventura awnings are supplied with curtains. The curtains are carefully designed to match the awning colours for a harmonious look. The specially developed curtain system ensures that it is easy to put up and take down again.

All Isabella curtain materials are given a finishing treatment to withstand environmental impacts, such as mould, rot, fungi or mildew, usually caused by differences in temperature. This special finishing treatment can be restored after washing by ironing the curtain.



Collage Blue



Collage Sand



**Cube Creme** 



Hyacinth



**Bowline Grey** 



Luxor white



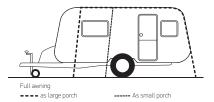
Luxor Grey

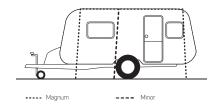
#### **A-MEASUREMENT**

To determine the "A-size": Park the caravan on level ground. The "A-size" is the length from ground level, through the awning channel and back down to the ground. This

can be done easily with a piece of string. We have a database of caravan sizes from 1970 onwards on our website, www.isabella.net. For Porch/Part awnings the caravan channel height determines the fit.







#### **FULL AWNING AS LARGE PORCH**



All Isabella full awnings can also be used as part awnings. Using a foam pad, support pole and two click profiles. Measure your caravan "Full awning as large/small Porch" as shown and match to the nearest Isabella "A" size. This solution works for new and older models the parts are all supplied as optional extras.

MATERIALS (G/M²)		100%	polyester	100% acryl	65% polyester 35% PVA	28% polyester 72% PVC	23% polyester	77% PVC	20% polyester	80% PVC
Roof (A)·Canvas (B)·Base (C)	Α	В	B+C	В	Α	Α	В	С	Α	С
PRISMA SEED				290	285					380
PENTA FLINT				295	285					380
COMMODORE DAWN				295	285					380
COMMODORE NORTH				295	285					380
AMBASSADOR DAWN				295	285					380
CAPRINORTH				295	285			350		
MAGNUM 340 FLINT				295	285					
MAGNUM 400 FLINT				295	285					
MINOR DAWN	240			260				350		
UNIVERSAL 360 DAWN				295	285					380
UNIVERSAL 420 DAWN				295	285					380
WINTER							380		520	380
SUN SHINE PLUS	240		240							
SUN SHINE PLUS FRONT	195		195							
CAPRI NORTH – ERIBA TOURING				295	285			350		
T@B				295	285					380
ADRIA ACTION 361				260	240			350		
ADRIA ACTION 391				260	240					
VENTURA D250/300	240	190	350							
MARLIN	240	190	350							
CADET	240	190	350							
VENTURA AIR TRINUS	240	190	350							
VENTURA AIR CITO	240	190	350							
VENTURA AIR SIMPLEX	240	190	350							
VENTURA AIR VIVO	240	190	350							

#### **ESTIMATED WEIGHT (KG)**

MAGNUM 340 FLINT					33,1
MAGNUM 400 FLINT					34,72
MINOR DAWN					28,3
UNIVERSAL 420 DAWN					51,5
UNIVERSAL 360 DAWN					46,0
WINTER					28,3
CAPRI NORTH – ERIBA TOURING					19,32
T@B					11,17
ADRIA ACTION 361					27,77
ADRIA ACTION 391					29,16
CHAROM	500	400	360	300	240
SHADOW	5,3	4,8	4,5	3,7	3,6
MARLIN					26,3
CADET					21,0
VENTURA AIR TRINUS					30,0
VENTURA AIR W350					26,3
VENTURA AIR SIMPLEX					29,4
VENTURA AIR VIVO					22,4

#### **ESTIMATED WEIGHT (KG)**

G-SIZE	10	12		13		14			16		18			19				20			21			22		23				
Isabella size	675	750		800		850			900			950		1000			1050			1100			1150			1200				
Covers "a"-measurements from-to	666-685	736-76	60	786-810	8	36-86	0	8	886-910		936-960		986-1010			1036-1060			1086-1110			1136-1160			1186-1210					
Isabella size	700	775		825		875			915		962		1015			1075			1125			1175			1225					
Covers "a"-measurements from-to	686-715	761-78	35	811-835	8	861-885		9	901-925		9	948-972		1010-1019			1061-1085			1111-1135			1161-1185			1211-1235				
Isabella size	725								925		975		1025																	
Covers "a"-measurements from-to	716-735							9	911-93	35	9	61-98	35	10	20-10	035														
Isabella size									940			989																		
Covers "a"-measurements from-to								9	26-95	50	9	75-99	99																	
Incl. frame Zinox/Prenox (A)  - CarbonX/IXL (B)/ MegaFrame (C)	А В	А	В	А В	Α	В	С	Α	В	С	Α	В	С	Α	В	С	Α	В	С	Α	В	С	Α	В	С	Α	В	С		
PRISMA SEED										73,0			96,0			97,0			119,2			120,7			137,0			137,5		
PENTA FLINT					52		76	56,6		83,3	69,0		93,2	71,0		95,2	83,3		112,2	84,3		113,2	90,6		123,3	91,4		124,1		
COMMODORE DAWN					40,3	33		49,3	38,2		54,5	45,0	68,5	61,5	50,0	75,5	63,0	51,5	77,0	69,6	56,5	88,0	71,1	58,0	89,5	79,5	63,5	99,0		
COMMODORE NORTH								49,3	41.5		54,5	45,0	68,5	61,5	50,0	75,5	63,0	51,5	77,0	69,6	56,5	88,0	71,1	58,0	89,5	79,5	63,5	99,0		
AMBASSADOR DAWN					43,9	36,8		45,4	38,3		49,8	42,2		56,5	46,0		58,0	47,5		64,0	52,5		65,7	57,4						
CAPRINORTH	32,5 27,5	33,3 2	3,3	36,0 31,0	43,1	36,0		44,6	37,5		49,8	42,0		56,5	46,0		58,0	47,5		63,9	52,4		65,5	54,0						
SUN SHINE PLUS				22,2 17,2	24,7	18,4		25,1	18,8		26,0	21,1		29,9	21,4		30,1	21,6		30,7	23,9		31,1	24,3						
SUN SHINE PLUS FRONT				7,5		7,5			7,5			7,5			7,5			9,0			9,0			9,0						
ECLIPSE						8,7	17,3		8,9	17,3		9,2	23,3		9,5	23,3		9,6	29,3		9,9	29,3				S	ide: 2	2,5		
VENTURA D250				38,8 27,3	39,7	33,1		41,1	34,5		46,4	38,7		51,8	42,6		53,7	44,5												
VENTURA D300				77U 3E3	/.71	38.3		/.83	30.5		53.0	/36		50.1	/ <sub>2</sub> 7.0		61 /	/,Q 3												

SUPPLIER OF FINISHING TAPE





SUPPLIER OF FINISHING TAPE

BALSLOW

Totallow States on Print & Connection

SUPPLIERS OF WINDOW FOIL





**SUPPLIER OF FRAMES** 



SUPPLIERS OF AWNING FABRIC





SUPPLIER OF MATERIAL FOR LOWER PANEL



SUPPLIER OF SEWING THREAD



SUPPLIERS OF ZIPS







**SUPPLIERS OF CURTAINS** 



#### View the rest of our product range in our other catalogues



#### **ACCESSORIES**

Furniture Lighting Kitchen Storage Bags Clothing



CAMP-LET



**MOTORHOMES** 

Isabella A/S reserves the right to make improvements/changes on the products without notice, and can accept no responsibility for dis- crepancies between this information and subsequent models. We make every effort to ensure perfect colour reproduction, but owing to printing limitations, colour differences may occur.

#### Copyright © 2018 Isabella A/S

All information on this page and all pages in this catalogue are protected by copyright. It can not be distributed partly or entirely without the written agreement from ISABELLA.

#### Service agreement

A full service agreement is supplied with all goods, a copy is available on request. In the unlikely event of complaint, the deadline is 24 months from the date of purchase. If you find cause for complaint on articles used privately and for the purpose intended, pls. follow the procedures detailed, and report the problem to the retailer with whom the contract of sale was made. NB Other uses may not be covered. Isabella gives not only the statutory warranty, but a 2-year guarantee on all our products.

If you have just bought a new Isabella awning, by signing up and registering your awning with Isabella Club, you get 1 extra years warranty, i.e. a total of 3 years warranty valid from date of purchase.

See terms and conditions at www.isabella.net/uk/isabella-club



**TENTS**Moment 300 North
Moment 180 North

DEUTSCHLAND /
ÖSTERREICH / SCHWEIZ
Isabella Vorzelte Deutschland GmbH
Max-Planck-Str. 4
DE-34253 Lohfelden
Tel. +49 (0561) 51 20 33
info-de@isabella.net

NEDERLAND Isabella Nederland BV Postbus 90 NL-3870 CB Hoevelaken Tel. +31 (033) 2541100 info@isabella.nl

NORGE Norsk Isabella A/S Postboks 57 NO-1740 Borgenhaugen Tel. +47 69 127575 info@isabella.no

UNITED KINGDOM
Isabella International Camping Limited
Drakes Farm
Drakes Drive
Long Crendon
Buckinghamshire
HP18 9BA
Tel. +44 (01844) 20 20 99
info@isabella.co.uk

BELGIUM / FRANCE / LUXEMBOURG Camping Distribution Rue de Baronhaie, 63 BE-4682 Heure-le-Romain Tel. +32 (0)42 27 46 32 info@camping-distribution.com ITALIA Automarket Bonometti spa via Lago D'Iseo, 2 IT-36077 Altavilla Vicentina Tel. +39 3401 265285

Rzeczpospolita Polska Pro Camp ul. Krotoszynska 43 PL-51-009 Wroclaw Tel. +48 (71) 352 47 75 info@procamp.pl

SLOVENIJA Freedom Center AC izvoz – Celje Center, Mariborska C. 200 a SI-3000 Celje Tel. +386 59 032 145

SVERIGE
Kama Fritid AB
Box 23
SE-551 12 Jönköping
info@kamafritid.se

SUOMI Kama Fritid OY Koivuhaantie 2-4 B FI-01510 Vantaa info@kamafritid.fi

OTHER COUNTRIES: Please contact Isabella A/S in Denmark.

