

UNDER OUR OWN BLUE SKY

Take me to a place that I call Here, Hold me in a time that I call This The air is clean, the light is clear And now an outdoor kind of bliss Draws me to a spot I really love; The door wide open, the kettle on, A family that fits me like a glove.

A moment's pause for those who've gone Who still remain in the mind and heart.

2

And now, under our very own blue sky The rest of our lives can slowly start And our spirits can begin to fly With memories of where we've been, Those mornings we have yet to know Those brand new vistas all unseen. Love life, I say. And now, let's go!

©Ian McMillan 2021



PG05 LOVE ELEGANCE - BEAUTIFULLY LUXURIOUS TOURING **PG07** HIGHLIGHTS PG12 EXTERIOR STYLE PG14 SMART CONSTRUCTION PG16 FEATURES **PG18** FABRIC OPTIONS PG20 TECHNICAL SPECIFICATION PG22 WHERE TO BUY YOUR ELEGANCE










For 2022, Elegance is exclusively available in three 8ft-wide models, all featuring an array of premium upgrades from underfloor heating to the option of an E&P levelling system. Now more refined and superbly equipped than ever, the range is also constructed with SMART technology.




ELEGANCE 8'0" WIDE

£37,795











Indulgence and luxury continue to be Elegance's watchwords for 2022, starting outside with contemporary new graphics and a full GRP bodyshell. Inside, an exquisite new upholstery scheme fuses comfort, functionality and sophistication, alongside an array of premium enhancements.



Glamorous new Brisa Ultraleather® soft furnishing scheme



Front chest with soft-close drawer, concealed drawer inside and slide-out extending top



NEW Alde underfloor heating throughout plus radiator central heating and water heating





Easy Accuride bed make up system on front beds with beech slat seat and bed bases



Panoramic front sunroof with surround incorporating recessed lights and speakers



NEW Alde constant water and 30 litre internal fresh water tank











Slate Weft kitchen worktop with foldaway extension and underslung stainless steel sink




NEW ventilated Dometic flatbed microwave oven with digital controls and **NEW** kitchen extractor hood



Thetford thermostatic oven and grill with 3-burner gas hob, electric hot plate and **NEW** cast iron frets 6

5

4




Tall slimline dual-hinged Dometic (Series 10) 177 litre fridge with removable freezer compartment

Control and monitor onboard systems with the 7" LCD Swift Command touchscreen panel

Soft-close kitchen drawers and doors plus under-counter feature LED strip lighting







Dedicated washroom with illuminated shower console and **NEW** omnivent fan



Exclusive Duvalay Duvalite Apollo Luxe mattress with Freshtec for a great night's sleep

Sumptuous full-height, deep padded headboard to fixed beds



4

NEW adjustable and dimmable under-locker spotlights with USB points

NEW electric Midi-Heki rooflight with flyscreen and adjustable concertina blind



Ecocamel Jetstorm showerhead for a powerful shower that uses less water



6







12



Streamline aerodynamic profile with stylish exterior graphics and 3D automotive style badge

AL-KO stabiliser and shock absorbers for a safer, smoother towing experience

3

Hail-resistant exterior GRP roof with **NEW** 100W roof-mounted solar panel



Ample LED exterior lighting, including high-level marker for better visibility and **NEW** offside awning light



Panoramic sunroof and triple flush fitting front window design



Fully moulded, sweeping front GRP panel



Extra wide access gas locker door, plus BBQ point and 230V external mains point



NEW Truma mains waterline for connection to tap plus cold water shower point with showerhead

SMART CONSTRUCTION



SMART is the basis of our intelligent construction system, used across our entire touring caravan range. Strong, Modern, Aerodynamic, Resilient and Tested, you can be assured your Swift caravan is a high quality engineered product.



14

STRONG

The Strong timberless body frame uses PURe, a tough, hard polyurethane based product that is totally impervious to water and ha been proven through use.



MODERN

The SMART construction system uses Modern materials, and has been developed to ensure the exterior profiles maintain the Modern, desirable looks our



AERODYNAMIC

We continue to lead the way in Aerodynamics, using Computational Fluid Dynamics to help shape the bodyshell fo better fuel consumption and safer towing



RESILIENT

All fixings are made into the PURe material to a predefined depth. PURe is totally impervious to water and has no veins. This means there is no passage for water from the outer skin, making the caravan highly Resilient against moisture.



HAIL RESISTANT GRP ROOF


Woven GRP outer surface provides greater durability from the elements.

.

GRP SIDEWALLS

Balanced panel side walls with GRP outer and inner skins. GRP is more impact resistant than aluminium and can be easily repaired, ensuring long lasting good looks and helping protect your investment for the future.







TESTED

Extensive safety Testing at the Millbrook track, plus cold chamber Testing down to minus 15°C and beyond, puts prototypes through conditions most products will never have to experience in a lifetime; all part of the Swift ethos to deliver the best products to you.





EXAMPT

FLOOR CONSTRUCTION

'Sandwich' floor construction with ply upper, high rigidity Styrofoam core and GRP outer skin to provide greater durability from the elements.

FEATURES

EXTERIOR

- European Whole Vehicle Type Approval ensures compliance with strict weight, dimension and safety regulations
- AL-KO galvanised steel chassis with Euro-axle
- EN1645 Grade 3 classification for heating and thermal insulation confirmed by cold chamber testing
- SMART construction with GRP body panels:
- Strong, moisture proof 'PURe' polyurethane timber-less framed bodyshell with polystyrene insulation core (25mm in sidewalls, 32mm in roof)
- Robust balanced panel side walls with GRP outer and inner skin
- 44mm 'sandwich' floor construction with GRP outer skin, ply upper and high rigidity Ravatherm core
- Hail resistant exterior GRP roof, fully bonded for extra strength and flatness
- Sweeping front panel in GRP with triple flush fitting opening windows and exclusive LED front marker lights
- Sweeping front panel in GRP with completely sleek, triple flush fitting with extra wide opening window design and LED front marker lights
- Full height GRP rear panel
- Streamlined aerodynamic profile
- Stylish exterior graphics scheme
- Exclusive LED rear light clusters, LED high level marker and brake light which provide better visibility in poor weather
- LED side marker running lights
- LED awning light with key fob control
- **NEW** offside LED awning light
- Surface mounted impact resistant skirt system
- Edge alloy wheels

16

- Steel spare wheel on underslung carrier
- High tyre rating a load margin is included in the tyre specifications
- High quality jockey wheel
- 13-pin Jaeger 12V car connector
- AL-KO Euro overrun device with two-way assisted handbrake
- AL-KO side-mounted jacking point and jack
- AL-KO carabiner breakaway cable
- Shock absorbers for a smoother towing experience
- Step-on hitch cover for easy cleaning of front windows
- Heavy duty corner steadies
- NEW rain guards
- · Chrome effect two part grab handles to front and rear
- **NEW** 100W roof mounted solar panel
- 230V mains socket
- NEW Truma mains waterline for connection to tap
- Truma cold water shower point with showerhead
- Aerial point in battery box for portable satellite dish connection
- BBQ point and connector
- NEW winter fridge vent covers
- Exterior access battery box with mains electric inlet (battery not included)
- NEW motor mover provision in battery box
- External service doors (access under nearside front bed and fixed beds)
- Extra wide access carbon effect gas locker door with single lever three point locking
- NEW Truma Duo comfort crash sensor change over regulator and hoses suitable for use with either propane or butane bottles
- Fully double-glazed opening windows
- Screen printed windows with graphite grey tint
- Semi-recessed body colour awning rail on both sides
- Fixing bars for optional Thule rear mounted cycle rack
- Wide domestic-style flush fitting one piece exterior door with magnetic stay, interior moulded liner, window with blind and bin
- Entrance step

LIVING, RELAXING & SLEEPING

• 1.95m (6'5") headroom

- + ${\rm NEW}$ Ultraleather $^{\tiny (B)}$ Brisa soft furnishing scheme
- Aralie Sen woodgrain furniture with contemporary colouring and Oyster Grey
 upper locker doors with stylish colour inlay
- French Oak effect, high impact, scratch resistant floor lino
- Larger retained embroidered entrance mat
- Panoramic front sunroof with surround incorporating recessed lights and speakers
- Luxury full width curtains to front windows complemented by fabric covered surrounds to side windows
- Twin curtain track for improved hanging and ease of use
- · Sectioned removable carpets for flexibility
- Two large scatter cushions and two bolsters
- Contoured cushioning for improved comfort, wrapped in Ultra-Leather Brisa's high performance fabric, meticulously designed with ultimate softness and durability
- Seat and backrest ventilation boards
- Easy Accuride bed make up system on front beds with beech slat seat and bed bases with fully opening hinged tops for extra comfort and easy access
- Exclusive Duvalay Duvalite Apollo Lux mattress containing Freshtec a market leading high spec foam offering maximum airflow for a cool, comfortable good night's sleep (fixed beds only)
- Fixed beds with aluminium bed frames to maximise strength and storage space (model specific)
- Sumptuous full height, deep padded headboard to fixed beds
- Premium quality speakers in bedroom (model specific)
- Midi-Heki rooflight with flyscreen and adjustable concertina blind in lounge
- NEW electric Midi-Heki rooflight with flyscreen and adjustable concertina blind in bedroom
- Door flyscreen with easy concertina action
- Pleated blinds and flyscreens to all windows

COOKING & EATING

- Thetford thermostatic oven and grill with **NEW** oven light, plus three-burner gas hob and one electric hot plate, all with electronic ignition. Hob features **NEW** cast iron frets and a glass lid with auto gas shut-off functionality
- **NEW** ventilated Dometic flatbed microwave oven with digital controls
- Tall slimline dual hinged Dometic (Series 10) 177 litre electronic ignition fridge incorporating 12 litre removable freezer compartment
- NEW kitchen extractor hood
- Omnivent three speed, two way roof fan in kitchen area
- NEW Oyster Grey upper locker doors to kitchen area
- Domestic style kitchen with soft close drawers and doors with positive catches for secure storage
- Slate Weft laminate kitchen worktop with underslung stainless steel sink
- Foldaway kitchen worktop extension
- Removable drainer and food grade nylon chopping board nestle together for easy storage in dedicated location
- Kitchen acrylic splashback
- Chrome effect swivel spout kitchen tap
- Two pull-out wire baskets in kitchen cupboard
- Cutlery drawers on smooth-action steel runners (model specific)
- Chrome finish crockery rack
- Large freestanding table, suitable for full-size place settings
- Feature LED strip lighting under kitchen worktop

WASHING

- Dedicated washroom incorporating 'illuminated' shower console and durable shower tray
- Shower bi-fold door retained on track for improved access (845)
- One piece 'Vellamo' shower cubicle with curved sliding door (835 & 850)
 Ecocamel Jetstorm shower head with on/off button for a powerful shower that uses less water

- Chrome effect swivel spout vanity tap
- Dedicated storage shelf in shower area of rear washroom (model specific)

• Folding washroom ceiling mounted garment hanging rail (model specific)

• Useful front chest featuring a soft close drawer with concealed drawer inside and

• 32mm thick washroom doors with domestic style locks and handles

• Overhead locker doors with injection moulded spaceframe construction

· Soft close drawers and upper lockers throughout for smooth operation

panel with improved user interface and functionality featuring;

o Integrated DAB and FM radio tuning and sound setting control

· Battery selection, battery level meter and power usage

- 230V AC load limiter (settable between 5 amps & 16 amps)

• Environment monitoring with internal and external temperature and internal

• Air-conditioning compatible with Dometic and Truma (dealer fit option, model

 Swift Command App with Bluetooth connectivity when with the vehicle, to manage and monitor key vehicle functions from your mobile device including

o **NEW** Swift Command website, to control and monitor when away from your

• Includes the useful 'Places of Interest' feature including 'Campsites' from the

• Alde radiator central heating and water heating with daily programming with LCD

· Boiler mounted heating circulation pump with manual override to assist with

· Areas under beds and seats and washroom areas warmed by Alde perimeter

• Fixed bolsters either side of front chest with integrated rear heating vents

• 30 litre internal fresh water tank with additional external pump for filling or direct

Addition of water tank gauge and filling function on Swift Command power supply

• Positive overhead locker catches for secure storage on the move with chrome

• Exclusive Swift Command control system with large 7" LCD colour touchscreen

- Thetford toilet with electric flush and 18 litre wheeled waste tank
- NEW omnivent in washroom (except 845)

• Decorative inlay to washroom door (model specific)

• Upper front corner opening lockers for extra storage

• Lightweight, strong composite furniture construction

o Simple controls for monitoring and managing:

· Solar panel charging levels (where fitted)

Selected lighting control with soft-start dimming

vehicle (subject to Wi-Fi or GSM network coverage)

• View location history along with system information

• Add Thatcham category S7 tracking for £95 per year

touchscreen control and choice of 1kW, 2kW or 3kW setting

• Digital programmable controller for heating and hot water

• NEW back up Alde water heater lead (to remember settings)

· Refrigeration control and monitoring via CI-bus connection

Camping & Caravanning Club and Swift dealership locations

Heating control of Alde heating systems

power, heating and selected lighting

• NEW shaving socket

STORAGE

handles

HEATING & UTILITIES

humidity levels

dependent)

system air bleeding

• NEW Alde underfloor heating

NEW Alde constant water

feed to taps in all models

• NEW additional Alde sensor in bedroom

radiators

unit

Power

Illuminated washroom mirror

convenient slide-out extending top

- High flow rate onboard pump with chrome effect taps for reliable, high performance water supply
- Onboard semi-rigid fresh water pipes
- Large bore underslung rigid waste pipes
- Isolation taps for gas appliances
- Fully protected mains electric system
- 25 metre mains hook-up cable
- 25 amp switchmode charger/transformer
- Low energy LED lighting throughout interior including:
- Over-locker lighting
- Underlocker lighting within fascia moulding
- **NEW** adjustable and dimmable under-locker spotlights with USB points
- Illuminated pelmets above side windows
- Feature lighting to front 'A' pillars
- Downlights set in plinth over kitchen locker
- Low level night lights
- Light above wardrobe
- A minimum of four 230V sockets throughout (not including cooker and microwave) and two twin USB points
- Stylish front binnacle design incorporating chrome effect socket surrounds and audio jack plug to speakers in sunroof surround and washroom
- Chrome effect sockets and switches
- Status 570 directional digital / analogue TV/FM aerial and booster
- Two TV stations with 230V, 12V and aerial sockets

SAFETY & SECURITY

- Convenient one-key high security locks
- VIN CHIP™ identification system concealed within construction to deter theft and aid quick recovery
- CRiS identity number labels on windows and caravan chassis
- Swift Command Tracker, a Thatcham Category S7 approved pro-active tracker pre-installed as part of Swift Command system (subject to annual subscription)
- Passive infra-red alarm system with tilt sensor and key fob operation
- AL-KO ATC trailer stability control
- AL-KO AKS 3004 stabiliser
- AL-KO secure wheel lock(s)
- Smoke alarm
- Carbon monoxide alarm

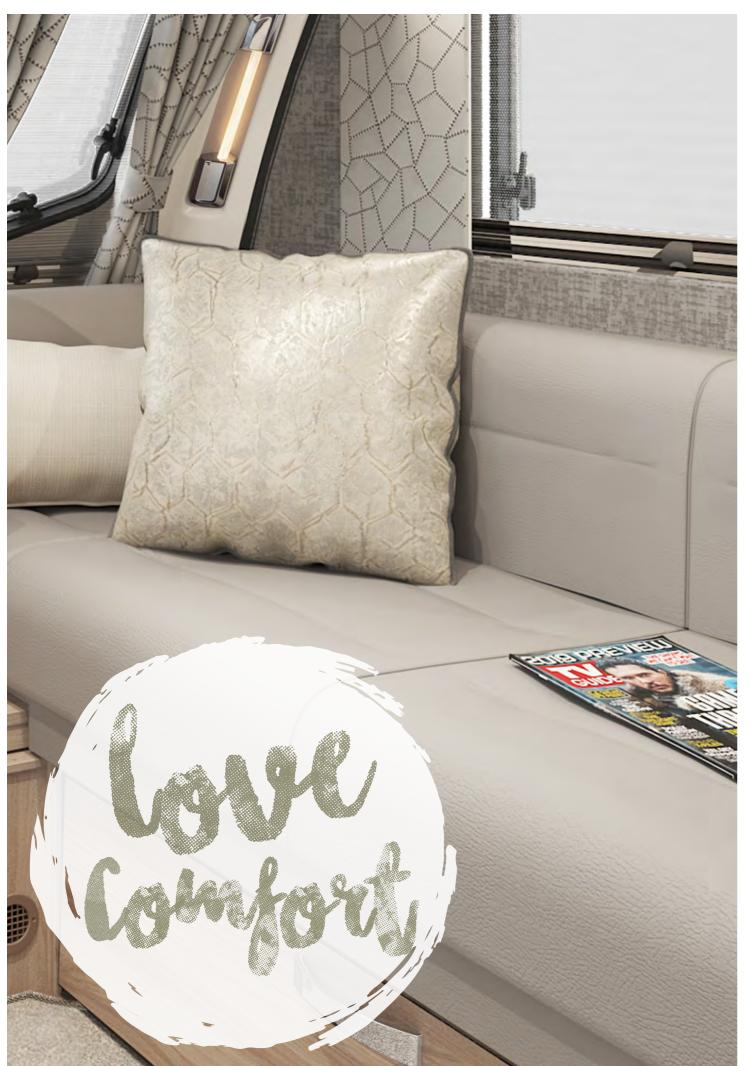
CUSTOMER SERVICE

• 10 year manufacturer backed bodyshell warranty

OPTIONS

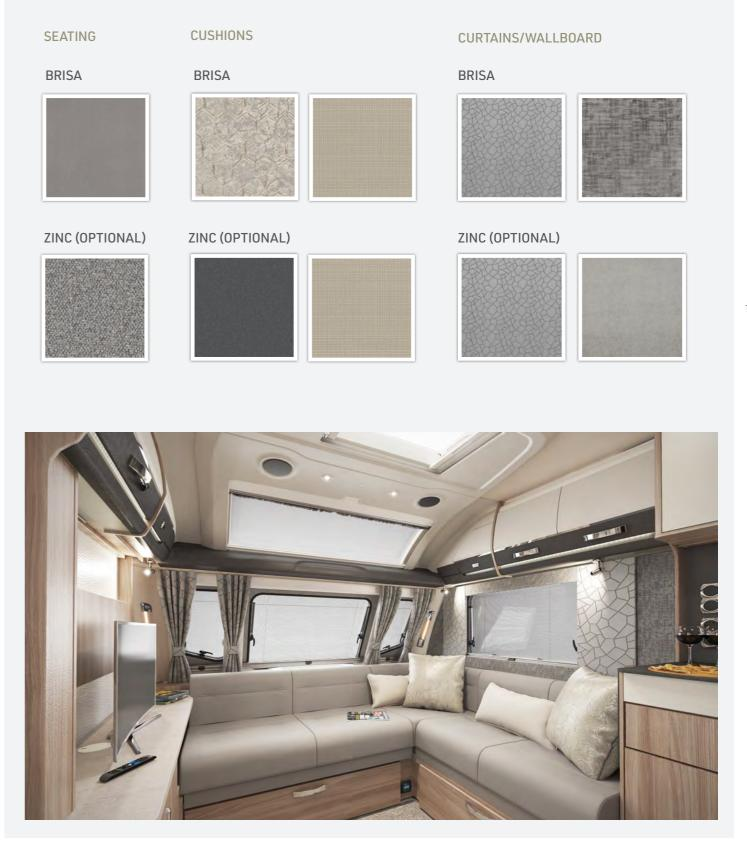
Factory Fit

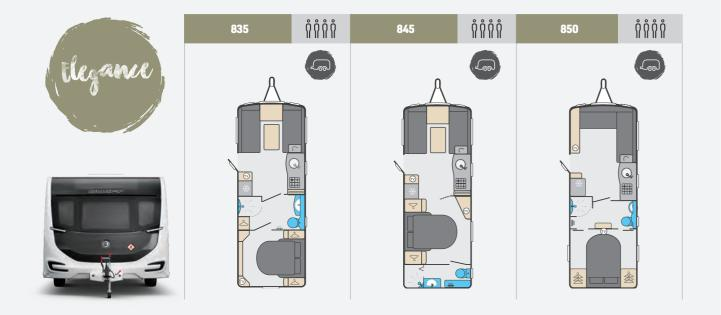
- Alternative fabric scheme (Zinc based on Conqueror)
- NEW E&P hydraulic auto-levelling system (includes 100Ah leisure battery) Dealer Fit
- Dealer Fi
- Swift Command Tracker by Sargent annual subscription
- Wrap-around front seating in addition to drawer chest
- Weight plate upgrade (model dependent)
- Roof mounted air conditioning unit (model dependent)
- Yuasa YBX Active Leisure & Marine L36 battery
- Thule rail mounted rear cycle rack (G2 Elite)



FABRIC OPTIONS

Within the Elegance range there are two fabric options available; the **NEW** Ultraleather[®] Brisa soft furnishing scheme that comes as standard or the optional Zinc soft furnishing scheme (based on Conqueror - see below). Please ask your dealer for full details.





Berths	4	4	4
Number of axles	2	2	2
Internal length (at bed box height)	6.36m / 20'10"	6.36m / 20'10"	6.36m / 20'10"
Overall width*	2.45m / 8'0"	2.45m / 8'0"	2.45m / 8'0"
Overall height (inc. TV Aerial)*	2.59m / 8'6"	2.59m / 8'6"	2.59m / 8'6"
Maximum internal headroom	1.95m / 6'5"	1.95m / 6'5"	1.95m / 6'5"
Overall length#	7.98m / 26'2"	7.98m / 26'2"	7.98m / 26'2"
Awning A / A dimension	10.49m / 34'5"	10.49m / 34'5"	10.49m / 34'5"
Mass in Running Order (inc. tolerance)	1775kg / 34.9cwt	1740kg / 34.3cwt	1770kg / 34.8cwt
Maximum Technical Permissible Laden Mass	1976kg / 38.9cwt	1941kg / 38.2cwt	1971kg / 38.8cwt
Total user payload	201kg / 4.0cwt	201kg / 4.0cwt	201kg / 4.0cwt
Personal effects payload	160kg / 3.1cwt	160kg / 3.1cwt	160kg / 3.1cwt
Factory fit options	41kg / 0.8cwt	41kg / 0.8cwt	41kg / 0.8cwt
Tyre size	185 / 70 R14 88 T	185 / 70 R14 88 T	185 / 70 R14 88 T
Thermal insulation grade	THREE	THREE	THREE
BED SIZES			
Front double	218cm x 153cm / 7'2" x 5'0"	218cm x 153cm / 7'2" x 5'0"	194cm x 121cm / 6'4" x 4'0"
or front nearside single	153cm x 70cm / 5′0″ x 2′4″	153cm x 70cm / 5'0" x 2'4"	
and front offside single	153cm x 70cm / 5′0″ x 2′4″	153cm x 70cm / 5'0" x 2'4"	
Rear double	184cm x 133cm / 6'0" x 4'4"	184cm x 133cm / 6'0" x 4'4"	189cm x 143cm / 6'2" x 4'8"

MASSES: The masses are calculated in accordance with EU regulation 1230 / 2012 and NCC code of practice 304. The Mass in Running Order (MR0) comprises:

 The mass of the empty caravan as supplied by Swift including loose items such as the hook-up cable, kit bag, entrance step, manuals etc.
 10kg allowance for LPG

The VRRO is calculated with the fresh water tank, toilet flush tank and water heater empty. If you travel with water in the fresh water tank, toilet flush tank and the water heater the payload will reduce accordingly.

The personal effects is based on the number of berths and the length of the caravan, and includes an allowance of 20kg for a leisure battery. The Maximum Technical Laden Mass (MTPLM) is the maximum mass allowed when the caravan is fully laden.

WARNING: Under no circumstances should the MTPLM be exceeded. BED SIZES: Please note that the front double bed sizes quoted are for seating configurations without chest of drawers. The front double bed width for a layout with a chest of drawers fitted will be reduced by 0.4m (1'4") from that stated.


AWNING SIZES: Due to the varying awning designs and sizes the awning sizes given are approximate only. Specific awning sizes must be confirmed by your dealer or the awning manufacturer prior to purchase.

#The dimensions given are approximate due to slight variations in suspension ride heights, loading conditions and tyre pressures.

Customers should verify the actual dimensions of their touring caravan before committing to anything that could be impacted by these dimensions. Please note: Any dealer fit options will reduce the overall payload available to the user of the caravan. If you require additional payload it is possible to upgrade the MTPLM to the upper limit. Please contact your caravan dealer for more information.

LED ROAD LIGHTS: Certain vehicles may require a secondary fuse box when towing models fitted with LED road lighting.

5'0" x 2'4" 6'0" x 4'4" 189cm x 143cm / 6'2" x 4'8"



ENGLAND - NORTH WEST

- 01. Bardsea Leisure, Ulverston bardsealeisure.co.uk
- 02. Lancaster Motorhomes and Caravans, Carnforth lancastermotorhomesandcaravans.co.uk
- 03. Leisure Sales, Sandbach leisuresales.co.uk
- 04. Preston Caravans & Motorhomes. Preston prestoncm.co.uk
- 05. North Western Caravans, Cheadle Hulme northwesterncaravans.co.uk
- 06. Stewart Longton Caravans Ltd, Chorley stewartlongton.co.uk

ENGLAND - NORTH EAST

- 07. Kimberley Caravans, Darlington kimberleycaravans.co.uk
- 08. Teesside Caravans, Thornaby teessidecaravans.co.uk
- 09. Tyneside Leisure World, Birtley leisureworldgroup.com
- 10. United British Caravans, Newcastle upon Tyne unitedbritishcaravans.co.uk

ENGLAND - YORKSHIRE

22

- 11. Wandahome South Cave Ltd caravanbuys.com
- 12. Yorkshire Coast Caravans, Bridlington yorkshirecoastcaravans.co.uk
- 13. Catterick Caravans, Richmond leisureworldgroup.com
- 14. Ebor Leisure World, York leisureworldgroup.com
- 15. Sheffield Caravans, Swallownest gualitycaravans.com
- 16. Yorkshire Caravans Of Bawtry yorkshirecaravans.com
- 17. Lowdhams Leisure World, Huddersfield lowdhams.com

ENGLAND - WEST MIDLANDS

- 18. Salop Leisure Ltd, Shrewsbury salopleisure.co.uk
- 19. Spinney, Silverdale spinney.co.uk

- 20. Broad Lane Leisure, Alcester broadlane.co.uk
- 21. Broad Lane Leisure, Kenilworth broadlane.co.uk
- blackcountrycaravans.co.uk
- **ENGLAND EAST MIDLANDS**
- 23. Glossop Caravans glossopcaravans.co.uk

22. Black Country Caravans

- 24. Robinsons Caravans robinsonscaravans.co.uk
- 25. Ryedale Caravan & Leisure Ltd, Shepshed ryedaleleisure.com
- 26. Brayford Leisure, Lincoln brayford-caravans.co.uk
- 27. Couplands Caravans, Louth couplandscaravans.co.uk
- 28. Grantham Caravans, Grantham granthamcaravans.co.uk
- 29. Torksey Caravans, Lincoln qualitycaravans.com
- 30. White Arches Caravans, Rushden white-arches.co.uk
- 31. Lowdhams Leisure World, Gunthorpe lowdhams.com

ENGLAND - SOUTH WEST

- 32. Davan Caravans Ltd, Weston-Super-Mare davan co uk
- 33. Tamar Caravans, Plymouth tamartowing.co.uk
- 34. Forest Of Dean Caravans, Lydney forestofdeancaravans.co.uk
- 35. Golden Castle Caravans Ltd, Churchdown goldencastle.co.uk
- 36. Highbridge Caravan Centre, Highbridge highbridgecaravans.co.uk
- 37. Swindon Caravan Centre, Wootton Bassett swindoncaravansgroup.com
- 38. Tilshead Caravans, Salisbury tilshead-caravans.com
- 39. Winchester Caravans. Winchester winchestercaravans.com

ENGLAND - SOUTH EAST

- 40. Pioneer Caravans, Peterborough pioneercaravans.co.uk
- 41. Homestead Caravan Centre, Weeley homesteadcaravans.co.uk
- 42. MG Caravans, Royston mgcaravans.com
- 43. Norwich Caravans norwich-caravans.co.uk
- 44. Greentrees Caravan Store greentrees-caravanstore.co.uk
- 45. Bicester Caravans & Leisure bicestercaravanandleisure.co.uk
- 46. Oxford Caravan Centre swindoncaravansgroup.com
- 47. Caravan Tech caravantech.co.uk
- 48. Chichester Caravans, Nutbourne chichestercaravans.co.uk
- 49. Winchester Caravans chichestercaravans.co.uk

SCOTLAND

- 50. Dee Valley Caravans, Drumoak deevalleycaravans.co.uk
- 51. Burnhouse Caravans, Beith halleycaravans.co.uk
- 52. Dumfries Caravans Centre dumfriescaravans.com
- 53. Kirkcaldy Caravans kirkcaldycaravans.com
- 54. S & D Harper Ltd, Elgin sdharper.co.uk
- 55. Gnr Sutherland Caravan Sales, Tain sutherlandcaravans.co.uk
- 56. Duncans Caravans, Wishaw duncancaravans.co.uk
- 57. Perthshire Caravans, Perth perthshire-caravans.co.uk
- 58. Knowepark Caravans, Livingston kpcm.co.uk

WALES

- 59. 3 As Caravan Co, Carmarthen 3acaravans.co.uk
- 60. Spinney Flintshire, Deeside spinney.co.uk
- 61. Threeways, Abergele threewaysmotorhomes.net

NORTHERN IRELAND

- 62. LPC Leisure Ltd, Bangor lpccaravans.co.uk
- 63. Cookstown Caravans Ltd cookstowncaravans.com











N.E.



swiftgroup.co.uk

DISCLAIMER

This brochure does not constitute an offer by Swift Group Limited (Swift). Swift reserves the right to alter specifications and prices at any time as materials and conditions demand. Distributors and dealers sell Swift products on their own account and not as agents of Swift. Accordingly, they have no authority to bind Swift or to make any representation or undertaking whatsoever on behalf of Swift. All props are for photographic purposes only and are not included in the specification. Models shown may be fitted with optional extras. Issued September 2021.



CARAVANS • MOTORHOMES • HOLIDAY HOMES - MADE IN BRITAIN BY SWIFT