

# CHALLENGER



### 2 | CMALLENGER



#### **CHALLENGER**

A full makeover takes Challenger to a whole new level and makes it an irresistible choice for 2023! Its new on-trend lighter interior creates a welcoming feeling of space and a host of external upgrades makes it an even better value for money choice.

#### **CHALLENGER GRANDE**

Delivering all the loved Challenger features, the newly renamed 8-ft wide Challenger Grande range brings valuable space, making it ideal for families. From the wider beds and greater storage to the fully equipped kitchen and newly designed washroom. Select from four four-berth models or the new 670 sixberth due to launch in the latter part of the season, with rear French bed and bunk bed.

## CONTENTS

**PG04** HOME FROM HOME

**PG06** PRACTICALITY

**PG08** STYLEAND COMFORT

**PG10** CHALLENGER LOOKS

**PG12** FABRIC OPTIONS

**PG14** CHALLENGER SE

**PG16** SMART CONSTRUCTION

### HOME FROM HOME



#### CLICK HERE FOR A FULL FEATURE LIST

www.swiftgroup.co.uk/challenger









#### **CHALLENGER COMFORT**

Step inside Challenger and Challenger Grande to enjoy a **NEW** sumptuous, airy interior. Combining style with function for getaways that are as relaxing as they are practical, Challenger has so much to offer.

- **01. NEW** Galloway soft furnishing scheme with **NEW** lighter Sangallo Elm woodgrain
- **02.** Beech slat seat and bed bases with sprung hinged tops and ample storage
- **03.** Useful front chest featuring a soft close drawer, concealed drawer and slide-out extending top
- **04.** Swift AirWave cushioning for greater seating and sleeping comfort
- **05. NEW** wider panoramic front sunroof with integrated curved blind system, recessed lighting and speakers
- **06.** Luxury curtains to front windows complemented by **NEW** stylish wall pads (except washroom and bunk bed areas model specific)









#### **CHALLENGER PRACTICALITY**

- **01. NEW** soft close drawers
- 02. Dometic (Series 10) 98 litre undercounter fridge or 133 litre tall slimline fridge with removable freezer compartment
- 03. NEW flatbed ventilated microwave oven with digital controls Thetford thermostatic oven and grill with electric hotplate and three gas
- **04.** Foldaway kitchen worktop extension for added workspace flexibility\*
- **05.** Adjustable under locker LED spotlights with USB points
- \*Model specific

## STYLE & COMFORT







#### CHALLENGER STYLE AND SUBSTANCE

- O1. Exclusive Duvalay Duvalite Gravity Luxe mattress offering superior comfort and firm support (model specific)
- **02. NEW** contemporary handleless furniture creating a feeling of space
- **03. NEW** redesigned washroom incorporating shower console and durable shower tray (layout specific)
- **04.** Washroom and areas under beds and seats warmed by Alde perimeter radiators
- **05.** Ecocamel Jetstorm shower head for a powerful shower that uses less water
- **06.** Alde radiator central and water heating with LCD touchscreen control

### 10 | CHALLENGERSE





#### **CHALLENGER SE PACKAGE**

The enhanced SE specification includes the following features in addition to the standard Challenger and Challenger Grande specification:

- **01.** Side lift jack and brackets
- **02.** Heavy duty corner steadies
- 03. Wheel lock(s)
- **04.** External TV point
- **05.** External cold water shower point
- 06. Double sided luggage door to access rear island fixed bed (560L & 650L)
- **07.** Truma waterline
- **08.** Rain guards (single & twin axles)
- **09.** ATC trailer control
- 10. Washroom additional towel ring
- **11.** Washroom shower hanging rail (model specific)
- 12. Omnivent in kitchen area
- 13. 2nd TV point (model specific)
- 14. Onboard water tank (twin axles only)
- **15.** Mirrored wardrobe doors (model specific)

### Challengers













### 12 | CHALLENGER LOOKS







#### CHALLENGER

7'6" WIDE

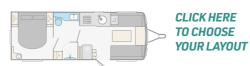


swiftgroup.co.uk/challenger/technical





8'0" WIDE



swiftgroup.co.uk/challengergrande/technical



- **01.** Panoramic front sunroof and triple flush fitting front window design
- **02.** Streamlined aerodynamic profile with **NEW** striking exterior graphics
- **03.** Stabiliser and shock absorbers for safer, smoother towing
- **04.** Fixing bars for optional Thule rear mounted cycle rack
- **05.** Ample LED exterior lighting, including high-level marker, for better visibility

- **06.** Hail-resistant exterior GRP roof with **NEW** 100W streamlined, lightweight solar panel
- **07. NEW** fully moulded, sweeping front GRP panel
- 08. Carbon effect easy access gas locker door with single lever three-point locking
- **09. NEW** half diamond cut Edge alloy wheels

### 14 FABRIC OPTIONS



#### **CHALLENGER FABRIC OPTIONS**

Within the Challenger range there are two fabric options available; the **NEW** Galloway scheme that comes as standard or the optional Zinc soft furnishing scheme (based on Conqueror - see below).

Please ask your dealer for full details.



#### SEATING CUS

#### **GALLOWAY**



#### **CUSHION**

#### GALLOWAY





#### **CURTAINS**





#### WALLBOARD






HEADBOARD


ZINC\*



ZINC\*







ZINC\*



\*Optional

### 16 | SMART CONSTRUCTION









SMART is the basis of our intelligent construction system, used across our entire touring caravan range. Strong, Modern, Aerodynamic, Resilient and Tested, you can be assured your Swift caravan is a high quality engineered product.



#### STRONG

The Strong timberless body frame uses PURe, a tough, hard polyurethane based product that is totally impervious to water and has been proven through use.



#### MODERN

The SMART construction
system uses Modern
materials, and has been
developed to ensure the
exterior profiles maintain
the Modern, desirable
looks our caravans are
renowned for.



#### **AERODYNAMIC**

We continue to lead the All fixings are made into way in Aerodynamics the PURe material to a using Computational pre-defined depth. PURe Fluid Dynamics to help is totally impervious to shape the bodyshell for water and has no veins. better fuel consumption This means there is and safer towing. no passage for water from the outer skin, making the caravan



RESILIENT

highly Resilient against

#### TESTED

Extensive safety Testing at the Millbrook track, plus cold chamber Testing down to minus 15°C and beyond, puts prototypes through conditions most products will never have to experience in a lifetime; all part of the Swift ethos to deliver the best products to you.

### HAIL RESISTANT GRP ROOF

Woven GRP outer surface provides greater durability from the elements.

#### **GRP SIDEWALLS**

Balanced panel side walls with GRP outer and inner skins. GRP is more impact resistant than aluminium and can be easily repaired, ensuring long lasting good looks and helping protect your investment for the future.

### FLOOR CONSTRUCTION

'Sandwich' floor construction with ply upper, high rigidity Styrofoam core and GRP outer skin to provide greater durability from the elements.







# CHALLENGER



VIEW & DOWNLOAD YOUR COMPLETE RANGE OF SWIFT BROCHURES HERE:

swiftgroup.co.uk/buy/brochures/



FIND YOUR NEAREST DEALER HERE:

swiftgroup.co.uk/find-a-dealer/

#### DISCLAIMER

This brochure does not constitute an offer by Swift Group Limited (Swift). Swift reserves the right to alter specifications and prices at any time as materials and conditions demand. Distributors and dealers sell Swift products on their own account and not as agents of Swift. Accordingly, they have no authority to bind Swift or to make any representation or undertaking whatsoever on behalf of Swift. All props are for photographic purposes only and are not included in the specification.

Models shown may be fitted with optional extras. Issued September 2022.



LOVE LIFE LOVE SWIFT