

Caravan Range 2019

STYLISH | PRACTICAL | MODERN









Choose from 4 standard-width and 3 8ft-wide Compass Casita models...

capiro

Choose from 4 refined Compass Capiro models...



Choose from 2 single-axle and 2 twin-axle Compass Camino models...

Introducing the inspirational all-new 2019 Season Compass Caravan range

The Compass Casita range is fresh, exciting and delivers unbeatable value for money. Our 'Little House' truly is a home-from-home, with every luxury included whilst maintaining its lightweight advantage.

The Compass Capiro range from Compass is stylish and sophisticated, with infinite appeal. This luxurious yet lightweight range of touring caravans boasts Alde's central heating system and seriously good specification - yet every model weighs less than 1500kgs MTPLM!

The award-winning **Compass Camino** boasts head-turning looks and exciting specification. From the slick, sporty exterior to the opulent interior - no other caravan looks or feels like the Compass Camino.



casita

| Overview | 04 |
|---------------------------------|----|
| Design Options and Key Features | 06 |
| Technology | 08 |
| Layout Options | 10 |

capiro

| erview | 14 |
|--------------------------------|----|
| esign Options and Key Features | 16 |
| chnology | 18 |
| yout Options | 20 |

camino

SoLiD Construction ..

| Overview | |
|-----------------------------------|--|
| Design Options and Key Features24 | |
| Technology26 | |
| Layout Options | |
| | |
| HUB30 | |









Practically Perfect

The Casita range is fresh, exciting and delivers unbeatable value for money. The Casita features innovative and practical specification, style and unrivalled craftsmanship - all at an affordable price.

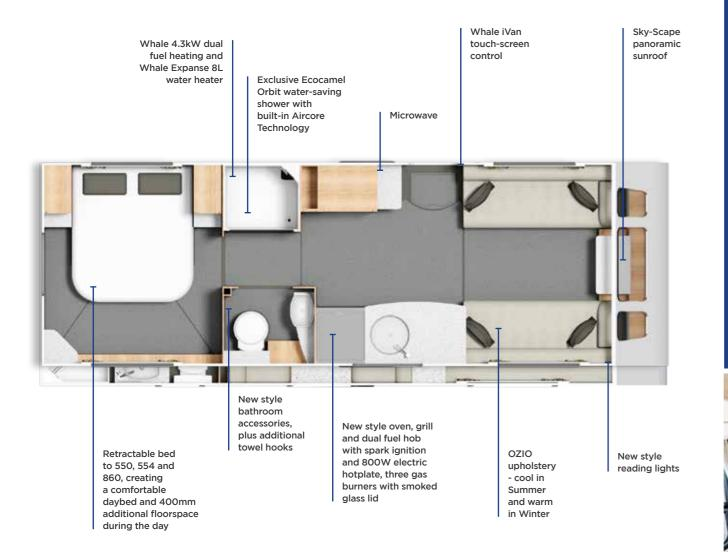
Compass

Casita 866

M. M. M. March



DESIGN FEATURES



DESIGN OPTIONS

Change the look and feel of your Casita with a choice of interior soft furnishings.

The Daytona upholstery is standard with Casita and is supplied with 4x co-ordinating scatter and 2x armrest cushions.



Standard fabric: Daytona



Casita standard fabric is Aquaclean® simply wipes clean with water.




Optional fabric: Miramar has Safefront® and PetFriendly® technology.



Alternative fabric available, please refer to price list.







KEY FEATURES

- Range includes standard-width and 8ft-wide layouts
- AL-KO Chassis with AKS 3004 stabiliser and ATC
- Strong-Lite Aluminium one-piece sides up to 40% stronger and 30% lighter
- Stone-chip resistant front panel
- Balanced wheels
- Spare wheel and underslung carrier
- Sky-Scape panoramic sunroof
- Whale® 4.3kW dual fuel heating runs on gas, electric or both
- Whale® Expanse dual fuel 8L underslung water heater

- Whale® iVan® touch screen control
- Grade III Thermal Insulation for year-round use
- Aquaclean upholstery simply wipes clean with water
- OZIO Upholstery cool in Summer, warm in Winter
- Dual fuel hob
- Microwave
- Retractable bed creating 40cm extra floorspace in daytime mode (550, 554 and 860 models)
- Craftsman-built cabinetry with positive locking

NEW FOR 2019 SEASON

- Exterior Graphics
- Contemporary interior design and luxurious 'Daytona' upholstery
- Adjustable, individually switched Chrome LED reading lights to front lounge
- New style switches and sockets

- New style locker door handles
- New style bathroom accessories and extra towel hooks
- New style oven and grill
- Ecocamel Orbit water-saving shower

TECHNOLOGY

The Whale heating in the Casita range is underslung - creating even more storage space within the caravan.

Super-efficient and easy to use, it warms even the largest models in no time. Using both gas and electric, you'll be enjoying a hot shower in just 10 minutes!

Other practical technology includes OZIO upholstery for optimum comfort, wipe-clean Aquaclean® fabric and mattresses with new Argentum® properties.

Technology Features:

- 1. Whale® 4.3kW dual-fuel heating runs on gas, electric or both
- 2. Whale® Expanse dual-fuel 8L underslung water heater
- 3. Whale® iVan touch-screen control
- Highflow submersible pump with Whale IC intelligent controller and inline filter - turns the pump off when the water runs out
- Revolutionary 'Strong-Lite' high-strength Aluminium one-piece sides. Up to 40% stronger and 30% lighter
- **6.** Balanced wheels for even wear and better fuel consumption
- 7. 100% LED interior lighting, saving up to 80% battery consumption




backed by 10 YEAR water ingress a body integrity warranty

















LAYOUT OPTIONS

Choose from 7 exceptional Casita models all available from your nearest approved Compass Caravan Retailer



Find your perfect caravan and get the best deal at **elddis.co.uk**



ពុំពុំ







462

SINGLE AXLE 2 BERTH

A deceptively spacious 2-berth model. Lightweight and easy-to-tow, yet tardis-like inside!

The roomy lounge converts into a large double bed, with a fully equipped side-bathroom and a well-equipped, beautifully-lit kitchen and dresser spanning the rear of this nifty model.



550 SINGLE AXLE 4 BERTH

ពុំពុំពុំពុំ

The Casita 550 is a great lightweight island bed single-axle model.

This model features a separate bathroom and shower cubicle amidships, which can be sectioned off to create en-suite facilities.



554

SINGLE AXLE 4 BERTH

<u> የ</u>የየ

The Casita 554 is a single-axle layout with retractable transverse fixed island bed and rear bathroom.

The Casita 554 features a beautifully stylish and spacious end-bathroom/dressing area.



586 NEW

TWIN AXLE 6 BERTH ពុំពុំពុំពុំពុំ

The Casita 586 is a layout which will really appeal to families. The rear of the caravan boasts fixed bunk beds, and the bathroom has been reconfigured for 2019 Season - so it's now just like its 840 and

Opposite the family kitchen you'll find a side dinette which converts to a single bed with lift-up bunk. And up-front the large lounge area converts to a super-size double at night.

866 counterparts!



10 www.elddis.co.uk 11







Casita 840 and 866 feature front lounge plus wraparound dinette



190.1







8ft wide Casita models offer unparalleled space and unique layouts, making the most of the extra space in every way!





ពុំពុំពុំពុំ



840

TWIN AXLE 6 BERTH

The 840 layout features rear 'French' bed and incomparable lounging space, providing an option for couples and families.



860

TWIN AXLE 4 BERTH

The 860 layout features a bright and airy rear bedroom, with transverse, retractable bed - separated from the vast living area by the shower room and vanity - which can be used either as a couple's en-suite or a family bathroom.



TWIN AXLE 6 BERTH

The 866 layout features family-friendly children's zone to rear, complete with bunk 'Pods' and dedicated café-lounge / play area.





Streamlined Sophistication

The Capiro from Compass offers seriously good specification and style in a lightweight, easy-to-tow single-axle package.

Compass

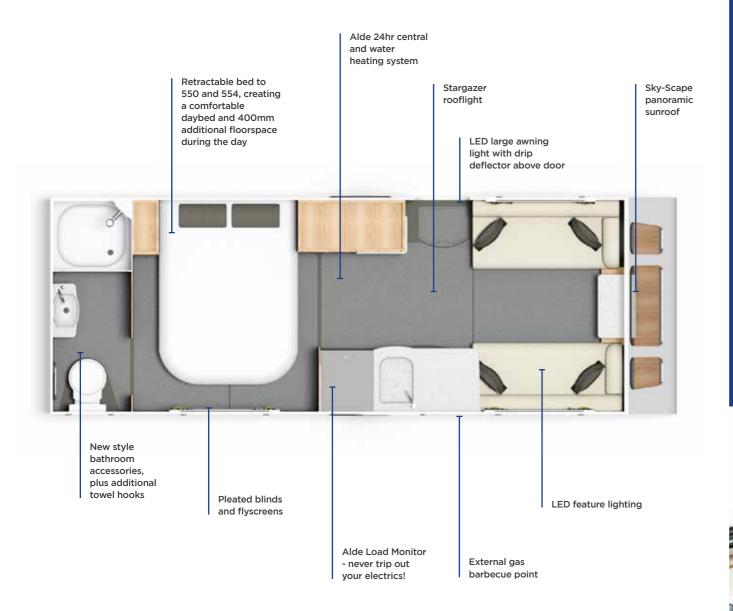
NEW Capiro 550

America



With all this specification, including Alde and AL-KO ATC, you might be surprised that every model weighs less than 1500kgs MTPLM and so can be towed effortlessly by the average family car.

DESIGN FEATURES



DESIGN OPTIONS

Change the look and feel of your Capiro with a choice of interior soft furnishings.

The Hampton upholstery is standard with Capiro and is supplied with 4x co-ordinating scatter and 4x armrest cushions.



Standard fabric: Hampton



Capiro standard fabric is Aquaclean® - simply wipes clean with water.



Optional fabric: Miramar has Safefront® and PetFriendly® technology.





Alternative fabric available, please refer to price list.





- All models are single-axle and under 1500kgs MTPLM
- AL-KO Chassis with AKS 3004 stabiliser and ATC
- Strong-Lite Aluminium one-piece sides up to 40% stronger and 30% lighter
- Stone-chip resistant front panel
- Balanced wheels
- Spare wheel and underslung carrier
- External Gas barbecue point
- Exterior access locker door with 230V socket
- Sky-Scape panoramic sunroof
- Stargazer rooflight
- Alde 24hr central and water heating system
- `Salinas Ash' craftsman-built cabinetry with positive locking

- Alde Load Monitor never trip out your electrics!
- Grade III Thermal Insulation for year-round use
- Aquaclean upholstery wipes clean with water
- OZIO Upholstery cool in Summer, warm in Winter
- Pleated blinds
- Dual fuel hob
- Microwave
- Ecocamel Orbit water-saving shower
- Heated towel rail
- Back-lit bathroom vanity mirror
- Retractable bed creating 40cm extra floorspace in daytime mode (550 and 554 models)

NEW FOR 2019 SEASON

- Illuminated gas locker
- Exterior Graphics
- Contemporary interior design and luxurious 'Hampton' upholstery
- Adjustable, individually switched Chrome LED reading lights

- Concealed lighting under kitchen worktops
- New style switches and sockets
- New style locker door handles
- New style bathroom accessories and extra towel hooks
- New style oven and grill





TECHNOLOGY

The Alde 24hr programmable central heating in the Capiro range ensures the perfect temperature, all year round.

Hot showers are assured, of course, and they go further with the water-saving Ecocamel Orbit shower.

Our mattresses and seating give the ultimate support, whether lounging or sleeping - and Aquaclean fabric keeps your Capiro looking as good as new, as any spills simply wipe clean with water.

Technology Features:

- 1. Improved Alde 24hr multiprogrammable central and water heating system. Runs on gas, electric (up to 3.15kW) or both with new easy-to-use LCD touchscreen control with night-time display setting
- 2. Alde Load Monitor (allows you to programme the max 230V current to prevent you exceeding the site's electrical capacity)
- 3. AL-KO galvanised steel chassis with AL-KO AKS 3004 stabiliser and ATC Trailer Control System for smooth towing performance and exceptional stability. The AL-KO system comes with shock absorbers and receiver for optional AL-KO wheel locks, plus AL-KO Euro overrun device with 2-way
- intelligent controller and inline filter - turns the pump off when



All Capiro caravans are built with fully-bonded SoLiD Construction



the water runs out









Capiro 550

Capiro 462



Capiro 574





LAYOUT OPTIONS

Choose from 4 exceptional Capiro models all available from your nearest approved Compass Caravan Retailer



Find your perfect caravan and get the best deal at **elddis.co.uk**



ពុំពុំ







462

SINGLE AXLE 2 BERTH

A surprisingly spacious 2-berth layout with all the benefits of Capiro specification: Alde heating, Stargazer rooflight and so much more.

The spacious lounge converts into a large double bed, with a well-equipped bathroom and plentiful storage.

The kitchen is beautifully-lit with windows to each side, plus a practical yet stylish dresser unit.



550 SINGLE AXLE 4 BERTH

ពុំពុំពុំពុំ

Always popular, this classic island bed layout continues

With the bathroom located amidships creating an en-suite style room, the Capiro 550 looks and feels luxurious. The island bed retracts in daytime mode and is flanked by wardrobes and windows either side.

in the 2019 Season.



554

SINGLE AXLE 4 BERTH ពុំពុំពុំពុំ

A best-selling layout, the transverse island bed layout benefits from a full-width rear bathroom.

Creating a bright open feel, accentuated by the Sky-Scape panoramic front window and Stargazer rooflight, it's easy to appreciate the 554's appeal!



574

SINGLE AXLE
4 BERTH

ពុំពុំពុំពុំ

With super-comfortable beds at the rear and the central bathroom, this new layout works equally well for couples, families or those who like the option of travelling with friends!

The bathroom can be sectioned-off to create a couple's en-suite or a family bathroom - the best of both worlds!



20 www.elddis.co.uk 21




Innovative and Inspiring

The award-winning Compass Camino boasts head-turning looks and exciting specification. From the slick, sporty exterior to the opulent interior - no other caravan looks or feels like the Compass Camino.

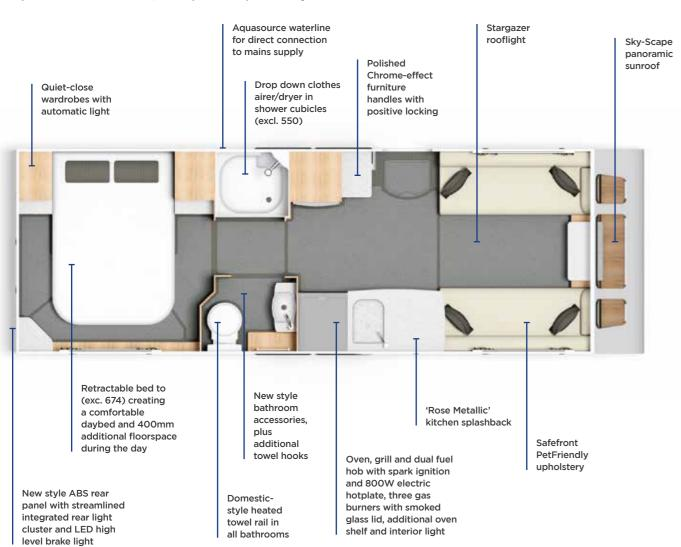






DESIGN FEATURES

The Camino boasts innovation in every detail and offers unique and high level specification as standard, with space and practicality in abundance.



DESIGN OPTIONS

Change the look and feel of your Camino with a choice of interior soft furnishings.

The Miramar upholstery is standard with Camino and is supplied with 4x co-ordinating scatter and 4x armrest cushions.



Standard fabric: Miramar



Camino standard fabric is Aquaclean® - simply wipes clean with water.

Camino fabric

PetFriendly, making

it hypo-allergenic

and snag-proof.

caravanners with


is Safefront

Perfect for

pets in tow!



Standard fabric: Miramar has Safefront® and PetFriendly® technology.



Alternative fabric available, please refer to price list.







KEY FEATURES

- AL-KO Chassis with AKS 3004 stabiliser and ATC
- Strong-Lite Aluminium one-piece sides in 'Champagne Gold'
- Stone-chip resistant front panel and large gas locker
- Aero privacy flush-fit double-glazed side windows with pleated blinds and flyscreen
- Balanced wheels
- AL-KO Diamond Standard wheel lock(s)
- Spare wheel and underslung carrier
- External Gas barbecue point
- Exterior access locker door with 230V socket
- Sky-Scape panoramic sunroof
- Stargazer rooflight
- Alde 24hr central and water heating system
- Alde Load Monitor never trip out your electrics!

- Grade III Thermal Insulation for year-round use
- Aquaclean upholstery wipes clean with water
- Safefront PetFriendly upholstery both hypoallergenic and snag-proof!
- OZIO Upholstery cool in Summer, warm in Winter
- Dual fuel hob
- Microwave
- 40L On-board water tank gives 80L continuous water supply
- Aguasource water line
- Ecocamel Orbit water-saving shower
- Back-lit bathroom vanity mirror
- Retractable bed creating 40cm extra floorspace in daytime mode (excl. 674)
- Craftsman-built cabinetry with positive locking

NEW FOR 2019 SEASON

- Exterior Graphics
- Rear panel
- Improved wheel spats
- Contemporary interior design and luxurious 'Miramar' upholstery
- LED reading lights
- New style switches and sockets

- Fixed drawer handles
- New style bathroom accessories and extra towel hooks
- `Rose Metallic' kitchen splashback
- New style oven and grill
- Clothes dryer in shower cubicle
- Domestic style heated towel rail



TECHNOLOGY

Camino boasts a huge array of specification that is not just stylish - but smart too! Alde programmable central heating - with a handy Load Limiter so you'll never 'trip out', on board water tanks and home-from-home facilities.

The interior design not only looks fabulous, it is also family and pet-friendly, so you can keep your Camino clean, even if they aren't!

Technology Features:

- 1. Improved Alde 24hr multi-programmable central and water heating system. Runs on gas, electric (up to 3.15KW) or both with new easy-to-use LCD touchscreen control with night-time display setting
- 2. Alde Load Monitor (allows you to programme the max 230V current to prevent you exceeding the site's electrical capacity)
- 3. 40L Onboard water tank giving 80L of continuous water supply (using water source auto changeover)
- 4. Aquasource water line

- 5. Highflow submersible pump with intelligent controller and inline filter - turns the pump off when the water runs out
- 6. TRACKER® Thatcham Cat 7 approved tracker (includes first 12 months subscription)
- 7. Balanced wheels for even wear and better fuel consumption



All Camino caravans are built with fully-bonded SoLiD Construction



The Camino's class-leading, craftsman-built cabinetry exudes grandeur, whilst maintaining its competitive lightweight edge.

This is the first and only choice for all serious caravan connoisseurs!

















LAYOUT OPTIONS

Choose from 4 exceptional Camino models all available from your nearest approved Compass Caravan Retailer.



Find your perfect caravan and get the best deal at **elddis.co.uk**









660

TWIN AXLE 4 BERTH

ពុំពុំពុំពុ

The Camino 660 is a twin-axle model with retractable transverse fixed bed at the rear and superbly spacious lounge up-front, separated by luxurious washroom and shower room amidships.

This central area can be closed off from both the bedroom and from the living area, creating a true en-suite layout. A flexible option for couples and families alike.

674 TWIN AXLE 4 BERTH

ពុំពុំពុំពុំ

The Camino 674 boasts a superbly comfortable twin bedroom at the rear with a centrally-located bathroom, which can be used as an en-suite or as a family bathroom.

This flexible layout will appeal to both couples and families - with a bright, airy lounge which will be enjoyed by all!



The Camino 550 is a single-axle model with retractable island fixed bed.

This model features a separate bathroom and shower cubicle amidships, which can be sectioned off to create en-suite facilities.



The Camino 554 is a single-axle model with retractable transverse fixed bed and luxurious end bathroom to the rear.

A popular option for couples and families alike.



28 www.elddis.co.uk www.elddis.co.uk 29
































STRONG LIGHT&DRY

- camino कार्य

The most advanced technology used in touring caravan engineering.

The first and only fully-bonded construction system for touring caravans. SoLiD Construction uses a chemical bonding process which is used in Formula 1, aircraft and marine construction.

THE ADVANTAGES OF





STRONG - SoLiD Construction means our caravans offer industry leading integrity and rigidity.



LIGHT - Fully bonded construction enables lighter vehicles which improves fuel consumption.



DRY - Waterproof joints and 95% fewer exterior screws create an impenetrable water barrier.

► Find out more by visiting www.elddis.co.uk/solid



Compass

OUR SUPPLIERS

Every one of our leisure vehicles proudly carries the NCC approved badge of quality. Elddis, Compass, Xplore and Buccaneer are trademarks of Erwin Hymer Group UK Ltd. Company Registration No. 02433663 England & Wales.

This brochure does not constitute an offer by Erwin Hymer Group UK Ltd. Erwin Hymer Group UK Ltd reserves the right to, and does alter from time to time, technical specifications, prices and model ranges as materials, model improvements and conditions require, and can accept no responsibility for discrepancies between these and subsequent models shown. This brochure is for guidance purposes only. Please be sure to check our full current and technical specifications with your retailer before placing your order. Please note that Approved Retailers are not the agents of Erwin Hymer Group UK Ltd. Accordingly they have no authority to bind Erwin Hymer Group UK Ltd or to make any representation or undertaking whatsoever on behalf of Erwin Hymer Group UK Ltd. Props shown in this brochure are for photographic purposes only and are not included in the specification. Bed covers and additional scatter cushions shown are for demonstration purposes only, similar co-ordinating sets are available to purchase from your Erwin Hymer Group UK Ltd retailer. Elddis, Compass, Xplore and Buccaneer products are covered against water ingress damage for 10 years from the original date of purchase of a new product. This applies to water ingress through any permanently sealed seam joints. If you purchase this vehicle as a used vehicle it may be possible to transfer the unexpired term of the warranty cover (up to a maximum of six years commencing at the original date of purchase from new). Full Terms and Conditions, including service intervals and exclusions can be found on the Elddis website www.elddis.co.uk or by telephoning Erwin Hymer Group UK Ltd Customer Care Team.















































This isn't the end ... it's the beginning of a brand new adventure!

Choose Compass and you join a growing community of caravanning friends.

Join in and share your news, views and tips on one (or all!) of our Social Media channels.

#FunStartsHere.

casita capiro camino

www.elddis.co.uk







