




avanté

Choose from 4 standard-width and 3 8ft-wide Elddis Avante models.



affinity

Choose from 4 single-axle Elddis Affinity models.



crusader

Choose from 2 single-axle and 3 twin-axle Elddis Crusader models.

Introducing the all-new Touring Caravan Range 2021 Season

Whether you opt for the 8ft-wide super-tourers or standard-width **Avanté**, you will appreciate the comprehensive specification, on-trend styling and practical features!

The **Affinity** range is synonymous with sophisticated style and delightful detail. Every Affinity model boasts Alde central heating and copious specification, yet weighs in at less than 1500kgs. Never has so much been wrapped up in such a lightweight package!

Crusaders are caravans for connoisseurs, with class leading specification, craftsman-built cabinetry and a general sense of grandeur. Crusader boasts both beauty and brains, with a wealth of clever practicalities as well as head-turning good looks!



avanté

15	Overview	

6 Key Features

Technology

09 Interior Options

10 Layout Options

affinity

15 Overv

6 Key Features

8 Technology

Interior Options

Layout Options

crusader

23 Overview

24 Key Features

26 Technology

27 Interior Options

Layout Options

Community

SoLiD Construction









Modern. Versatile. Lightweight.



Choose from 4 standard-width and 3 8ft-wide Elddis Avante models.

The multi-award winning Avante is modern and contemporary touring caravan, comprehensively providing everything you need in a lightweight and versatile range, featuring totally unique layouts that you simply won't find anywhere else.

Key Features

- Range includes standard-width and 8ft-wide layouts
- CompleteHeat Whale 4.3kW dual-fuel space saving heating - fast, powerful and efficient, runs on gas and/or electric with quiet nightime setting
- ✓ AL-KO galvanised steel chassis with AL-KO AKS 3004 stabiliser and ATC Trailer Control System for smooth towing performance and exceptional stability. The AL-KO system comes with shock absorbers and receiver for optional AL-KO wheel locks, plus AL-KO Euro over-run device with 2-way assisted handbrake.
- Fixed bed mattresses are lightweight, yet super-supportive with soft-touch Argentum+ antibacterial & anti-allergy technology with Silver
- Domestic style fridge freezer with large storage capacity (single axle 110L, 8ft wide twin axle 155L)
- ✓ 800W microwave, fully ventilated with isolation switch
- ✓ Teleco Teleplus X2/39U directional aerial
- ✓ Pioneer radio compatible with iPhone and Android. Includes USB input. Advanced remote control app (your smartphone becomes the RC) and anti-theft detachable panel. Spotify and Apple music compatible
- ✓ Spare wheel and underslung carrier

- ✓ Exclusive Tardis sports alloy wheels
- ✓ Fully protected mains electric system with up to seven 230V sockets
- Stunning panoramic Sky-Scape sunroof giving natural light to the front dinette.
- Wide front panel and locker, with streamlined styling, inset decals and grab handles. Three opening double glazed windows
- Large gas locker door with dual gas struts and large universal gas bottle storage
- ✓ ABS rear panel with streamlined integrated rear light cluster and LED high level brake light
- ✓ Midi Heki tilting panoramic rooflight with pleated blind and separate fly-screen
- Whale Expanse dual-fuel underslung 8L water heater
- ✓ Highflow submersible pump with Whale IC intelligent controller and inline filter
- Boutique washbowl basin with click-clack plug and swan-neck mixer tap
- √ 'Easy-Slide' Chariot sockets to exterior
- Hypnos mattress upgrade available on all fixed bed layouts

NEW FEATURES

2021 Season

- Thetford K1520 MK2 Black gloss enamelled oven, grill and dual-fuel hob with spark ignition and 800W electric hotplate, three gas burners with smoked glass lid
- ✓ Modern White Chromix splashback
- ✓ New graphics
- ✓ New LED lighting concept throughout
- Durable Taupe Grey worktops
 throughout, including bathroom unit tops
- Removable luxurious loose fit Stainclear carpet Revolution Tweed in Mercury
- Improved corner vanity / dressing table (454, 550 and 860)
- Craftsman-built removable chest of drawers with dove-tailed joints, pull-out table extension, plus additional free standing table with dedicated storage (excl. 454)
- Ashton craftsman built cabinetry with Grid co-ordinating trim, handcrafted dove-tailed drawers, Quiet-Close overhead lockers with positive locking and removable shelves, co-ordinating flush-fit kitchen units with Chrome inset detail
- Contemporary interior design and luxurious Bergamo upholstery















AVANTÉ 454





Smart. Stylish. Sporty.

The Whale heating in the Avante range is underslung - creating even more storage space within the caravan.

Super-efficient and easy to use, it warms even the largest models in no time. Using both gas and electric, you'll be enjoying a hot shower in just 10 minutes!

Other practical technology includes ActivCare upholstery for optimum comfort with wipe-clean fabric inside and super-tough StrongLite aluminium exterior.



All Avanté caravans are built with fully-bonded SoLiD Construction 10 / TEN YEAR WATER INGRESS & BODY INTEGRITY WARRANTY

All Avanté caravans come with 10 Year Water Ingress & Body Integrity Warranty



CompleteHeat

Adaptive and intuitive, the CompleteHeat system by Whale is ultra-powerful, giving instant results.











More Technology Features

- ✓ Whale iVan® touchscreen intuitive control panel easy to use and pre-programme, with at-a-glance status reports
- Highflow submersible pump with Whale IC intelligent controller and inline filter - turns the pump off when the water runs out
- Revolutionary 'StrongLite' high-strength aluminium one-piece sides in Carrara White. Up to 40% stronger and 30% lighter
- Balanced wheels for even wear and better fuel consumption
- ✓ 100% LED interior lighting, saving up to 80% battery consumption
- ✓ All vehicles are individually CRIS registered with a concealed security data chip







INTERIOR OPTIONS

avanté

Pretty. Practical. Protected.

Change the look and feel of your Avante with a choice of interior soft furnishings.

The Bergamo upholstery is standard with the Avante model and is supplied with 4x co-ordinating scatter cushions and 2x armrest cushions as standard.

Alternatively you can opt for fabric schemes from our other Elddis caravan ranges in your Avante. Whichever fabric you choose, you can also opt for wraparound seating in the front lounge. This option allows you to keep the chest of drawers, so you can switch up the layout as you like! (excl. L-shape 454)



ActivCare® Technology

All fabric ranges benefit from ActivCare. Premium quality stain free technology.

STANDARD: BERGAMO FABRIC UPHOLSTERY











Please refer to the full price list for details of all options.

Modern. Lightweight. Versatile.

Choose from 7 exceptional Avante models, all available from your nearest approved Elddis Caravan Retailer.



Detailed **360 Tours** of every model online now **www.elddis.co.uk**



Find your perfect caravan and **Get The Best Deal** at **www.elddis.co.uk**

454



The bright and spacious L-shaped lounge is designed for total relaxation.

Pop up the table and you're all set for dinner or entertaining family and friends.

550



The Avante 550 is a great lightweight island bed single-axle model.

This model features a separate bathroom and shower cubicle amidships, which can be sectioned off to create en-suite facilities.

554



The Avante 554 is a hugely popular single-axle layout with retractable transverse fixed island bed and rear bathroom.

The Avante 554 features a beautifully stylish and spacious end-bathroom / dressing area.


586



The Avante 586 will really appeal to families.

The rear of the caravan boasts fixed bunk beds. Opposite the family kitchen you'll find a side dinette which converts to a single bed with lift-up bunk. And up-front the large lounge area converts to a supersize double at night.

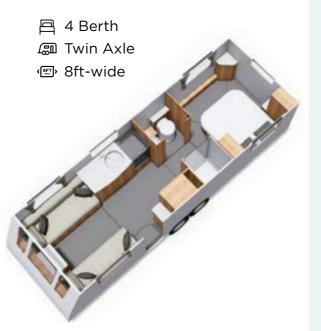
840



The Avante 840 layout is highly versatile and incredibly spacious. The U-shaped dinette converts to a double bed at night and the huge front lounge makes an enormous bed, too.

The rear 'French' double bed completes the hat-trick, whilst a family-sized bathroom and kitchen provide all mod-cons.

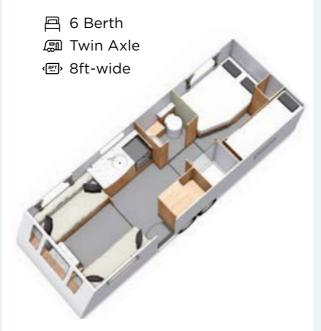
860



The Avante 860 features a bright and airy rear bedroom, with transverse retractable bed.

The bedroom is separated from the vast living area by the shower room and vanity - which can be used either as a couple's en-suite or a family bathroom.

868



The rear of the Avante 868 is dedicated to sleeping soundly with a fixed 'French' double bed and two spacious bunk pods.

The bathroom and separate shower close from both the rear bedroom and front of van - creating en-suite flexibility. The front lounge also transforms into a large double bed.











AVANTÉ 860





Sophisticated. Luxurious. Lightweight.



Choose from 4 single-axle Elddis Affinity models.

The multi-award-winning Affinity is an exciting and unique range of lightweight, luxury touring caravans - all with Alde's central heating system, Sky-Scape panoramic sunroof - yet all weighing in at less than 1500kgs MTPLM!

Key Features

- ✓ Improved Alde 24hr multi-programmable central and water heating system. Now with automotive standard Glycol G13 antifreeze coolant
- ✓ 1400x440 Large Heki Lux Stargazer rooflight incorporating pleated blind and fly-screen
- ✓ Midi Heki in bedroom
- ✓ External gas barbecue point with new 'Easy-Slide' chariot-style socket
- ✓ Teleco Teleplus X2/39U directional aerial
- ✓ External satellite point, 12V outlet with solar panel connectivity, aerial point and 230V external socket
- ✓ Pioneer radio compatible with iPhone and Android. Includes USB input, Advanced Remote Control app (your smartphone becomes the RC) and anti-theft detachable panel. Spotify and Apple music compatible
- ✓ LCD display control panel, monitors battery levels
- ✓ Stunning panoramic Sky-Scape sunroof giving a flood of natural light into the front dinette with pleated night blind
- √ 100% LED interior lighting, saving up to 80% battery consumption
- ✓ Fully protected mains electric system with up to eight 230V sockets
- ✓ Exterior access locker door with 230V socket
- 16 www.elddis.co.uk

✓ Alarm system with PIR (Passive Infra-Red) and leg sensor

- ✓ Wide front panel and locker, with streamlined styling, inset decals and grab handles. Three opening double glazed windows
- ✓ Linear Stainless Steel sink, with flush-fit removable sink cover/chopping board & drainer
- ✓ ABS rear panel with streamlined integrated rear light cluster and LED high level brake light
- ✓ Exclusive Tardis sports alloy wheels
- ✓ Luxurious Cassino Ash craftsman built cabinetry with 24mm class-leading 'Quiet-Close' locker construction and storage, with removable shelves and positive locking, with contrast kitchen units in Tavira
- ✓ Durable Taupe Grey smooth-finish worktops & co-ordinating Taupe Grey bathroom unit tops
- ✓ Quality and craftsmanship in every detail, including traditional dove-tailed drawers throughout
- ✓ Ecocamel Orbit water-saving Halo showerhead with built-in Aircore Technology
- ✓ Boutique washbowl basin with click-clack plug, swan-neck mixer tap
- ✓ Back-lit bathroom vanity mirror
- ✓ Hypnos mattress upgrade available on all fixed bed layouts

2021 Season

- Thetford K1520 MK2 Black gloss oven, grill and dual-fuel hob with spark ignition and 800W electric hotplate, three gas burners with smoked glass lid
- Modern White Chromix splashback
- Craftsman-built removable chest of drawers with dove-tailed joints, pull-out table extension, plus additional free standing table with dedicated storage
- Revolutionary 'StrongLite' high-strength aluminium one-piece sides, now in Carrara White. Up to 40% stronger and 30% lighter
- Retractable bed to 554 and 550, creating a comfortable daybed and 400mm additional floorspace during the day. Improved access when in night-time position (Transverse bed only)
- New graphics
- New LED Lighting concept throughout
- Improved bedroom vanity and storage unit with 2x LED light strips (Specific layouts only)
- Removable luxurious loose fit Stainclear carpet in Panama in Silver Sea







AFFINITY 520









All Affinity caravans are built with fully-bonded SoLiD Construction

Stylish. Sleek. Sophisticated.

The Alde 24hr programmable central heating in the Affinity range ensures the perfect temperature, all year round.

Hot showers are assured, of course, and they go further with the water-saving Ecocamel Orbit shower. Our mattresses and seating give the ultimate support, whether lounging or sleeping and ActivCare fabric keeps your Affinity looking as good as new, as any spills simply wipe clean with water.



All Affinity caravans are built with fully-bonded SoLiD Construction

10 / TEN YEAR WATER INGRESS & BODY INTEGRITY WARRANTY

All Affinity caravans come with 10 Year Water Ingress & Body Integrity Warranty





- ✓ Improved Alde 24hr multi-programmable central and water heating system. Runs on gas, electric (up to 3.15KW) or both with new easy-to-use LCD touchscreen control with night-time display setting. Now with automotive-standard Glycol G13 Antifreeze coolant.
- ✓ Alde Load Monitor (allows you to programme the max 230V current to prevent you exceeding the site's electrical capacity)
- ✓ Grade III Thermal Insulation for year-round use

More Technology Features

- ✓ AL-KO galvanised steel chassis with AL-KO AKS 3004 stabiliser and ATC Trailer Control System for smooth towing performance and exceptional stability. The AL-KO system comes with shock absorbers and receiver for optional AL-KO wheel locks, plus AL-KO Euro overrun device with 2-way assisted handbrake
- ✓ Highflow submersible pump with intelligent controller and inline filer - turns the pump off when the water runs out
- ✓ All vehicles are individually CRIS registered with a concealed security data chip









INTERIOR OPTIONS



Tailored. Comfort. Homely.

Change the look and feel of your Affinity with a choice of interior soft furnishings.


The Venezia upholstery is standard with Affinity and is supplied with 4x co-ordinating scatter cushions and 4x armrest cushions as standard.

Alternatively you can opt for fabric schemes from our other Elddis caravan ranges in your Affinity. Whichever fabric you choose, you can also opt for wraparound seating in the front lounge. This option allows you to keep the chest of drawers, so you can switch up the layout as you like!



ActivCare® Technology

All fabric ranges benefit from ActivCare. Premium quality stain free technology.











Please refer to the full price list for details of all options.

Refined. Luxurious. Lightweight.

Choose from 4 exceptional Affinity models, all available from your nearest approved Elddis Caravan Retailer.



Detailed **360 Tours** of every model online now **www.elddis.co.uk**



Find your perfect caravan and **Get The Best Deal** at **www.elddis.co.uk**

520



Designed for two, the front lounge can be used as two single beds or made up as a super-size double.

Amidships is a beautifully spacious kitchen with sideboard and further storage. The rear boasts one of our most spacious bathroom yet, with separate shower cubicle, dressing room and copious wardrobe and storage space.

550



Always popular, this classic island bed layout continues in the 2021 Season.

With the bathroom located amidships creating an en-suite style room the Affinity 550 looks and feels luxurious. The island bed retracts in daytime mode and is flanked by wardrobes and windows either side.

554



A best-selling layout, this transverse island bed layout benefits from a full-width rear bathroom.

Creating a bright open feel accentuated by the Sky-Scape panoramic front window and Stargazer rooflight, it's easy to appreciate the 554's appeal.

574



With super-comfortable beds at the rear and the central bathroom, this layout works equally well for couples, families or those who like the option of travelling with friends!

The bathroom can be sectioned off to create a couple's en-suite or a family bathroom – the best of both worlds.



© crusader

Innovative. Inspiring. Discerning.



Choose from 2 single-axle and 3 twin-axle Elddis Crusader models.

The Crusader range offers 5* luxury with style and specification to leave the competition standing. Boasting innovation in every detail and offering unique and high level specification as standard, the Crusader is the first and only choice for all serious caravan connoisseurs!

Key Features

- ✓ Aero Privacy flush-fit double-glazed side windows with night ventilation position, pleated blinds and fly-screens
- ✓ 6'5" headroom
- ✓ Improved Alde 24hr multi-programmable central and water heating system. Runs on gas, electric (up to 3.15kW)
- ✓ Multi-speed omnivent (extracts and blows air)
- √ 1400x400 large Heki Lux Stargazer rooflight incorporating pleated blind and fly-screen, with stylish surround and independently switched integrated downlights
- ✓ Midi Heki in bedroom
- ✓ Large domestic style fridge freezer (155L twin axle models and 110L single axle models)
- ✓ Pioneer radio compatible with iPhone and Android. Includes USB input, Advanced Remote Control app (your smart phone becomes the RC) and anti-theft detachable panel. Spotify and Apple music compatible
- External satellite point, 12V outlet with solar panel connectivity, aerial point and 230V external socket
- ✓ External gas barbecue point with new 'Easy-Slide' chariot-style socket
- ✓ Tracker[™] Thatcham Category S7 approved stolen vehicle recovery system (includes first 12 months subscription)

- ✓ Revolutionary 'StrongLite' high-strength aluminium one-piece sides in Champagne. Up to 40% stronger and 30% lighter
- ✓ Teleco Teleplus X2/39U directional aerial
- ✓ AL-KO chassis with AKS 3004 stabiliser. Euro overrun device and ATC Trailer Control System
- √ 40L Onboard water tank giving 80L of continuous water supply (using water source auto changeover)
- ✓ AL-KO Diamond standard secure wheel lock (single axle models include one wheel lock, twin axle models include two wheel locks and an AL-KO side mounted jack)
- ✓ Stunning panoramic Sky-Scape sunroof giving a flood of natural light into the front dinette
- ✓ Improved lighting system throughout
- ✓ Large Silver gas locker door with dual gas struts and large universal gas bottle storage
- ✓ Exclusive Tardis sports alloy wheels with wheel spats
- ✓ Pearlescent feature kitchen splashback
- ✓ Drop down clothes airer/dryer in shower cubicles (excl. Aurora)
- ✓ Back-lit bathroom vanity mirror
- ✓ Ecocamel Orbit water-saving Halo showerhead with built-in Aircore Technology

2021 Season

- Retractable bed creating a comfortable daybed and 400mm additional floorspace during the day. Improved access when in night-time position. (Transverse bed only)
- Thetford K1520 MK2 Black gloss oven, grill and dual fuel hob with spark ignition and 800W electric hotplate
- Craftsman-built removable chest of drawers with dove-tailed joints, pull-out table extension, plus additional free standing table with dedicated storage (excludes L-Shape lounge Borealis).
- Soft close fittings to all drawers and side hung doors
- Contemporary Ashton craftsman built cabinetry with Grid feature and inset Chrome detail with removable shelves and positive locking. Contrasting kitchen units in Metropolis with Grid trim detail
- Improved bedroom vanity and storage unit with 2 x LED light strips (Specific layouts only)
- Siena interior design with ActivCare PetFriendly upholstery with hi-performance, lightweight construction
- Removable luxurious loose fit Stainclear carpet in Panama in Silver Sea











CRUSADER AURORA







24 www.elddis.co.uk

All Crusader caravans are built with fully-bonded SoLiD Construction

Considered. Class-leading. Innovative.

Crusader boasts a huge array of specification that is not just stylish - but smart too! Alde programmable central heating - with a handy Load Limiter so you'll never 'trip out', on board water tanks and home-from-home facilities.

The interior design not only looks fabulous, it is also family and pet-friendly, so you can keep your Crusader clean, even if they aren't!



All Crusader caravans are built with fully-bonded SoLiD Construction



All Crusader caravans come with 10 Year Water Ingress & Body Integrity Warranty



//Alde[®]

- ✓ Improved Alde 24hr multi-programmable central and water heating system. Runs on gas, electric (up to 3.15kW) or both with new easy-to-use LCD touchscreen control with night-time display setting. Now with automotive-standard Glycol G13 antifreeze coolant
- ✓ Alde Load Monitor (allows you to programme the max 230V current to prevent you exceeding the site's electrical capacity)
- ✓ Grade III Thermal Insulation for year-round use

More Technology Features

- ✓ Tracker[™] Thatcham Category S7 approved stolen vehicle recovery system (includes first 12 months subscription)
- ✓ All vehicles are individually CRIS registered with a concealed security data chip
- ✓ LCD display control panel, monitors battery and water levels
- ✓ Aquasource waterline for direct connection to mains supply
- Balanced wheels for even wear and better fuel consumption







INTERIOR OPTIONS

crusader

OPTIONAL: SIENA LEATHER UPHOLSTERY

Sumptuous. Supportive. Stylish.

Change the look and feel of your Crusader with a choice of interior soft furnishings.

The Siena upholstery is standard with Crusader and is supplied with 4x co-ordinating scatter cushions and 4x armrest cushions as standard.

Alternatively, you can opt for fabric schemes from our other Elddis caravan ranges in your Crusader. Whichever fabric you choose, you can also opt for wraparound seating in the front lounge. This option allows you to keep the chest of drawers, so you can switch up the layout as you like!



ActivCare® Technology

All fabric ranges benefit from ActivCare. Premium quality stain free technology.



PetFriendly Technology

Crusader's standard Siena fabric is also designed to be PetFriendly. Fabric has anti-allergen technology and is anti-snag - keeping your Crusader looking its best!

















OPTIONAL: HYPNOS MATTRESS UPGRADE

Please refer to the full price list for details of all options.

Innovative. Inspiring. Discerning.

Choose from 5 exceptional
Crusader models - all available
from your nearest approved
Elddis Caravan Retailer.



Detailed **360 Tours** of every model online now **www.elddis.co.uk**



Find your perfect caravan and Get The Best Deal at www.elddis.co.uk

Aurora



The Crusader Aurora is a single-axle model with retractable island bed.

This model features a separate bathroom and shower cubicle amidships which can be sectioned off to create en-suite facilities or a family bathroom – depending on your needs.

Mistral



The Crusader Mistral is a single-axle model with retractable transverse bed.

It also consists of a luxurious end bathroom to the rear. A popular option for couples and families alike.

Storm



The Crusader Storm is a twin-axle model with retractable transverse bed.

With a luxurious end bathroom to the rear, this model is a superb and spacious option for couples and families alike.


New Borealis



The all-new twin-axle Crusader Borealis boasts a sumptuous L-shaped lounge with dedicated entertainment centre and 32" TV.

The lounge converts to a comfortable double bed at night. At the rear is a bright and spacious double bedroom, with retractable bed. The Borealis is equipped with a split-style washroom configuration, which can be used as an en-suite or family bathroom.

Zephyr



This Crusader Zephyr is a twin-axle model with retractable transverse bed at the rear and superbly spacious lounge up-front.

Separated by luxurious washroom and shower room amidships. This central area can be closed off from both the bedroom and from the living area, creating a true en-suite layout. A flexible option for couples and families alike.

Explore the world. Feel the thrills. Share the joy.

For all the latest Elddis news, views, videos, reviews and holiday inspiration follow us on Social Media:



@Eldd is Compass Buccane er X plore

@elddis_compass_buccaneerxplore





















The most **advanced** technology used in touring **caravan** engineering.



Strong

SoLiD Construction means our caravans offer industry leading integrity and rigidity.



Light

Fully bonded construction enables lighter vehicles which improves fuel consumption.



Dry

Waterproof joints and 95% fewer exterior screws create an impenetrable water barrier.

The first and only fully-bonded construction system for touring caravans. SoLiD Construction uses a chemical bonding process which is used in Formula 1, aircraft and marine construction.

Find out more by visiting www.elddis.co.uk/about







Our Suppliers









































Every one of our leisure vehicles proudly carries the NCC approved badge of quality. Elddis, Compass, Xplore and Buccaneer are trademarks of Erwin Hymer Group UK Ltd. Company Registration No. 02433663 England & Wales.

This brochure does not constitute an offer by Erwin Hymer Group UK Ltd. Erwin Hymer Group UK Ltd reserves the right to, and does alter from time to time, technical specifications, prices and model ranges as materials, model improvements and of purchase from new). Full Terms and Conditions, including service intervals and exclusions can be found on the Elddis website www.elddis.co.uk or by telephoning Erwin Hymer Group UK Ltd Customer Care Team.



This isn't the end... it's the beginning of a brand new adventure!

Choose Elddis and you join a growing community of caravanning friends. Join in and share your news, views and tips on one (or all!) of our Social Media channels.

#FunStartsHere



@_Elddis_



@Eldd is Compass Buccane er X plore



@elddis_compass_buccaneerxplore



