#### avanté affinity crusader





## > WELCOME

...to the all-new Elddis 2018 Season Touring Caravan range

#### avanté & avanté (!!!)



Last season Elddis launched two 8ft-wide models in addition to the standard-width Avanté Range. Hugely popular, Elddis is increasing the choice, adding a further 8ft-wide model - the 860.

The standard width Avanté line-up sees the launch of two exciting new single-axle models: the 462 2-berth and 574 4-berth. Whether you opt for the 8ft-wide super-tourers or standard-width Avanté, you will appreciate the comprehensive specification, on-trend styling and practical features!

Choose from 5 standard-width and 3 8ft-wide Elddis Avanté models...

## affinity



Elddis Affinity continues to be one of the best-selling ranges of all time. Its award-winning formula: luxurious specification in a lightweight, easy-to-tow tourer, continues into 2018 Season.

The Affinity range is synonymous with sophisticated style and delightful detail. Never has so much been wrapped up in such a lightweight package!

Choose from 4 refined Elddis Affinity models...

#### crusader



The flagship range in the Elddis portfolio is Crusader and the 2018 Season line-up is guaranteed to attract admiration - inside and out!

Crusaders are caravans for connoisseurs, with classleading specification, craftsman-built cabinetry and a general sense of grandeur. Crusader boasts both beauty and brains, with a wealth of clever practicalities as well as head-turning good looks!

Choose from 2 single-axle and 3 twin-axle Elddis Crusader models...







> WHAT'S INSIDE



# **Elddis**















## Elddis avanté

The multi-award-winning Elddis Avanté is a modern and contemporary touring caravan, comprehensively providing everything you need in a lightweight and versatile range.

The Elddis Avanté is fresh and exciting, featuring innovative and practical specification, style and unrivalled craftsmanship. The range features totally unique layouts that you simply won't find anywhere else.









#### > DESIGN OPTIONS

#### Change the look and feel of your Elddis Avanté with a choice of interior soft furnishings.

The **Nordic Sky** upholstery is standard with the Elddis Avanté model and is supplied with 4x co-ordinating scatter and 2x armrest cushions. Figaro and Arran are optional.

Please refer to our website for additional options for this range www.elddis.co.uk



#### > KEY FEATURES

- Retractable bed to 550, 554 and 860, creating a comfortable daybed and 400mm additional floor space during the day
- Whale 4.3kW dual-fuel space-saving heating fast, powerful and efficient, runs on gas and/or electric with quiet night-time setting and ducted heating throughout including bathrooms
- 6'5" headroom
- Fixed bed mattresses come with lightweight, but supersupportive OZIO core and new soft-touch Argentum+ anti-bacterial and anti-allergy technology with Silver
- Co-ordinating Aspire Mk2 oven, grill and dual-fuel hob with spark ignition and 800W electric hotplate, three gas burners with smoked glass lid, plus built-in microwave
- Domestic style fridge freezer with 110L large storage capacity (155L large fridge freezer - Avanté 840, 860 and 866)

- · Radio tuner with MP3 connectivity, USB input with charging facility and speakers
- AL-KO galvanised steel chassis with AL-KO AKS 3004 stabiliser and ATC Trailer Control System for smooth towing performance and exceptional stability. The AL-KO system comes with shock absorbers and receiver for optional AL-KO wheel locks, plus AL-KO Euro overrun device with 2-way assisted handbrake
- Whale iVan® touchscreen intuitive control panel easy to use and pre-programme, with 'at-a-glance' status reports
- Revolutionary 'Strong-Lite' high-strength Aluminium one-piece sides. Up to 40% stronger and 30% lighter
- Spare wheel and underslung carrier
- 100% LED interior lighting, saving up to 80% battery consumption
- · Balanced wheels for even wear and better fuel consumption

- Panoramic Sky-Scape sunroof with internal LED ambient lighting and pleated night blind
- New-style stonechip-resistant front panel and locker, with streamlined styling, inset decals and grab handles. Three opening double glazed windows. New-style rear panels
- 'Noce Ampere' craftsman-built cabinetry with handcrafted dovetailed drawers, 'Quiet-Close' overhead lockers with positive locking and removable shelves, contrasting two-tone 'Fantasie Mink' flush-fit kitchen units with chrome inset detail
- 'Dark Mink' granite-effect worktops throughout with 'Cashmere' bathroom unit tops
- Whale Expanse dual-fuel underslung 8L water heater
- Highflow submersible pump with Whale IC intelligent controller and inline filter - turns the pump off when the water runs out







OZIO seating and mattresses - ultimate support and comfort

#### > TECHNOLOGY

The Whale heating in the Avanté range is underslung - creating even more storage space within the caravan. Super-efficient and easy to use, it warms even the largest models in no time. Enjoy hot showers on-tap, and more of them - with a faster heat-up time.

Other practical technology includes OZIO upholstery for optimum comfort, wipe-clean Aquaclean® fabric and mattresses with new Argentum® properties.



















#### > LAYOUT OPTIONS



#### **NEW FOR 2018**

A deceptively spacious new 2-berth model. Lightweight and easy-to-tow, yet tardis-like inside!

The roomy lounge converts into a large double bed, with a fully equipped side-bathroom and a well-equipped, beautifully-lit kitchen and dresser spanning the rear of this nifty new model.



#### **NEW FOR 2018**

With sumptuous single beds at the rear and a centrally-located bathroom, this new layout works equally well for couples and families.

The central bathroom can be sectioned-off to create a couple's en-suite or a family bathroom amidships.









virtual tours available to view online



### > 8FT LAYOUT OPTIONS

8ft wide Avanté models offer unparalleled space and unique layouts, making the most of the extra space in every way!

There are three exclusive vans in this range:

Avanté 840 layout features rear 'French' bed and incomparable lounging space, providing an all-new option for couples and families.

Avanté 860 layout features a bright and airy rear bedroom, with transverse, retractable bed - separated from the vast living area by the shower room and vanity - which can be used either as a couple's en-suite or a family bathroom.

Avanté 866 layout features family-friendly children's zone to rear, complete with bunk 'Pods' and dedicated café-lounge / play area.









avanté 840

Twin Axle / 6 Berth

avanté 860 Twin Axle / 4 Berth

avanté 866

Twin Axle / 6 Berth







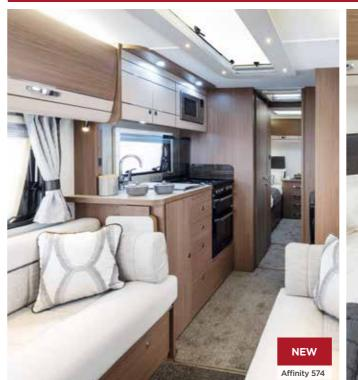


# Elddis affinity

The Affinity range from Elddis is designed to delight the most discerning of caravanners.

The multi-award-winning Affinity is an exciting and totally unique range of lightweight luxury touring caravans – all with Alde's central heating system, Sky-Scape panoramic sunroof – yet all weighing in at less than 1500kgs MTPLM!

Despite its light weight, the Affinity boasts an abundance of features as standard, quality craftsman-built cabinetry and stylish detail inside and out. You can have it all ... at a surprisingly affordable price!









#### > DESIGN OPTIONS

#### Change the look and feel of your Elddis Affinity with a choice of interior furnishings.

The **Figaro** upholstery is standard with the Elddis Affinity model and is supplied with 4x co-ordinating scatter and 4x armrest cushions. Nordic Sky and Arran are optional.

Please refer to our website for additional options for this range www.elddis.co.uk



#### > KEY FEATURES

- Improved Alde 24hr multi-programmable central and water heating system. Runs on gas, electric (up to 3.15kW) or both with new easy-to-use LCD touchscreen control with nighttime display settings
- Retractable bed to 554 and 550, creating a comfortable daybed and 400mm additional floor space during the day
- 1400 x 440 large Heki Lux Stargazer rooflight incorporating pleated blind and flyscreen, with stylish surround and integrated downlights
- Aspire Mk2 oven, grill and dual-fuel hob with spark ignition and 800W electric hotplate, three gas burners with smoked glass lid, additional oven shelf and interior light, plus built-in microwave
- 'Linear' Stainless Steel sink with flush-fit removable sink cover/chopping board and drainer
- External gas barbecue point
- Back-lit bathroom vanity mirror


- External satellite point, 12V outlet with solar panel connectivity, aerial point and 230V external socket
- Radio tuner with MP3 connectivity. USB input with charging facility and speakers
- Illuminated cocktail cabinet with wine bottle and glass holders (\*excl. 574)
- AL-KO galvanised steel chassis with AL-KO AKS 3004 stabiliser and ATC Trailer Control System for smooth towing performance and exceptional stability. The AL-KO system comes with shock absorbers and receiver for optional AL-KO wheel locks, plus AL-KO Euro overrun device with 2-way assisted handbrake
- LCD display control panel, monitors battery levels
- Exterior access locker door with 230V socket
- Alarm system with PIR (Passive Infra-Red) and leg sensor

- Balanced wheels for even wear and better fuel consumption
- Panoramic Sky-Scape sunroof with internal LED ambient lighting and pleated night blind
- New-style stonechip-resistant front panel and locker, with streamlined styling, inset decals and grab handles. Three opening double glazed windows. New-style rear panel
- LED awning light above door
- 'Ladinia' craftsman-built cabinetry with 24mm class-leading 'Quiet-Close' locker construction and storage, with removable shelves and positive locking, with contract kitchen units in 'Canvas'
- Highflow submersible pump with intelligent controller and inline filter - turns the pump off when the water runs out
- Exclusive Ecocamel Orbit water saving Halo shower head with built-in Aircore technology

#### > TECHNOLOGY FEATURES









ffinity kitchens include dual-fuel hob, microwave, oven and grill, plus cocktail cabinet\* and external gas BBQ point

#### > TECHNOLOGY

The Alde 24hr programmable central heating in the Affinity range ensures the perfect temperature, all year round. Hot showers are assured, of course, and they go further with the water-saving Ecocamel shower head.

Our mattresses and seating give the ultimate support, whether lounging or sleeping - and Aquaclean fabric keeps your Affinity looking as good as new, as any spills simply wipe clean with water.



**NEW!** Balanced wheels for even wear and better fuel consumption.









...and so much more!





With Alde 24hr programmable central heating and hot water - plus Ecocamel shower and heated towel rail, Affinity bathrooms provide more than a touch of luxury.





#### > LAYOUT OPTIONS



#### **NEW FOR 2018**

A surprisingly spacious new 2-berth layout with all the benefits of Affinity specification: Alde heating, Stargazer rooflight and so much more.

The spacious lounge converts into a large double bed, with a well-equipped bathroom and plentiful storage. The kitchen is beautifully-lit with windows to each side, plus a practical yet stylish dresser unit.



#### **NEW FOR 2018**

With super-comfortable beds at the rear and the central bathroom, this new layout works equally well for couples, families or those who like the option of travelling with friends!

The bathroom can be sectioned-off to create a couple's en-suite or a family bathroom - the best of both worlds!



#### Single Axle / 4 Berth



#### Always popular, this classic island bed layout continues in the 2018 Season.

With the bathroom located amidships creating an en-suite style room, the Affinity 550 looks and feels luxurious. The island bed retracts in daytime mode and is flanked by wardrobes and windows either side.





A best-selling layout, the transverse island bed layout benefits from a full-width rear bathroom.

Creating a bright open feel, accentuated by the Sky-Scape panoramic front window and Stargazer rooflight, it's easy to appreciate the 554's appeal!



Single Axle / 4 Berth











NEW LOOK! Ch

Champagne Gold with Bronze badging

## Elddis crusader

The Elddis Crusader range offers 5\* luxury with style and specification to leave the competition standing. From the sporty, head-turning exterior to the impressive and lavish interior – no other caravan looks or feels like a Crusader.

The Crusader boasts innovation in every detail and offers unique and high level specification as standard, with space and practicality in abundance. The Crusader's class-leading, craftsman-built cabinetry exudes grandeur, whilst maintaining its competitive lightweight edge.

This is the first and only choice for all serious caravan connoisseurs.









#### > DESIGN OPTIONS

#### Change the look and feel of your Elddis Crusader with a choice of interior furnishings.

The Arran Aquaclean® with Safefront® and Pet Friendly® upholstery in Espresso is standard with the Elddis Crusader model and is supplied with 4x co-ordinating scatter and 4x armrest cushions. Nordic Sky and Figaro are optional.

Please refer to our website for additional options for this range www.elddis.co.uk



Crusader Leather Option available (with Arran accessories)



All fabric options are Aquaclean® simply wipes clean with water.

#### > KEY FEATURES

- Improved Alde 24hr multi-programmable central and water heating system. Runs on gas, electric (up to 3.15kW) or both with new easy-to-use LCD touchscreen control with night-time display setting
- · Aero privacy flush-fit double glazed side windows with night ventilation position, pleated blinds and flyscreens
- Fixed bed mattresses come with lightweight but supersupportive OZIO core and new soft-touch Argentum+ anti-bacterial and anti-allergy technology with Silver
- 1400 x 440 large Heki Lux Stargazer rooflight incorporating pleated blind and flyscreen, with stylish surround and integrated downlights
- Multi-speed omnivent (extracts and blows air)
- Aspire Mk2 oven, grill and dual fuel hob with spark ignition and 800W electric hotplate, three gas burners with smoked glass lid, additional oven shelf and interior light, with built-in microwave
- Back-lit bathroom vanity mirror

- AL-KO Diamond Standard Secure wheel lock (single axle models include one wheel lock, twin axle models include two wheel locks and an AL-KO side mounted lack)
- External satellite point, 12V outlet with solar panel connectivity, aerial point and 230V external socket
- Radio tuner with MP3 connectivity, USB input with charging facility and speakers
- Illuminated cocktail cabinet with wine bottle and glass holders
- AL-KO chassis with AKS 3004 stabiliser, Euro overrun device and ATC Trailer Control System for smooth towing performance and exceptional stability. The AL-KO system comes with shock asborbers and 'Big Feet' heavy duty corner steadies as standard, plus 2-way assisted handbrake
- Revolutionary 'Strong-Lite' high strength Aluminium one-piece sides in 'Champagne Gold'. Up to 40% stronger and 30% lighter
- Alde Load Monitor (allows you to programme the max 230V current to prevent you exceeding the site's electrical capacity)
- LCD display control panel, monitors battery and water levels


- 40L Onboard water tank giving 80L of continuous water supply (using water source auto changeover)
- TRACKER® Thatcham Cat 7 approved tracker (includes first 12 months subscription)
- Balanced wheels for even wear and better fuel consumption
- Panoramic Sky-Scape sunroof incorporating internal feature surround with LED lights and pleated night blind
- Large Silver gas locker door with dual gas struts and large universal gas bottle storage
- 'Noce Ampere' craftsman-built cabinetry with 'Fantasie Mink' feature strip and inset chrome detail, 24mm class-leading locker construction and storage, with removable shelves. positive locking and 'Quiet-Close'. Contrasting kitchen units in 'Soft Sand' with contrast trim detail
- Exclusive Ecocamel Orbit water saving Halo shower head with built-in Aircore technology
- Highflow submersible pump with intelligent controller and inline filter - turns the pump off when the water runs out

#### > TECHNOLOGY FEATURES









#### > TECHNOLOGY

Crusader boasts a huge array of specification that is not just stylish - it's smart too! Alde programmable central heating - with a handy Load Limiter so you never 'trip out', on board water tanks and home-from-home facilities.

The interior design not only looks fabulous, it is also family and pet-friendly, so you can keep your Crusader clean, even if they aren't!



+ NEW! Balanced wheels for even wear and better fuel consumption.











...and so much more!





With Alde 24hr programmable central heating and hot water, a 40L on-board water tank, Ecocame water saving shower and heated towel rail, everything is taken care of in Crusader.





#### > LAYOUT OPTIONS



#### **NEW FOR 2018**

An exciting new twin axle layout, the new Crusader Supercyclone boasts a superbly comfortable twin bedroom at the rear with a centrally-located bathroom, which can be used as an en-suite or as a family bathroom.

This flexible new layout will appeal to both couples and families - with a bright, airy lounge which will be enjoyed by all!


































FOR ALL THE LATEST ELDDIS NEWS, VIEWS, VIDEOS, REVIEWS AND HOLIDAY INSPIRATION











## Working together with world-class suppliers to deliver world-class caravans



































Every one of our leisure vehicles proudly carries the NCC approved badge of quality. Elddis, Compass, Xplore and Buccaneer are trademarks of Erwin Hymer Group UK Ltd. Company Registration No. 02433663 England & Wales. This brochure does not constitute an offer by Erwin Hymer Group UK Ltd. Erwin Hymer Group UK Ltd reserves the right to, and does alter from time to time, technical specifications, prices and model ranges as materials, model improvements and conditions require, and can accept no responsibility for discrepancies between these and subsequent models shown. This brochure is for guidance purposes only. Please be sure to check our full current and technical specifications with your retailer before placing your order. Please note that Approved Retailers are not the agents of Erwin Hymer Group UK Ltd. Accordingly they have no authority to bind Erwin Hymer Group UK Ltd or to make any representation or undertaking whatsoever on behalf of Erwin Hymer Group UK Ltd. Props shown in this brochure are for photographic purposes only and are not included in the specification. Bed covers and additional scatter cushions shown are for demonstration purposes only, similar co-ordinating sets are available to purchase from your Erwin Hymer Group UK Ltd retailer. Elddis, Compass, Xplore and Buccaneer products are covered against water ingress damage for 10 years from the original date of purchase of a new product. This applies to water ingress through any permanently sealed seam joints. If you purchase this vehicle as a used vehicle it may be possible to transfer the unexpired term of the warranty cover (up to a maximum of six years commencing at the original date of purchase from new). Full Terms and Conditions, including service intervals and exclusions can be found on the Elddis website www.elddis.co.uk or by telephoning Erwin Hymer Group UK Ltd Customer Care Team.

# STRONG LIGHT DRY



TECHNOLOGY PARTNERS



The most advanced technology used in touring caravan engineering.

The first and only fully-bonded construction system for touring caravans. SoLiD Construction uses a chemical bonding process which is used in Formula 1, aircraft and marine construction.

#### THE ADVANTAGES OF





STRONG - SoLiD Construction means our caravans offer industry leading integrity and rigidity.



**LIGHT** – Fully bonded construction enables lighter vehicles which improves fuel consumption.



DRY – Waterproof joints and 95% fewer exterior screws create an impenetrable water barrier.



