



There's a Kampa awning for everyone

No one has more experience of lightweight and inflatable awnings than Kampa. The creator of the Kampa range was responsible for the very first lightweight awnings and for many of the designs available in the market today across Europe.

We understand that your awning is an important extension to your caravan and you would like the same quality, design and ease of use that your caravan gives. You want an awning you'd be proud to attach to your caravan and that provides first class accommodation on site, yet remains amongst the easiest of awnings to set up and dismantle whilst being structurally the most secure.

Our newest innovations bring you the very latest enhancements and introduce new models to ensure that Kampa awnings stay ahead of the pack and our bestselling awnings have been further developed to ensure that they offer the best in design, materials and function and that they remain the finest available.

All Kampa lightweight awnings feature sewn in sealing bumper pads to create a seal between awning and caravan; this can be further improved by using the optional rear pole sets and the innovative new Limpet system that attaches the rear of the awning to your caravan. The awnings are made from attractive heavy duty materials - we invite you to 'feel the difference'. All awnings come complete with a draught skirt, fully adjustable pegging points, pegs, instructions and a large compression bag that you can easily pack the awning back into!

2018 sees the introduction of our dynamic Dual-Pitch Roof System across many awnings in our range, giving increased headroom and improved performance. We've also introduced the Ace AIR All-Season, our first inflatable awning designed for longer stays and a real head turner that you won't want to take down and the Rally AIR Pro Grande, a three metre deep awning for those who need more space but with the speed and convenience of Kampa's single point inflation system.



Ace AIR All-Season

A new seasonal pitch awning or for those on extended stays in sunny climes. The ultimate in style and durability.

Page 12



300

Ace AIR Pro

Europe's most sought-after awning now with the Dual Pitch Roof System. Available in 300, 400 and 500 sizes.







Frontier AIR Pro

Our flagship model in its latest format. No other inflatable awning has ever offered this much space and now available in 400 and 300 sizes. SPACE, THE FINAL FRONTIER!

Page 10



Rally AIR Pro Plus

All the great features of our bestselling Rally AIR Pro but with a large built in side extension. Perfect for storage, sleeping, living and as a wet weather entrance. Available in a 390 and a new 260 size.

Page 20



Rally Pro

An incredibly high specification awning. Available in 200, 260, 330 and 390 sizes.

Page 30



Rally AIR Pro

Europe's best-selling inflatable awnings. Now with the latest Dual-Pitch Roof System, there's a size to suit all caravans and needs. Available in 200, 260, 330 and 390 sizes.

Page 22



Rally

The famous Rally in its updated format is now even better value than ever. Available in 200, 260, 330 and 390

Page 32



Classic AIR Expert

For those who hanker after traditional styling but want the ease of the Kampa one-point inflation system. Available in 300 and 380 sizes.

Page 14



Fiesta AIR Pro

Elegant style with the option of a zip on canopy and an annexe on either side, all in our fantastic Pro fabric. Available in 280, 350 and 420 sizes.

Page 24



Sunshine AIR Pro

A simple product made even simpler with the inclusion of our inflatable technology.

Page 33



Pop AIR Pro

Essential extra space for pop-up caravans - the Pop AIR is the first purpose-made inflatable awning. Available to fit the Eriba Touring range but also suits other pop-up caravans.

Page 26



Revo Zip

A speedy roll-out awning with the option to quickly zip on a Privacy Room.

Page 34



Ace Pro

The ultimate in lightweight poled awning design. The Ace is a stylish addition to your caravan and provides loads of fantastic living space. Available in a 400 size.

Page 28



Accessories & Options

Kampa awnings can be customised to suit your own needs. We offer a comprehensive range of optional equipment that can be ordered with your awning.

Page 36



Rally AIR Pro Grande

Building on the success of our famous Rally models but with a huge three metre depth.

Page 18





Kampa AirFrame Awnings

The future in your hands

After years of development and having sold tens of thousands across Europe, Kampa AIR awnings have revolutionised caravanning. Gone are the traditional metal or fibreglass poles, replaced by strong, high pressure inflatable AirFrame poles. No more struggling with the awning frame and trying to find the correct pole, the AirFrame is already attached to the awning for simple, one step set up.

So how does it work?

It's simple - traditional poles have been replaced with an inflatable AirFrame that is always attached to the awning. The individual poles are linked together so that you can pump at just one single point and inflate the entire awning. The rigid AirFrame creates an exceptionally strong awning, probably stronger than a steel frame. It can be inflated using the supplied high volume manual pump or, for the ultimate in ease, with the optional Gale electric pump. A Rally Air 260 can be pumped up in less than 60 seconds using the manual pump.

What's the set up procedure?

It's never been easier, just follow these simple steps:

- 1) Thread the awning onto the awning rail of your caravan. Kampa AIR awnings are lightweight making it much easier than a conventional awning. All Kampa AIR awnings have zip out panels that can be removed to reduce the weight still further.
- 2) Peg down the four corners of the awning.
- 3) Attach the pump to the inflation point and pump until inflated.
- 4) Peg down the intermediate pegging points and guy lines. That's it! The easiest awnings ever.

Other advantages

- As well as being the easiest awnings to set up, they're also the easiest to take down.
- Kampa AIR awnings are lighter than awnings with conventional poles.
- A Rally Air 390 is up to 27% lighter than an equivalent awning which reduces your payload.
- With no metal or fibreglass poles there's nothing to damage your caravan.
 Soft AirPoles rest against your van with no other attachment.
- The AirFrame is always attached you're never going to forget or lose your poles.
- Whilst the AirFrame is very rigid it does flex in the wind, meaning that you'll never break or bend a pole.
- The AIR awnings are made with class leading materials and are produced by skilled craftsmen.







The Kampa AirFrame Advantage

The AirFrame is incredibly durable and under normal conditions will not fail. Each AirPole is made of a strong TPU inflation tube that is zipped into a tough reinforced PE cover. This is then zipped into a heavy duty polyester sleeve in the awning. The inflation tubes are well protected and need no maintenance. Ideal operating pressure is between 9 and 11 psi and the poles are tested to 22 psi, a pressure that is not possible to reach using either the supplied pump or the optional Gale electric pump. This is substantially higher than other inflatable awnings and ensures that Kampa AIR awnings are the strongest and most stable available. They are not affected by extremes of temperature - they have been tested in arctic and tropical climates and are available in Iceland and Australia. Should one of the AirPoles be damaged, each AirPole can be isolated from neighbouring poles using the isolation valves. A repair to the AirPole or replacement can then be made in a matter of minutes. Damage to a single AirPole may not make the awning unusable.

Why buy a Kampa AIR awning?

Since we launched our first AIR awnings in 2013, tens of thousands of caravanners have joined the Kampa revolution and no longer fear setting up their awning. It's not surprising that other brands want to imitate our success. We've seen an influx of "inflatable" product enter the market, often copying our designs. So, what do these new contenders bring to inflatable awning design? The answer is nothing. How have they improved on design and function? The answer is they haven't.

The foremost reason for buying an inflatable awning is easy set up. No awning is quicker or easier than a Kampa AIR. All Kampa AIR awnings inflate from just one external inflation point. That's one inflation point from where the whole awning is inflated including all supporting AirPoles and beams – there are no additional poles to inflate and insert –



the whole awning inflates through the one valve. On other brands each of the poles are separate and need to be pumped up individually. Can you imagine having to inflate up to ten individual poles? Frankly it's quicker and easier to set up one of our conventional poled awnings.

Kampa AIR awnings have quick release deflation valves - there's no need to unscrew the inflation valve and this deflates the whole awning. How long will it take to undo and deflate ten individual poles?

Before purchasing an inflatable awning insist on a full demonstration – from deflated to fully inflated making sure that all poles are pumped up. Then ask for it to be fully deflated!

There are many other reasons to purchase a Kampa AIR awning:

- Kampa are the pioneers and world leaders in inflatable awning technology. We're the market leaders and have extensive knowledge and experience.
- The people behind Kampa awnings have over forty years of continuous expertise in awnings and awning design.
- Kampa AIR awnings have been fully tested. This ensures good design with adequate run-off whilst at the same time ensuring internal clearance for the caravan door. All of our designs spend hours in a rain room ensuring that a Kampa AIR awning will not let you down.
- Kampa has the widest range available. For 2018 we have twenty-five different caravan AIR awnings available
 to suit your requirements and budget.
- Kampa AIR awnings can be customised with a range of optional equipment including different types of carpet, roof linings and our fantastic SabreLink lighting system.



Whilst tested to 22psi, the AirFrame system best functions when inflated to between 9 and 11psi and is suitable for both hot and cold climates as well as extreme changes in temperature.

As the AirFrame system can cope with extreme changes in temperature, Kampa awnings do not use 'pressure relief valves' as these would unnecessarily expel air from the awning, reducing the stability and requiring more air to be added.

The below chart displays how the air pressure in the AirFrame will vary in different temperatures:

AirPole Pressure	Temperature
11.7 psi	40°C / 104°F
10.8 psi	30°C / 86°F
10.0 psi	20°C / 68°F
9.2 psi	10°C / 50°F
8.3 psi	0°C / 32°F
7.5 psi	-10°C / 14°F
6.6 psi	-20°C / -4°F
5.8 psi	-30°C / -22°F
4.9 psi	-40°C / -40°F



An awning inflated to 10.0 psi at 20°C (68°F) will only increase to 11.7 psi at 40°C (104°F), well within the awnings tested maximum air pressure of 22 psi.







Specifications

	Depth (cm)	Flysheet breathable Weathershield™ Four-Season	Flysheet breathable Weathershield™ Expert	Flysheet double coated Weathershield™ Pro	Flysheet coaled Weathershield [™]	Frame – TPU AirFrame with one-point inflation	Frame – Aluminium with adjustable legs	Frame – Steel/aluminium with adjustable legs	Frame – Hybrid Steel/fibreglass/aluminium with adjustable legs	Seams hot air taped	Seams sewn with waterproof thread	Windows – Crystal Clear for a great view out	Flyscreen in side door panels	Large flyscreen in right-hand side window	Large flyscreen in lefthand side window	Zips: Kampa heavy duty no. 10 with weather protection	Mud flaps – internal with pegging eyelets	Seal to caravan – bumper pads with optional rear upright poles or Limpet System	Draught skirt – included to keep draughts out from under the caravan	Zip-out side panels	Zip-out front panels	Roll-to-side front panels	Roll-up centre panel	Roll-up front panels	Skylights in roof	Curtains on all windows	Interior blinds on all windows	External window blinds	AccessoryTrack™ - ready to accept optional equipment	SabreLink™ Ready – easy fitment of SabreLink™ lighting	Mesh Panel Ready – mesh ventilation panels can be fitted	Limpet tm Fix System Ready	Manufactured to BS EN ISO 8936:2017
Frontier AIR Pro	300										PART	•					•													•			
Ace AIR AII-Season	300	•				•					•	•		•		•	Double	•	•	•	•	•							•	•			
Classic AIR Pro	240		•			•					•	•	•			•	•	•	•	•	•	•				•			•	•	•		
Ace AIR Pro	300			•						•	PART	•	•	•		•	•	•	•	•	•	•								•			
Rally AIR Pro Grande	300									•	PART	•	•	•		•	•	•	•	•		•			•	•				•	•		
Rally AIR Pro Plus	250			•						•	PART	•	•	•	•	•	•	•	•	•		•								•	•		
Rally AIR Pro	250			•		•				•	PART	•	•	•		•	•	•	•	•		•			•	•			•	•	•		
Fiesta AIR Pro	275									•	PART	•	•	•		•		•	•	•	•	•					•		•				
Pop AIR Pro	245			•		•				•	PART	•				•	•		•		•	•					•			•			
Ace	300			•						•	PART					•	•																
Rally Pro	250			•				•		•	PART	•	•			•	•	•	•	•		•	390			•				•			
Rally	250									•	PART												390				•						
Sunshine AIR Pro	250			•						•	r Part					•																	
Revo Zip	145-250				M		•				PART						•	•	•														ž

More reasons to buy a Kampa awning



Kampa awnings have upright front wall panels allowing full use of the interior space. The front headroom is exceptional allowing an unobstructed view out. Kampa awnings have a generous depth.



Large, Crystal Clear windows ensure a great view out. All windows come with internal blinds or curtains, on easyslide track for privacy.



Zip-out panels reduce the weight you have to pull through the awning rail (minimum awning



Kampa awnings come in oversized carry bags making them easier to repack.

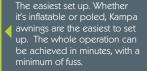
All Kampa awnings come with fixings ready to accept our optional Storm Tie Down system.



Our awnings have strong mudwalls with integral eyelets to keep out draughts.

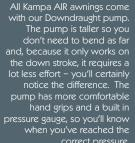


Kampa awnings can be customised with the widest range of optional equipment including organisers, mesh panels and roof linings.





All our caravan awnings come with a skirt to prevent draughts from under the caravan.







Kampa zips are heavy duty and won't let you down.



Our Materials

New and improved materials for 2018

Weathershield™ Four-Season

Tested in the sunniest parts of Australia and the wettest places in Europe to make sure it's able to cope with extended exposure to the elements. The material is breathable and extremely durable.



Weathershield™ EXPERT

Weathershield™ Expert

Our latest Expert materials are used on the new Classic models. The roof and walls are breathable, ensuring a comfortable climate inside the awning with less risk of condensation. The walls have a great textured feel and are extremely waterproof and durable.

Weathershield™ Pro

Our iconic fabric that we use extensively throughout the range has proved itself time and time again. We've made improvements to the UV protection and the coatings to make sure that Weathershield™ Pro continues to be market leading.



Weathershield™

Weathershield™

Durable and extremely weather resistant, this material's been protecting caravanners since 2008. We've improved the coatings to make it even better.











Frontier AIR Pro 400

- space and elegance

The ultimate inflatable awning and our flagship model freshly updated for the 2018 season. If it's space that you require then the Frontier will meet all your requirements as it's one of the largest awnings available. The Frontier 400 is eight metres wide yet it only needs a caravan with a horizontal awning rail of just over four metres. The Frontier 300 is seven metres wide yet it only needs a horizontal rail of just over three metres. The maximum depth of both sizes is an impressive three metres.

As with all Kampa AIR awnings, the Frontier is inflated through a single inflation point and the front panels can be removed to make it easier to thread the awning onto the caravan. Once set up you can revel in the large open inside space with loads of room for furniture and all your other caravanning paraphernalia.

All the centre panels can be zipped down, veranda style, rolled to the side as a doorway or completely removed. You can zip in mesh panels for those hot days when you want to keep the insects out and for 2018 these can remain in situ behind the front panels. Each of the end extensions has its own front door and a window in the rear panel so, if the extension covers your caravan window, you can still see out into the awning. The rear panels also have zipped access for any lockers behind them.



Windows in both rear panels allow a clear view out of the caravan.











Pito ROC		Single	Point The North The North Point The North The North Point The North The	LIMPET	READY		
Model	Code	Width	Depth	Pack Size cm	Weight	Min. Weight	
Frontier AIR Pro 300	CE7171	700 cm	300 cm	95 x 41 x 41	35.5 kg	30.5 kg	
Frontier AIR Pro 400	CE7172	800 cm	300 cm	95 x 47 x 47	41 kg	33.7 kg	
Inner Tent (fits right)	CE7414	190 cm	250 cm	-	1.6 kg	-	
Sun Wing 300	CE7024	-	250 cm	-	2.5 kg	-	
Sun Wing 400	CE7026	-	250 cm	-	3.2 kg	-	


ACE AR 400

- an awning for all seasons

If you want a seasonal pitch awning that is just as easy to set up as our other inflatable awnings then this is the awning for you. The All-Season has been designed to be set up for extended periods of time and every component has been selected to cope with extremes of weather. The Four Season fabric has been tested in the hottest, sunniest parts of Australia to ensure that it's suitable for use in this awning. The All-Season features our latest Dual-Pitch

Roof System and double mud wall to ensure that it will stand up to the worst of the weather.

This awning has all the features of our Ace awnings but also comes with an protective canopy, exterior roll back blinds on all windows, a washable base panel and a storm tie down kit as standard.



Model	Code	Width	Depth	Pack Size cm	Weight	Min. Weight
Ace AIR 400 All-Season	CE7173	400 cm	300 cm	95 x 41 x 41	38 kg	24 kg
All-Season Tall Annexe with Inner Tent	CE7378	180 cm	200 cm		12 kg	



















All windows have external zipped blinds to protect the windows















Suitable for caravans with a rail height of 235 - 250cm









Model	Code	Width	Depth	Pack Size cm	Weight	Min. Weight
Classic AIR 300 Expert	CE7066	300 cm	240 cm	94 x 43 x 43	29 kg	19 kg
Classic AIR 380 Expert	CE7068	380 cm	240 cm	94 x 47 x 47	32 kg	20.4 kg
Classic Tall Annexe	CE7384	180 cm	200 cm	69 x 23 x 23	11 kg	-
Classic Conservatory	CE7382	180 cm	200 cm	69 x 21 x 21	11 kg	-



Classic AIR Expert 380 shown with optional Tall Annexe with inner tent and Continental Cushioned Carpet. Both annexe and conservatory come with a clip-in dividing wall.







Classic AIR Expert 380 shown with optional Conservatory

(15)









Model	Code	Width	Depth	Pack Size cm	Weight	Min. Weight
Ace AIR Pro 300	CE7174	300 cm	300 cm	95 x 34 x 34	21 kg	13.3 kg
Ace AIR Pro 400	CE7175	400 cm	300 cm	95 x 37 x 37	24 kg	14.4 kg
Ace AIR Pro 500	CE7176	500 cm	300 cm	95 x 45 x 45	27 kg	19.4 kg
Pro Tall Annexe	CE7379	180 cm	220 cm	69 x 19 x 19	9.0 kg	-
Pro Conservatory	CE7380	180 cm	220 cm	69 x 23 x 23	9.0 kg	
Pro Standard Annexe	CE7311	180 cm	220 cm	65 x 18 x 18	7.0 kg	-
Sun Wing 300	CE7024	-	250 cm	-	2.5 kg	-
Sun Wing 400	CE7026	-	250 cm	-	3.2 kg	-
Sun Wing 500	CE7028	-	250 cm	-	3.5 kg	-













- more depth, extra space

Our latest addition to the famous Rally stable. The Grande shares all the advantages of our other Rally AIR models, that have made them Europe's favourite inflatable awnings, but with a huge three metre depth. This, along with our Dual-Pitch Roof System that ensures that you can utilise the entire floor area, gives the Rally Grande a remarkable 11.7 square metres of useable space.

The awning is simple to set up and can be extended with one of our inflatable Pro annexes or our new Pro Conservatory.











Suitable for caravans with a rail height of 235 - 250cm









Model	Code	Width	Depth	Pack Size cm	Weight	Min. Weight
Rally AIR 390 Pro Grande	CE7179	390 cm	300 cm	95 x 46 x 46	27 kg	22 kg
Pro Tall Annexe	CE7379	180 cm	200 cm	69 x 23 x 23	9.0 kg	-
Pro Conservatory	CE7380	180 cm	200 cm	69 x 19 x 19	9.0 kg	-
Pro Standard Annexe	CE7311	180 cm	180 cm	65 x 18 x 18	7.0 kg	-



- when you need more room

All the features and functions of our Rally AlR Pro with a bit more space. The side extension is particularly useful - it can be used as a wet weather entrance or somewhere to kick off your shoes. Alternatively, for storage as somewhere to park the bikes or house outdoor furniture or simply for extra living space when you're entertaining. It could also be used for extra sleeping accommodation, with the optional inner tent, when you've got guests. You can choose how you use this versatile space. The awning can be left divided or you can remove the side panel to open it up as one large area. New for 2018 are the large mesh window panels that can be opened in warm weather.

The Plus has all our latest features including the ability to accept mesh front panels and our Limpet System. The extension is inflated at the same time as the rest of the awning through the same inflation point making it as easy to set up as the rest of our awnings. If the extension covers a caravan window you can open a flap on the rear panel to reveal a window, allowing unimpeded access into the awning from the caravan and there's zipped access to any lockers that may be behind the extension. The Rally AIR Plus is available in 390 and a new 260 size and can be ordered in left and right versions (looking at the front of the awning).








L/H





The Rally Plus still allows easy access to side lockers

Suitable for caravans with a rail height of 235 - 250cm



R/H





Model	Code	Width	Depth	Pack Size cm	Weight	Min. Weight
Rally AIR Pro 260 Plus L/H	CE7180	450 cm	250 cm	95 x 43 x 43	27 kg	22 kg
Rally AIR Pro 390 Plus L/H	CE7182	580 cm	250 cm	95 x 47 x 47	33 kg	27.4 kg
Pro Tall Annexe	CE7379	180 cm	200 cm	69 x 23 x 23	9.0 kg	
Pro Conservatory	CE7380	180 cm	200 cm	69 x 19 x 19	9.0 kg	
Pro Standard Annexe	CE7311	180 cm	220 cm	65 x 18 x 18	7.0 kg	-
Pro Plus Inner Tent (fits left)	CE7412	180 cm	180 cm	-	1.6 kg	-
Pro Plus Inner Tent (fits right)	CE7413	180 cm	180 cm	-	1.6 kg	-















Model	Code	Width	Depth	Pack Size cm	Weight	Min. Weight
Rally AIR Pro 200	CE7184	200 cm	250 cm	95 x 32 x 32	15.9 kg	11.8 kg
Rally AIR Pro 260	CE7185	260 cm	250 cm	95 x 35 x 35	18.3 kg	15.5 kg
Rally AIR Pro 330	CE7186	330 cm	250 cm	95 x 36 x 36	19.6 kg	17.7 kg
Rally AIR Pro 390	CE7187	390 cm	250 cm	95 x 39 x 39	23.3 kg	18.6 kg
Pro Tall Annexe	CE7379	180 cm	200 cm	69 x 23 x 23	9.0 kg	-
Pro Conservatory	CE7380	180 cm	200 cm	69 x 19 x 19	9.0 kg	-
Pro Standard Annexe	CE7311	180 cm	180 cm	65 x 18 x 18	7.0 kg	-





Suitable for caravans with a rail height of 235 - 250cm













Kampa PRO FIESTA AIR

- the most versatile inflatable awning

If you're looking for an awning that will adapt with your needs, then look no further than the Fiesta AIR Pro. This stunning looking awning not only offers flexibility on the way the front and side panels are used but can also be fitted with exciting options such as the front sun canopy and an annexe. As its name suggests, the Fiesta AIR Pro uses our exclusive Weathershield™ Pro material in combination with our patented inflation system to make one of the most desirable awnings on the market - the Fiesta AIR Pro is one of our bestselling awnings. Available in a range of useful sizes - 280, 350 and 420, there's bound to be a model that suits your needs and caravan.

Both the front and side panels can be completely zipped out and the side panels can be replaced with the optional annexe. As with all Kampa awnings, set up is very simple and exceptionally quick, as the Fiesta features the same one-point inflation system as the rest of our inflatable awnings. Both side panels are interchangeable, and one has a large mesh ventilation panel. The optional canopy simply zips onto the front of the awning and is supported with strong aluminium poles. There is a canopy to suit each size.



Fiesta AIR Pro 350 with optional Storm Tie Down kit



Model	Code	at Base	with Wings	Depth	Pack Size cm	Weight
Fiesta AIR Pro 280	CE7048	280 cm	40 + 238 + 40	275 cm	75 x 37 x 37	15.9 kg
Fiesta AIR Pro 350	CE7050	350 cm	40 + 295 + 40	275 cm	80 x 39 x 39	18.3 kg
Fiesta AIR Pro 420	CE7052	420 cm	40 + 365 + 40	275 cm	80 x 41 x 39	19.6 kg
Fiesta AIR Pro Annexe	CE7301	210cm	-	150 cm	65 x 19 x 19	6.8 kg
Fiesta AIR Pro 280 Canopy	CE7303					
Fiesta AIR Pro 350 Canopy	CE7305					
Fiesta AIR Pro 420 Canopy	CE7307					





























Height adjustable pegging to suit different model years.







Sabre LINK READY

Model	Code	To Fit	Width		Pack Size cm	
Pop 260 AIR Pro	CE7072	Eriba Puck	260 cm	245 cm	79 x 28 x 28	15 kg
Pop 290 AIR Pro	CE7074	Eriba Familia	290 cm	245 cm	79 x 29 x 29	17 kg
Pop 340 AIR Pro	CE7076	Eriba Triton	340 cm	245 cm	84 x 29 x 29	18 kg
Pop 365 AIR Pro	CE7078	Eriba Troll	365 cm	245 cm	84 x 30 x 30	19 kg





Why buy a framed Kampa awning?

Although they are becoming increasingly popular, understand that not everyone wants an inflatable awning. Kampa pioneered premium quality poled awnings and they quickly became the bestselling awnings of their type.

There's a Kampa poled awning to suit most budgets from the original Rally through to the Ace - would you really want anything less on your caravan? No other lightweight awnings are so advanced in their design and quality or as easy to set up as a Kampa.

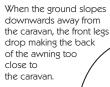
These conventionally framed awnings are unique in offering adjustable front legs, these are absolutely essential to ensure a good fit between your awning and caravan. The diagram explains why your awning should have adjustable legs.



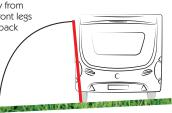
Awning without adjustable legs

When the ground slopes upwards away from the caravan, the front legs are pushed upwards pulling the back of the awning away from the caravan.





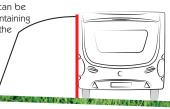




The advantage of adjustable legs on the Rally

When the ground slopes upwards away from the caravan, the legs can be made shorter maintaining a close fit against the caravan.





When the ground slopes downwards away from the caravan, the legs can be made longer maintaining a close fit against the caravan.







- a new twist

As well as inflatable technology, Kampa are at the forefront of conventional awning design. The Ace showcases all that's best in lightweight awning design and function. The Ace, like all Rally awnings, is easy to set up - it is no more difficult than our smaller models. The awning is 400 cm wide and a very generous 300 cm deep - big enough for an extended holiday and an ideal replacement for a full awning. All five panels can be zipped out and an optional annexe can be zipped into either side.

The view out is amazing, through the skylights in the roof and the large panoramic windows. Unusually, for a lightweight awning, the Ace comes with conventional curtains that gives an impression of sheer elegance. The Ace is designed to accept all our latest options including a roof lining and the accessories that attach to the fitted AccessoryTrack™. To keep the payload down the frame is manufactured in aluminium.

Available in 400 size



Suitable for caravans between the height of 235 - 250cm







Model				Pack Size cm	
Ace 400	CE740465	400 cm	300 cm	100 x 45 x 32	24.6 kg
Rally Pro/Ace Annexe	CE740515	160 cm	220 cm	65 x 19 x 19	6.8 kg



Kampa PRO RALLY

- for the most discerning

For the discerning caravanner who demands the finest lightweight awnings we have combined the superlative features of classic and lightweight awnings to produce a hybrid that gives you the best of both worlds. The awning is produced in extra high quality Weathershield™ Pro material that looks and feels like traditional material but has all the benefits of modern technology.

The Rally Pro remains exceptionally easy to set up using steel poles throughout for extra strength and retains the unique adjustable front legs to ensure a perfect pitch every time. We've made improvements to the latest models to ensure that the Rally Pro remains the best lightweight awning available and the Rally Pro is available in a striking Grey/ Charcoal colour combination.

The look is complemented by the curtains, for both the front and side windows, that slide on easy run track. There's a Rally Pro to suit all caravans and purposes, whether it's the 200 for a quick weekend away or a 390 for an extended holiday. Whichever size you choose you can be sure that it's quick and easy to set up.

The zip out side panels offer even more flexibility and also allows an optional annexe to be zipped into either side - or both sides. The annexe is also simple to set up and comes complete with an inner tent. It makes excellent additional accommodation or can be used as extra storage.

The Rally Pro can be customised with our range of optional equipment which includes the organiser and hanging rail that can be attached to our AccessoryTrack™ fitted to all Rally Pro awnings.

Available in 200, 260, 330 and 390 sizes















Model	Code	Width	Depth	Pack Size cm	Weight
Rally Pro 200	CE740503	200 cm	250 cm	75 x 31 x 31	15.8 kg
Rally Pro 260	CE740505	260 cm	250 cm	80 x 31 x 31	21.6 kg
Rally Pro 330	CE740507	330 cm	250 cm	85 x 31 x 31	23.5 kg
Rally Pro 390	CE740509	390cm	250 cm	80 x 33 x 33	24.9 kg
Rally Pro/ Ace Annexe	CE740515	160 cm	220 cm	65 x 19 x 19	6.8 kg

Suitable for caravans between the height of 235 - 250cm



Kampa[®] RALLY

- the original and still the best

The awning that started it all and spawned all other Kampa awnings. Its DNA can be seen throughout the range. This is the latest format, available in four very useful sizes. The compact 200, so useful for weekend and overnight stays but still large enough for a table and a couple of chairs. The 260 can fulfil the needs of the weekend or touring caravanner but could equally suffice for longer holidays. The 330 with its large panoramic windows that is no more difficult to set up than its smaller siblings. And the full size 390 that can house a family and can be used as a replacement for the traditional awning without the hassle. Whatever the size, they're all incredibly quick and easy to set up with the majority of the work done from the outside of the awning. As with all Kampa awnings, the Rally is made from premium materials that will not let you down and looks great on your caravan. It's as quick to dismantle and packs down into an oversized carry bag with compression straps.

Available in 200, 260, 330 and 390 sizes





				Pack Size cm	_
				75 x 27 x 27	
				80 x 29 x 29	
Rally 330	CE740497	330 cm	250 cm	85 x 30 x 30	20.5 kg
Rally 390	CE740318	390cm	250 cm	80 x 32 x 32	23.6 kg









SUNSHINE AR

- here comes the sun...

A simple product made even simpler and safer with the inclusion of our inflatable technology. Sunshades are notorious for catching the wind and, in the worst case scenario metal frames can damage the caravan. There's no such problems with the Kampa Sunshine, the soft poles inflate in seconds and will never damage the caravan. After the quick set up the sunshade gives a generous sheltered area in which to relax.



Model	Code	Width	Depth	Pack Size cm	Weight
Sunshine AIR Pro	CE7196	400 cm	250 cm	95 x 15 x 15	12 kg





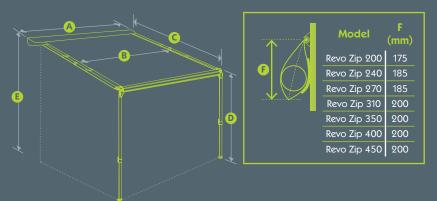






- roll-out in style...

The Revo Zip offers an alternative solution to our other caravan awnings. The Revo Zip can be left permanently attached to your caravan or motorhome, freeing up storage space and speeding up set up. Once fitted, just open the bag zip, roll the awning out and deploy the two front legs and the two rafters – it's as simple as that. Take down is just as quick. If you're looking for more than just shade, the Revo Zip can be quickly fitted with a Privacy Room that provides comfortable accommodation away from the elements.

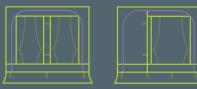


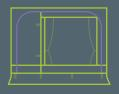
Code	Model	A (cm)	B (cm)	C (cm)	D (cm)	E (cm)	Weight
CE6001	Revo Zip 200	200	180	145	150	180 - 230	7.3 kg
CE6003	Revo Zip 240	240	220	185	190	230 - 250	8.9 kg
CE6005	Revo Zip 270	270	250	215	200	240 - 280	10.2 kg
CE6007	Revo Zip 310	310	290	250	200	240 - 280	11.4 kg
CE6009	Revo Zip 350	350	330	250	200	240 - 280	12.9 kg
CE6011	Revo Zip 400	400	380	250	200	240 - 280	14.1 kg
CE6013	Revo Zip 450	450	430	250	200	240 - 280	15.9 kg
CE6015	Support Rafter	-	-	-	-	-	1.2 kg

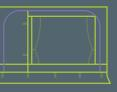


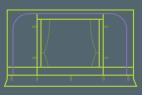


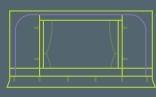












cm (W) Code: CE6051 270cm (W) Code: CE6053 310cm (W) Code: CE60

50cm (W) Code: 6057 400

cm (W) Code: CE6059 450cm (W) Cod

Key Features

- Side walls simply zip to the Revo roof
- Front wall slides into channel on the Revo front rail and zips to the side walls
- Side walls can be attached to the vehicle side using the Limpet™ Fix System or by using rear upright poles
- Height of side walls can be varied to suit different height vehicles with a rail height of between 240 -270 cm
- Complete with curtains on easy-slide track
- Zip-out side and front panels
- Side doors with mesh panels behind

Optional Equipment

- Limpet™ Fix Kit
- Rear upright pole set steel or aluminium
- Draught skirt
- Wheel arch cover (single or double)

Specification

- Walls: 210D Weathershield™ F/R UV 3000mm HH
- Windows: Crystal Clear
- Mudwall: 390 g/m² coated polyester
- Complete with pegs, instructions and oversized carry bag





Customise your awning





Standard Annexe

Useful for extra guests, grandchildren or for storage. Complete with inner tent.

	Classic AIR	 Fiesta AIR	Rally AIR	Pop AIR	Ace	Rally Pro	Rally







Conservatory Annexe

Perfect for those days when it's too chilly to sit outside.

Available to fit

Frontier AIR	Classic AIR	Ace AIR	Fiesta AIR	Rally AIR	Pop AIR	Ace	Rally Pro	Rally



Canopy/Sun Wing

Provides a large shaded area for comfortable outdoor living.

Frontier AIR	Classic AIR	Ace AIR	Fiesta AIR	Rally AIR	Pop AIR	Ace	Rally Pro	Rally





Roof Lining

A fantastic accessory available for most of our range. Simply clips in - insulates the roof making the awning cooler in hot weather and warmer in the cold. Recommended for early and late season to minimise the effects of condensation. New for 20

Available to fit

Frontier AIR	Classic AIR	Ace AIR	Fiesta AIR	Rally AIR	Pop AIR	Ace	Rally Pro	Rally



Pro Windbreak specification

- 'Feel the Difference' double coated Weathershield™ Pro polyester
- Adjustable steel support poles, no need for guy lines
- Comes with strong carry bag and pegs
- Crystal Clear horizontal panel

Pro Windbreak

The Pro Windbreak gives you vital protection from the wind. Made in the same material as our Pro awnings it is quick to set up and is supported with adjustable support bars. The windbreak provides a level of privacy but the Crystal Clear transparent panels mean that you're not cut off completely.



Model	Code	Height	Length	Pack Size cm	Weight
Pro Windbreak - 3 Panel	CT720253	142 cm	460 cm	100 x 13 x 13	10.5 kg
Pro Windbreak - 5 Panel	CT720255	142cm	765 cm	100 x 15 x 15	16 kg

Suitable for all







Customise your awning



Mesh Panel Set

Ideal for warm weather to keep insects out and provide shade but still allow air to flow through to keep you cool. Each panel simply zips into the front of your awning. The zip-in panels fit behind the front panels and can remain in place. Available as complete sets (up to three panels).

Available to fit

Frontier AIR	Classic AIR	Ace AIR	Fiesta AIR	Rally AIR	Pop AIR	Ace	Rally Pro	Rally



Inner Tent

Add sleeping accommodation to your awning.

Available to fit

Frontier AIR	Classic AIR	Ace AIR	Fiesta AIR	Rally AIR	Pop AIR	Ace	Rally Pro	Rally

Rear Upright Poles

Most of our awnings come complete with sewn-in bumper pads that create a seal between the awning and caravan. The seal can be enhanced by using one of our Rear Upright Pole Sets. Steel or aluminium sets available.



Wheel Arch Covers

Available in single and double sizes. Includes storage pockets. Simple to fit using the Limpet™ Fix System.

Suitable for all











Sabre LINK

SYSTEM


SabreLink[™] - the effective lighting solution for your awning

An exciting accessory for your awning, the SabreLink™ lighting system ensures you're never in the dark. The system allows you to link up to three lights together - that's 450 LED's. Each of our AirFrame awnings is SabreLink™ ready and can accept lights on the front AirPoles and also the centre poles. An Ace AIR Pro 400, for example, could have three lights along the front and another three in the centre. Each system is controlled using a remote control that allows you to switch the lights on and off and also dim and brighten them. In our poled awnings the lights can be hung from the horizontal poles using the 'S' hooks provided.

SabreLink™ Specifications

- Available as Starter and Add-On kits
- Up to three lights can link together
- Operated using a remote control
- Brightness can be adjusted
- Velcro tabs on all Kampa AIR awnings from 2016 for easy fitting
- Can be hung in other awnings using the hooks supplied
- 150 super bright LED bulbs never need replacing
- 5 metre cable (Starter kit)
- 1.2 metre long
- Complete with mains adaptor in Starter Kit (Euro version available)
- S-hooks included for other awnings and tents
- Optional 12V adapter available (LG1039)

Model	Code	Suitab for a
SabreLink 150 Starter Kit	LG1031	
SabreLink 150 Add-On Kit	LG1032	
SabreLink 12V Adapter	LG1039	









Carpets designed to fit your awning





- Breathable fabric ensures that underlying grass is not killed
- Close-weave allows air to circulate whilst stopping insects, worms and worm casts from coming through
- Exceptionally hardwearing, rot proof and UV stabilised
- Easy to clean just hose down

Continental Cushioned Carpet

- Heavy duty but lightweight
- Attractive striped weave in contemporary colours to complement your awning
- Warm, cushioned non-slip finish
- Very easy to fold and complete with carry bag

Available to fit

Frontier AIR	Classic AIR	Ace AIR	Fiesta AIR	Rally AIR	Pop AIR	Ace	Rally Pro	Rally

Easy Tread Carpet

- Hard-wearing with attractive two-tone weave
- Warm, non-slip finish
- Hemmed for extra strength
- Complete with carry bag

Available to fit

Frontier AIR	Classic AIR	Ace AIR	Fiesta AIR	Rally AIR	Pop AIR	Ace	Rally Pro	Rally

Elegance Carpet

- Hard-wearing
- Attractive three-tone weave
- Can be trimmed using scissors
- Warm, non-slip finish
- Complete with carry bag

Available to fit

Frontier AIR	Classic AIR	Ace AIR	Fiesta AIR	Rally AIR	Pop AIR	Ace	Rally Pro	Rally

AccessoryTrack[™] **Hanging Rail**

Attaches to the AccessoryTrackTM on some of our awnings. Provides essential hanging space and can be used with our Jack Hanger to provide hooks (as shown).



to fit

Frontier AIR	Classic AIR	Ace AIR	Fiesta AIR	Rally AIR	Pop AIR	Ace	Rally Pro	Rally

to fit

AccessoryTrack™ **Organisers**

There's never enough storage space in an awning so these handy organisers are perfect for smaller items helping keep your awning tidier and your essential holiday items easier to find. The organisers simply slide onto the AccessoryTrack™ on selected models.

Available to fit

Frontier AIR	Classic AIR	Ace AIR	Fiesta AIR	Rally AIR	Pop AIR	Ace	Rally Pro	Rally

Frontier AIR	Classic AIR	Ace AIR	Fiesta AIR	Rally AIR	Pop AIR	Ace	Rally Pro	Rally

Hanging Rail (front to rear)

Provides vital hanging space for towels, jackets and clothing. Ideal for use with our optional Jack Hanger (shown). The rail simply clips to the connection in the Available awning and to the front pole.

Frontier AIR	Classic AIR	Ace AIR	Fiesta AIR	Rally AIR	Pop AIR	Ace	Rally Pro	Rally



Organiser Draught Skirt

caravan by utilising the two large storage compartments and two useful pockets.









Customise your awning



Gale 12V Electric Pump

12V electric pump designed specifically for use with Kampa AIR awnings. Simply plug into a 12V power source using the extra long cable, set the required PSI and let the pump take care of the rest.

	Model	Time to Inflate to 10 psi			
ample	Rally AIR Pro 260	3 min 48 sec			
mes'	Rally AIR Pro 390	4 min 17 sec			
11163	Ace Air Pro 400	5 min 22 sec			
	Frontier AIR Pro 400	6 min 38 sec			
uitable for					
					

Monsoon Poles

Designed to fit our poled awnings, the Monsoon Pole adds extra tensioning for the roof panels; particularly useful in wet weather. Supplied as a complete aluminium set for the Ace.

Available to fit

Frontier AIR	Classic AIR	Ace AIR	Fiesta AIR	Rally AIR	Pop AIR	Ace	Rally Pro	Rally





Storm Tie Down Kit

All our awnings come ready fitted with attachments to accept our Storm Tie Down Kit. If you're expecting particularly windy weather these will assist the guy lines already fitted to the awning. Supplied in pairs complete with large pegs.

Standard equipment on All-Season and Revo Zip.

Suitable for all



* Inflation times quoted are approximate





Limpet™ Fix System

An ingenious way of attaching the rear wall of your awning to your caravan, most Kampa AIR awnings come Limpet™ Fix Ready. Simply attach the Limpet through the precut holes in the rear of the awning and fasten to a smooth caravan surface. There are four holes each side of the awning. Limpets come in a pack of eight. Extra holes, to suit your caravan, can be made using the Kampa Limpet Hole Punch.



Suitable for all

udes Pon AIP Pro Not suitable for use on decals



Packing Pads

Fills the gap between the air poles and the caravan to create a tauter roof and help shed water. Supplied in packs of eight. Use as many as required.

Suitable for

Frontier AIR	Classic AIR	Ace AIR	Fiesta AIR	Rally AIR	Pop AIR	Ace	Rally Pro	Rally



Comfort

6 position

backrest.

Load capacity:

Weight: 5.2kg.

the Firenze range

A range of extremely comfortable relaxers with a clean, classic look in padded hard-wearing 600D polyester.



Luxury Plus Extra wide seat and backrest. 7 position backrest. Aluminium frame. Load capacity: 150kg. Weight: 5.3kg.





Lounge

150kg.

Footrest

Padded for

Aluminium

frame. Weight: 1.15kg.

extra comfort.



Opulence Bungee cord suspension system. Load capacity: 150kg. Weight: 9kg. Reclines to fully aid back position.





the Adriatic range

Opulence Bungee cord

suspension

Weight: 9kg. Reclines to

back position.

system. Load capacity:

150kg.

fully laid

A range of comfortable relaxers with dura-mesh fabric that makes them waterproof, easy to dry and practical. All models available in refreshing Go-Green and Tealicious colours.




















Kampa





the Modena range

Comfort

6 position

backrest.

150kg.

A range of comfortable relaxers with padded soft-touch dura-mesh fabric that makes them waterproof, easy to dry and practical.













Kampa^a KITCHEN TENT






		Height	Dimensions/ Pack Size cm	_
Kitchen Tent	CT9020	210 cm	210 x 140 103 x 25 x 25	13.5 kg



Key Features

- PVC coated polyester
- Large roll-to-side front door
- Large rear mesh panel with cover
- Galvanised steel frame





 $\ensuremath{\mathbb{C}}$ 2017 Kampa UK Limited, Witham, CM8 3EU, UK

Kampa is a registered trademark

With thanks to:

Homestead Caravan Centre for the use of their caravans and to Homestead Lake Park for the use of their site. www.homesteadcaravans.co.uk.

Automotive Leisure for providing the Eriba caravans. www.automotiveleisure.co.uk

South Lytchett Manor Caravan and Camping Park for the use of their site. www.southlytchettmanor.co.uk

Any photographs/diagrams are for illustration purposes only. Any sizes and specifications quoted are approximate and are given as an indication only. Kampa UK Limited reserves the right to alter specifications as considered necessary and without notice. The Frontier, Rally, Rally Plus, Rally Grande, Fiesta, Pop and Ace are registered designs exclusive to Kampa UK Limited.

