SUBARU BRZ









EXCITEMENT. ENGINEERED.

The SUBARU Boxer engine is a driver's delight. The power delivery is linear, so acceleration is predictably responsive. Right throughout the rev range, it delivers exactly what you expect.

Coupled with impressive braking, handling and steering, the SUBARU BRZ gives you true sports car excitement - with absolute precision and control.



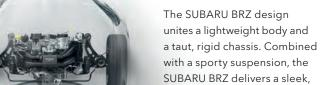
Low Centre of Gravity.

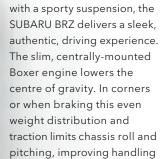
Every element of the SUBARU BRZ, from the horizontally-opposed 200 PS Boxer engine, to the roofline, to the seating position, helps give the SUBARU BRZ one of the lowest centres of gravity of any mainstream vehicle. The result: effortless, exhilarating yet predictable handling and exceptional road holding.



MASTER ANY ROAD.

The SUBARU BRZ turns driving from an everyday necessity to a daily joy. Through every corner entry, apex and exit the communicative steering and impressive balance encourage you to develop and hone your driving technique. If driving wasn't a passion before an encounter with the SUBARU BRZ, it will be after.





and ride comfort.

Balance Matters.





REDISCOVER THE JOY OF DRIVING.

The SUBARU BRZ's striking exterior gives it a strong on-road presence. Subtle design cues complement the lines whilst improving aerodynamic performance. The result: a SUBARU BRZ that looks low, wide and elegant whilst staying faithful to its original design DNA.





LED Headlamps

Powered by full LEDs, the SUBARU BRZ's iconic These 17" aluminium-alloy wheels come with headlamps provide improved visibility and give a 10-spoke design for a more sophisticated the car a commanding presence on the road.

17" Alloy Wheels


and sportier look, hinting at the SUBARU BRZ's handling performance.

ERGONOMIC DESIGN.

The SUBARU BRZ's ergonomic interior design and equipment puts everything at your fingertips. A leather-trimmed steering wheel sits perfectly in your palms, whilst the short-throw gearshift makes for fluid driving. The 4.2" LCD multi-information display, just above the steering wheel, features additional driver content, increasing the SUBARU BRZ's sophistication as a sports car.*1







Engine Data Display

View engine performance, including torque and power.*2



G-monitor Display

Displays peak hold, a steering angle, braking force and throttle angle.



Temperature Gauge Display

Displays engine coolant temperature, oil temperature and voltage gauges.



Stop Watch Display

Keep track of your driving performance and times.



Trip Computer Display

Monitor your average speed, trip time, and trip distance.



Access the audio system and make phone calls via the SUBARU STARLINK*1 Infotainment System. Control operations via the central 6.2" multifunction touchscreen and steering wheel controls, or simply use your voice.*3 Can't find your favourite music? Just connect your smartphone or other mobile music device via the USB or standard AUX jack.



Voice Recognition*3

Various functions can be controlled remotely using voice recognition, allowing you to keep your eyes and attention on the road. Just tap the steering wheel controls and speak naturally, issuing verbal commands to make a phone call or play a song.

- *1 Driver is responsible for safe driving. Please refrain from operating the touchscreen whilst driving.
- *2 Torque and power curves are not actual measurements and are based on pre-set values.
- *3 Voice Recognition is compatible with select languages only.



FEEL THE PASSION.

Any performance enthusiast will feel how the SUBARU BRZ interior achieves driver connection and control. Leather and Alcantara® sports front seats give you excellent support during high-performance driving, whilst folding rear seats let you further increase baggage capacity when needed.



Folding Rear Seats

You wouldn't expect a pure sports car to be so practical, but with the rear seats folded, there's plenty of space - even enough room for two golf bags.



Leather & Alcantara® Trim

Premium leather trim and Alcantara® sports front seats help you keep your position whilst cornering. Embroidered with the SUBARU BRZ logo, they also offer a lowered seating position to bring the vehicle's centre of gravity down even more.

SUBARU CORE TECHNOLOGY.

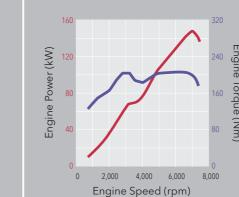
From conception, the SUBARU BRZ was engineered to delight sports car purists. Uniquely low and compact, the reliable SUBARU Boxer engine was chosen as the foundation upon which this sports car would be built – one with responsive steering, light weight, and spirited driving character.

| Torsen® Limited Slip Differential

Exhilarating precision in every corner—that's what sets a SUBARU BRZ apart. An advanced Torsen® limited-slip differential helps you stay on your line during a high-speed turn whilst enhancing comfort and control on rough roads.

POWER OUTPUT

This 200 PS engine loves to be revved. With a high redline, a flat torque curve and 100 PS per litre, you can be sure there's plenty of power no matter what rpm you're at. You'll have less impact on the environment, and more excitement at the wheel.



MAX OUTPUT:

200 PS @ 7,000 rpm

MAX TORQUE:

205 Nm @ 6,400 - 6,600 rpm

FUEL CONSUMPTION (Combined):

Manual: 36.2 MPG*¹
Automatic: 39.8 MPG*¹

CO₂ EMISSIONS:

Manual: 180 g/km*¹
Automatic: 164 g/km*¹



Sports Car Drivetrain

Laid out symmetrically, the SUBARU Boxer engine puts the crankshaft perfectly in line with the driveshaft to provide tremendous stability and dynamic agility. By using a rear-wheel drive configuration, SUBARU engineers could place the engine farther back to offer you precise control during cornering. This agile platform is combined with a quick-ratio steering system – tuned to react with astounding precision and immediacy to every input.

Using Air to our Advantage

The wide aluminium-alloy pedestal spoiler gives the SUBARU BRZ a stylish, aggressive presence on the road as well as enhanced aerodynamic performance. Its shape helps direct airflow for efficiency and also increases downforce for control and stability at speed.



SUBARU Boxer Engine

The SUBARU Boxer engine powers the SUBARU BRZ to new heights. We've placed this 2.0-litre engine lower, made it more compact and moved it closer to the driver. It's the first engine of its kind to feature direct and port fuel injection technology which enhances both responsiveness and fuel efficiency. It's a one-of-a-kind design – and offers a new level of driving satisfaction.

Performance Suspension

A fully independent suspension brings out every bit of agility and responsiveness the SUBARU BRZ has to offer. MacPherson-type front struts increase rigidity and a feeling of direct control by allowing the SUBARU Boxer engine to be placed even lower in the chassis. A double-rear wishbone design absorbs bumps without sacrificing control. All of this results in a SUBARU BRZ with improved ride comfort whilst maintaining driving stability.

*1 Fuel consumption and CO₂ emissions: According to EC715/2007-2015/45W.

ALWAYS IN CONTROL.

Superior performance demands superior safety. The SUBARU BRZ features extensive active and passive protection with systems like Vehicle Stability Control to help keep you on your intended path, ring-shaped reinforced framing and airbags offering your passengers the best possible protection.

| SRS* Airbags

Heightened control and visibility are central to the SUBARU BRZ. However, should an accident happen front, front-side and curtain SRS* airbags are fitted as standard to help protect you from an impact. The SUBARU BRZ also comes with a knee SRS* airbag as standard, which helps protect the driver's lower limbs.

Vehicle Stability Control

This advanced electronic system monitors an array of sensors – including braking, steering and yaw sensors – to help mitigate unexpected over or understeer, offering greater control and handling in your SUBARU BRZ.

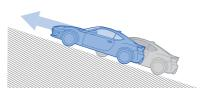


Lightweight Body

Simplicity in design and extensive use of high-tensile steel has helped reduce weight whilst making the chassis more rigid. An aluminium bonnet lightens the vehicle further, whilst bringing the centre of gravity even lower.

Ring-shaped Reinforcement Frame

The SUBARU BRZ offers both intense control and intense protection. Its frame strengthens the passenger cabin from the roof to the doors, pillars and floor. This design, bolstered by generous use of high-tensile steel, helps to dissipate impact energy away from the occupants in a collision.



Hill Start Assist (HSA)

The Hill Start Assist system keeps the brakes applied for one or two seconds after the brake pedal is released on a slope. This prevents vehicle rollback and makes it easier to move off on an incline.

TRACK Mode

TRACK mode gives more options for a wider range of control with four available modes ranging from normal to sporty driving. You can elect to turn off Vehicle Stability Control, allowing a pure, direct driving experience.

High Visibility

A car that's a thrill to drive should also inspire confidence. Clever interior design gives you exceptional visibility from all angles — ensuring you remain fully aware of your surroundings.

^{*} SRS: Supplemental Restraint System. Effective when used in conjunction with seatbelts.

SUBARU BRZ

DIMENSIONS

L x W x H: 4,240 x 1,775 x 1,320 mm

ENGINE

Horizontally-opposed, 4-cylinder, DOHC 16-valve petrol

CAPACITY

1,998 сс

MAX OUTPUT

200 PS @ 7,000 rpm

MAX TORQUE

205 Nm @ 6,400-6,600 rpm

TRANSMISSION

6-speed manual transmission, RWD



CRYSTAL WHITE PEARL



SUBARU BRZ

DIMENSIONS

L x W x H: 4,240 x 1,775 x 1,320 mm

ENGINE

Horizontally-opposed, 4-cylinder, DOHC 16-valve petrol

CAPACITY

1,998 cc

MAX OUTPUT

200 PS @ 7,000 rpm

MAX TORQUE

205 Nm @ 6,400-6,600 rpm

TRANSMISSION

6-speed automatic transmission, RWD



WR BLUE PEARL



FEATURES **EXTERIOR COLOURS** INTERIOR TRIM



1 Side Fin Blade

The Side Fin Blade has been updated to a sportier, more dynamic look. The new double fin design also helps straighten airflow.

2 Rear Combination Lamps

The stylish clear and red rear combination lamps, powered solely by LEDs, give the SUBARU BRZ's rear view a wide and sporty look.

3 LED Fog Lamps

These LED fog lamps have inner reflective surfaces that are adjusted for enhanced visibility and improved safety during night driving.

4 Twin Tail Exhaust

These enlarged exhaust pipes hint at the SUBARU BRZ's sporty performance.

5 Paddle Shifters

Standard on automatic transmission, make fast, crisp gear shifts effortlessly with your fingertips.

6 Keyless Entry with Push-button Start

Start your SUBARU BRZ without removing your key from your pocket or handbag.

An advanced climate control system lets both passenger and driver each set their own preferred temperature.

7 Dual-zone Automatic Air-conditioning 8 USB and Auxiliary Audio Input Jack

Plug in a USB-enabled device to play your music through the car's audio system or use the 3.5 mm audio jack with just about any portable music player.

CRYSTAL BLACK SILICA



CRYSTAL WHITE PEARL



DARK GREY METALLIC




ICE SILVER METALLIC



WR BLUE PEARL





LEATHER AND ALCANTARA® TRIM



1 Side Fin Blade

Enhances the characteristic of the side view with a chrome accent on the side fins.

2 SUBARU BRZ Carpet Mat Set/s

Custom-fit carpeted mats with embroidered SUBARU BRZ logo in a choice of three stylish colours.

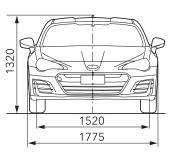
3 SUBARU BRZ Rear Under Diffuser

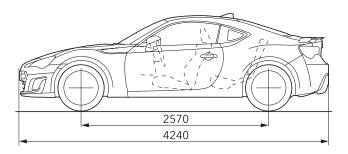
Sporty right up to the very back: the rear skirt for the SUBARU BRZ. It further emphasises the vehicle's already striking character and overall sporty appearance.

To find out more, visit www.subaru.co.uk/aftersales/accessories

DIMENSIONS

Dimensions are measured in accordance with standard measurement of Fuji Heavy Industries Ltd.





DISCOVER SUBARU

Like to arrange a test drive? After the latest on the SUBARU BRZ or other SUBARU models? Looking for your nearest SUBARU showroom?

Simply get in touch...





Confidence in Motion

Web Homepage

Visit the SUBARU UK website for the latest information about the SUBARU range.

SUBARU.co.uk



YouTube

Subscribe to our channel to see the latest SUBARU videos.

youtube.com/officialsubaruuk



Facebook and Twitter

Stay connected with the SUBARU UK community and be the first to hear the latest news directly from SUBARU.

facebook.com/officialSubaruUK

twitter.com/subaruuk

SPECIFICATIONS

		Rear-Wheel Drive			
Item		SUBARU BRZ SE LUX			
		6MT	6AT		
ENGINE					
Туре			ally-opposed, troke, petrol engine		
rype		DOHC 16-valve			
Bore/Stroke	mm		36/86		
Capacity	cc		1,998		
Compression ratio			12.5		
uel system		Direct and p	Direct and port fuel injection		
uel tank capacity	lit.	·	50		
PERFORMANCE					
fax. output (DIN)	PS@rpm	200	0 @ 7000		
Max. torque (DIN)	Nm@rpm	205 @	6400 - 6600		
Max. speed	mph	140 (in 6th gear)	130 (in 5th gear)		
Acceleration (0-62 mph)	sec.	7.6	8.2		
	Urban mpg	27.2	29.4		
Fuel consumption*1	Extra-urban mpg	44.8	49.6		
	Combined mpg	36.2	39.8		
CO2 emissions*1	g/km	180	164		
IMENSIONS & WEIGHT					
Overall length	mm		4,240		
Overall width (excl. door mirrors)	mm		1,775		
Overall height*2	mm		1,320		
Vheelbase	mm		2,570		
	Front mm	1,520			
rack	Rear mm	1,540			
Ground clearance (at kerb weight)	mm		120		
Boot volume*3	lit.		243		
eating capacity	persons		4		
erb weight	kg	1,242	1,265		
RANS-AXLE					
	1st	3.626	3.538		
	2nd	2.188	2.060		
	3rd	1.541	1.404		
Gear ratio	4th	1.213	1.000		
	5th	1.000	0.713		
	6th	0.767	0.582		
	Reverse	3.437	3.168		
inal drive axle ratio		4.100	4.100		
HASSIS					
teering		Rack and pinion, elec	Rack and pinion, electric power steering system		
	Front	MacPherson strut type			
uspension (4-wheel independent)	Rear	Double wishbone type			
inimum turning circle at tyre (radius) m 5.4		5.4			
Brakes	Front	16" Ventilated disc brakes			
	Rear	15" Ventilated disc brakes			
Tyre/wheel size		215/45	215/45R17, 17 × 7" J		

Vehicle kerb weight varies according to the types of optional equipment included.

Specification data and model lineup may vary according to market.

MPG figures are EU test figures for comparative purposes and may not reflect real driving results.

 $^{^{*1}}$ Fuel consumption and CO₂ emissions: according to EC715/2007-2015/45W. *2 Value is a measurement including the height of the radio antenna. The height to roof is 1,285mm.

^{*3} Measured by VDA.

STANDARD AND OPTIONAL FEATURES

Item	SUBARU BRZ SE LUX	
	6MT	6AT
EXTERIOR		
Automatic headlights	•	•
LED headlights, sidelights (daytime running lights) and indicators	•	•
Pop-up type headlight washers	•	•
LED front fog lights	•	•
LED rear combination lamps	•	•
Power-folding door mirrors	•	•
UV protection glass: front and rear side windows, rear quarter and rear window	•	•
Variable intermittent windscreen wipers	•	•
17" alloy wheels	•	•
Engine, transmission and floor under cover	•	•
Rear pedestal spoiler	•	•
Rear diffuser	•	•
Shark fin antenna	•	•
Twin tailpipe	•	•
SEATING & TRIM		
Leather wrapped steering wheel with red stitching	•	•
Leather wrapped gearshift knob and handbrake lever	•	•
Sports front seats (Leather and Alcantara®)	•	•
6-way manually adjustable driver's seat	•	•
Heated front seats	•	•
Stainless steel door sill covers	•	•
COMFORT & CONVENIENCE		
Power windows*1	•	•
Remote control central locking	•	
Keyless entry and push button start system	•	•
Illuminated vanity mirrors (driver and front passenger)	•	•
Centre tray	•	•
2 front cup holders (in the centre console)	•	•
Door pockets with bottle holders (on both doors)	•	•
Boot opener	•	•
Fuel lid lock release	•	•
Two 12-volt power outlets (centre console and glove box)	•	•
Boot under floor storage	•	•
Tyre repair kit	•	•
CLIMATE CONTROL		
Dual-zone automatic air-conditioning system with anti-dust filter	•	•
Heated door mirrors	•	•
Windscreen and front door window defrosters	•	•
Heated rear window with timer	•	•

Item	SUBARU BRZ SE LUX	
	6MT	6AT
AUDIO & NAVIGATION		
SUBARU STARLINK infotainment system: 1 CD with 6-speakers	•	•
6.2" multifunction colour touchscreen	•	•
Voice recognition system	•	•
USB port and auxiliary audio input jack (in the centre panel)	•	•
Bluetooth®	•	•
Satellite navigation	Opt	Opt
CONTROLS & INSTRUMENTS		
Digital speedometer	•	•
Tilt-adjustable/telescopic steering wheel	•	•
Steering wheel mounted controls	•	•
Paddle shift	-	•
Quick ratio power steering	•	•
4.2" LCD multi-information display*2	•	•
Driver-set rev indicator	•	•
Cruise control	•	•
Aluminium pedals	•	•
DRIVABILITY		
Vehicle stability control	•	•
TRACK mode function	•	•
Torsen® LSD (Limited Slip Differential)	•	•
SAFETY		
Front SRS*3 airbags	•	•
Front side SRS*3 airbags (for driver and front passenger)	•	•
Curtain SRS*3 airbags	•	•
Knee SRS*3 airbags	•	•
Side-door reinforcement beams	•	•
Steering column support beam	•	•
Whiplash reducing front seats	•	•
Seatbelt indicator	•	•
Front seatbelts with pretensioners and load limiters	•	•
Rear 3-point seatbelts for 2 seating positions	•	•
ABS (Anti-lock Braking System)	•	•
Brake assist system	•	•
ISOFIX adapted child seat anchors (with tether anchors)	•	•
Anti-theft security system with engine immobiliser	•	•

 $^{^{*\!\}text{1}}$ Driver and front passenger side windows have auto up/down function with pinch protection.

 $^{^{*2}}$ Shows G force meter, steering angle gauge, brake force gauge, lap timer and torque/power curves.

 $^{^{\}star_3}$ SRS: Supplemental Restraint System. Must be used in conjunction with seatbelts.



The service intervals for all SUBARU BRZ models are every 12 months /10,000 miles, whichever comes sooner. The SUBARU BRZ is covered by a 5 Year /100,000 miles (whichever is sooner) Limited Warranty. This comprises of a standard 3 Year/60,000 miles (whichever is sooner) Manufacturer's Warranty (bumper to bumper, excluding clutch driven plate) and an Extended Warranty that applies to the powertrain only, provided by the importer, to complete the 5 Year/100,000 miles (whichever is sooner) Limited Warranty. All vehicle bodywork is covered by a 12 Year Anti-Corrosion Warranty and paintwork is covered by a 3 Year/60,000 miles (whichever is sooner). Added reassurance is provided by a comprehensive 3 Year Recovery and Assistance Programme valid in the UK only. For general terms and conditions visit SUBARU.co.uk.

Technical data and equipment based on the latest information available at the time of printing. SUBARU (UK) Ltd reserves the right to make changes at any time, without notice, in colours, materials, design, prices, equipment and specifications and to discontinue models. Customers are advised to consult their SUBARU dealer on the precise details of warranties/guarantees and vehicles available for sale. Models specified are strictly subject to availability. Owing to the limitations of printing processes, the colours reproduced may not exactly match product colours. The contents of this brochure are the copyright of SUBARU (UK) Ltd and may not be copied or displayed for commercial purposes without the express permission of SUBARU (UK) Ltd. © SUBARU (UK) Ltd. E & O.E.

SUBARU (UK) Ltd.

For details of your nearest SUBARU dealer phone 03303 335117 or visit SUBARU.co.uk.

Calls (to 03 numbers) cost no more than calls to geographic numbers (01 or 02) and must be included in inclusive minutes and discount schemes in the same way. Calls from landlines are typically charged up to 9p per minute; calls from mobiles typically cost between 3p and 40p per minute. Calls from landlines and mobiles are included in free call packages.

