



Introducing the Xplore 2021 Range

Built on the very same production line as sister-brands Elddis, Compass and flagship Buccaneer, with the same state-of-the-art technology and detailed craftsmanship, Xplore offers a truly unbeatable package.

Whilst boasting competitive specification, Xplore remains super-lightweight and exceptionally easy-to-tow. Xplore is built with SoLiD Construction yet priced to compete with the used caravan market... the new Xplore range is, quite simply, unbeatable!

Choose from 4 exciting Xplore models...



- Overview
- Key Features
- Technology
- Interior Options
- **Layout Options**
- Community
- SoLiD Construction





≥ Xplore

Modern. Lightweight. Affordable.



Xplore is one of the most innovative lightweight value caravan ranges available today. Every model is compact, yet the Xplore's diminutive size belies the spacious and ingenious storage within. With style and specification challenging its 'budget' price tag, Xplore offers a fresh alternative to buying used!

Key Features

- Space-saving Whale heating runs on gas or electric with quiet night-time setting - internally ducted heating throughout
- Grade III thermal insulation for guaranteed all weather comfort
- ✓ Whale Duo Control combination controller
- ✓ Combination oven and grill
- Domestic style curved-door fridge freezer with large storage capacity up to 110L
- ✓ Black gloss enamelled 3 burner gas hob including highspeed multi-function burner (for wok or large frying pan), spark ignition, flame failure protection, auto gas shut-off and glass lid creating an additional work surface
- ✓ Black gloss enamelled sink with glass lid creating additional work surface and removable drainer
- ✓ Teleco Teleplus X2/39U directional aerial
- ✓ AL-KO galvanised steel chassis with euro axle and AL-KO euro overrun device with two-way assisted handbrake
- GRP underskin to caravan floor providing a water resistant barrier
- Reinforced step on hitch cover making windows easier to clean
- ✓ LED awning light

- ✓ Fully protected mains electric system with up to seven 230V sockets
- ✓ Midi Heki 700x500 (excl. 304)
- ✓ Contemporary switches, sockets & surrounds
- ✓ Easy-Slide' Chariot-style sockets to exterior
- ✓ LED reading lights
- ✓ Balanced wheels for even wear and better fuel consumption
- ✓ Full height, high gloss, stone chip resistant front panel (lightweight composite) with single panoramic opening window
- ✓ Full height high gloss rear panel with road lights
- ✓ Extra large gas locker compartment for 2 gas bottles, with fitted gas regulator
- ✓ Side marker lights
- ✓ Rapid heat up 8L Whale water heater
- ✓ Fully lined shower cubicle (excl. 304)
- Domestic style bathroom door with high quality privacy lock
- ✓ Chrome-effect bathroom accessories, plus additional towel hooks
- ✓ Hypnos mattress upgrade (available on fixed bed Xplore 554)

NEW FEATURES


2021 Season

- New style Ashton craftsman-built cabinetry with Tweed co-ordinating trim. Includes traditional dove-tailed drawers, flat-front 'Quite-Close' overhead lockers and flush-fit kitchen units all with concealed positive locking
- Craftsman-built removable chest of drawers with dove-tailed joints, pull-out table extension, plus additional free standing table with dedicating storage (excl. 304)
- Contemporary Palomar upholstery with ActiveCare protected hi-performance, lightweight construction, with co-ordinating scatter cushions and bolsters as standard
- Removable carpet runner RevolutionTweed in Mercury
- New graphics
- / Modern White Chromix splashback
- Durable Taupe Grey worktops throughout, including bathroom unit tops
- Retractable bed to 554, creating a comfortable daybed & 400mm additional floorspace during the day. Improved access when in night-time position
- Improved storage under nearside front bunk, with split access (422 only)















06 www.elddis.co.uk

Simple. Effective. Efficient.

Simple, yet highly-effective Whale heating and hot water systems ensure the Xplore is suitable for year-round use, with certified Grade III Thermal Insulation.

The heating system is underslung, so there's no compromise on interior storage space either. Other practical technologies includes ActivCare protected, hi-performance upholstery for optimum comfort at all times.



All Xplore caravans are built with fully-bonded SoLiD Construction 10 / TEN YEAR WATER INGRESS & BODY INTEGRITY WARRANTY

All Xplore caravans come with 10 Year Water Ingress & Body Integrity Warranty



Technology Features

- AL-KO galvanised steel chassis with Euro axle and AL-KO Euro overrun device with two-way assisted handbrake
- Space-saving Whale heating runs on gas or electric with quiet night-time setting - internally ducted heating throughout including bathrooms
- ✓ Rapid heat-up 8L Whale water heater
- Highflow submersible pump with intelligent controller and inline filter - turns the pump off when the water runs out
- Revolutionary StrongLite high-strength aluminium one-pieces sides, now in Carrara White, Up to 40% stronger and 30% lighter
- ✓ Grade III thermal insulation for year-round use
- All vehicles are individually CRIS registered with a concealed security data chip
- Balanced wheels for even wear and better fuel consumption
- ✓ LED lighting system for improved ambience and reduced power consumption







INTERIOR OPTIONS



Pretty. Practical. Protected.

Change the look and feel of your Xplore with a choice of interior soft furnishings.

The Palomar upholstery is standard with the Xplore model and is supplied with co-ordinating scatter cushions and bolster cushions as standard.

Alternatively you can opt for fabric schemes from our Elddis Avante and Compass Casita ranges in your Xplore. Whichever fabric you choose, you can also opt for wraparound seating in the front lounge. This option allows you to keep the chest of drawers, so you can switch up the layout as you like! (excl. L-shape 304)



ActivCare® Technology

All fabric ranges benefit from ActivCare. Premium quality stain free technology.











Please refer to the full price list for details of all options.

Appealing. Exciting. Affordable.

Choose from 4 exceptional Xplore models, all available from your nearest approved Xplore Caravan Retailer.



Detailed **360 Tours** of every model online now **www.elddis.co.uk**



Find your perfect caravan and **Get The Best Deal** at **www.elddis.co.uk**

304



Diminutive in size, the Xplore 304 still boasts plentiful specification and storage thanks to its innovative underslung heating.

Equally as popular as a 2 or 4 berth, the neat little 304 is a consistent best-seller!

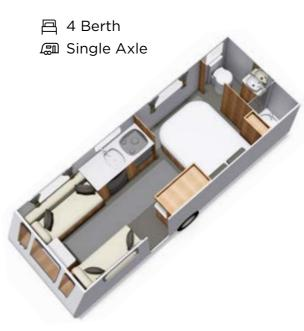
422



A deceptively spacious 2 berth model. Lightweight and easy to tow, yet tardis-like inside!

The roomy lounge converts into a large double bed, with a fully equipped side-bathroom and a beautifully lit kitchen and dresser spanning the rear of this nifty model.

554



Our most popular layout, in its lightest form - the Xplore 554.

The Xplore 554 benefits from a large and comfy retractable transverse island bed, with a well-equipped bathroom spanning the full width at the rear. The bright airy lounge has bags of appeal, it too providing a double bed at night.

586



Our family 6 berth with bunk beds, side dinette and large front lounge, kitchen diner, plus family-sized bathroom.

You'll be amazed that this 6 berth caravan weighs so very little!

10 www.elddis.co.uk 11

Explore the world. Feel the thrills. Share the joy.

For all the latest Xplore news, views, videos, reviews and holiday inspiration follow us on Social Media:



@ElddisCompassBuccaneerXplore




















12 www.elddis.co.uk 13





The most **advanced** technology used in touring **caravan** engineering.



Strong

SoLiD Construction means our caravans offer industry leading integrity and rigidity.



Light

Fully bonded construction enables lighter vehicles which improves fuel consumption.



Dry

Waterproof joints and 95% fewer exterior screws create an impenetrable water barrier.

The first and only fully-bonded construction system for

touring caravans. SoLiD Construction uses a chemical bonding process which is used in Formula 1, aircraft and marine construction.



Our Suppliers









































Every one of our leisure vehicles proudly carries the NCC approved badge of quality. Elddis, Compass, Xplore and Buccaneer are trademarks of Erwin Hymer Group UK Ltd. Company Registration No. 02433663 England & Wales.

This brochure does not constitute an offer by Erwin Hymer Group UK Ltd. Erwin Hymer Group UK Ltd reserves the right to, and does alter from time to time, technical specifications, prices and model ranges as materials, model improvements and conditions require, and can accept no responsibility for discrepancies between these and subsequent models shown. This brochure is for guidance purposes only. Please be sure to check our full current and technical specifications with your retailer of purchase from new). Full Terms and Conditions, including service intervals and exclusions can be found on the Elddis website www.elddis.co.uk or by telephoning Erwin Hymer Group UK Ltd Customer Care Team.





This isn't the end... it's the beginning of a brand new adventure!

Choose Xplore and you join a growing community of caravanning friends. Join in and share your news, views and tips on one (or all!) of our Social Media channels.

#FunStartsHere



@_Elddis_



@ElddisCompassBuccaneerXplore



@elddis_compass_buccaneerxplore



